

Measure Risk, Manage/Mitigate Risk -> Reduce Risk and Increase Confidence

Science, Engineering, **Fechnology**

Artificial Intelligence

Reduce Risk \Rightarrow

Gain Confidence

Save Live

Powered by:

Al Screening & Surveillance Tool



Covid 19 & Artificial Intelligence

Email: covid19@ailluminate.com | Email: covid19@ailluminateX.org | Phone: (510) 684-4140

https://www.ailluminate.com

Masoud Nikravesh, Ph.D. Founder | AilluminateX

- >30 Years of domain expertise & technical know-how in the field of Al & Deep Learning/Machine Learning (>20 Years with University of California & LBNL, 1994-2015)
 - High level executive entrepreneur & technologist with extensive science, engineering and leadership experience with a strong understanding of practical applications of Artificial Intelligence.
 - Advanced Artificial Intelligence-Innovation Entrepreneurship Centers
- Honorary Doctoral Degree- Azerbaijan State University of Economics.
 - Other recipients are President of Azerbaijan- Honorable President Aliyev, Philip Nobel & many Economist Nobel Laureates. http://unec.edu.az/en/university/honorary-doctors/.
 - Entrepreneurship & Economic Development: A Knowledge Artificial Intelligence Driven Economy
- CITRIS Director for Computational Big Data, Science and Engineering (CSE/CDSE)
 - Dr. Nikravesh developed the Ph.D. Program at UC Berkeley and Lawrence Berkeley National Lab (LBNL) with extensions at UC Davis, UC Santa Cruz, and UC Merced. (over 22 Departments, over 300 Faculty and researchers, 4 UC Campuses, 100s of projects, and communication with C-Level Executives in Valley and worldwide). (CSE Director 2007-2012)
 - https://citris-uc.org/ & https://www2.lbl.gov/CS/cse/index.html (Cal Exceptional PI Status)
 - Train the Next Generation of the Brightest Researchers in the World!
 - "Educating Leaders, Creating Knowledge, & Serving Society"
- BISC Executive Director (Director- Prof. Lotfi Zadeh Father of Fuzzy Logic)
 - BISC was a world-leading center (at the University of California-Berkeley) for basic and applied research in Fuzzy Logic- Al and Machine Learning with over 5,000 members worldwide and well over 33,000 fuzzy-logic-related patents. (I worked with Prof. Zadeh from Sept. 1990- Sept. 2017)

https://www.nytimes.com/2017/09/11/science/lotfi-zadeh-father-of-mathematical-fuzzy-logic-dies-at-96.html

Stay Safe & Save Lives



WIDESPREAD

Many non-essential indoor business operations are closed



Some non-essential indoor business operations are closed



Reduce size of gathering (<25% of capacity), social distancing (average of 6-8 feet), wear mask, & reduce touches.



MODERATE

Some indoor business operations are open with modifications



Most indoor business operations are open with modifications



We can save thousands of Lives if we will follow Science & Experts Recommendation!

%Confidence Increase → Decrease Cases – Decrease Death

Projection for Feb 1, 2021* #Death – Mandate Easing = 513,657 #Death - Projection = 399,162 #Death – Universal Mask = 337,669 (#Death = 241,798 (as of Nov, 11, 2020))	Follow Insightful Recommendation (Min lives Saved)	Insightful Recommendations & Al Technology - Risk Analytics CR Score® (Max lives Saved)
Lives could have been Saved (Oct 11, 2020)	174,119	223,591
<u>Lives to be Saved (Oct 11-Feb 1, 2020)</u> (<u>Projection)</u>	195,765	<u>251,388</u>
Total lives could have been saved and to be saved!	369,884	474,979

^{*}Data Source: https://covid19.healthdata.org/united-states-of-america?view=daily-deaths&tab=trend Oct 11, 2020 Projection

Email: AilluminateX@ailluminate.com | Phone: (510) 684-4140

(Projection – Feb, 2021)

Table of Content

- Cases and Deaths In California: Trends
- Risk and Probabilities of getting infected:
 - 4 Case Studies as Example We have done the Study for all Counties for California & US (Summary at the end of Presentation)
 - How to spend Thanksgiving with family & friends while reducing spread of the Covide19?
 - How to Open Schools & Restaurants Safely & Save Lives?
 - California Guidelines
 - Risk Factor of Each activities
 - How to reduce Risk → Touchless Devices

Our Solutions

- Covid19 is not Flu
- Covid19 Screening and Triage!
- Covid19 Alert System
- Appendix: California Guidelines
- County-by-County/Activity-by-Activity Risk Factor for All Counties California



Comprehensive - Covid 19 Report Every County- Every Activity

Like commercial meteorology, commercial bio-forecasting and Alert System by AilluminateX can satisfy unmet demand for disease outbreaks and forecasts and warnings with informed and insightful decisions tailored to consumer and corporate interests.

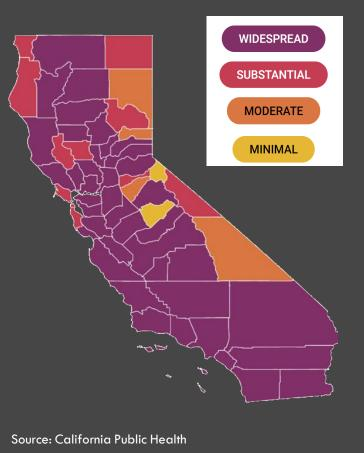
Outbreaks Warning/Alert and Informed insightful decisions have the potential to save lives and improve Quality of daily life.



Comprehensive - Covid 19 Report Every County- Every Activity

- What's the likely that you may get infected if you go to a Bar in San Francisco, or Los Angeles?
- What if you go to Thanksgiving dinner, Christmas or New Year Eve party with 25, 50, 100 guests, in Berkeley or Stanford?
- What about if you go to a Potluck Party, or a wedding in Santa Clara?
- What if you plan to send your Kid to School? what's the Risk?
- What if you reduce the size of an Event to 50% or 25% of Capacity?
- What's the Risk of staying at Hotel for a few days?





How to Open Schools & Restaurants Safely & Save Lives?

How to spend Thanksgiving with family & friends while reducing spread of the Covide19?

Reduce size of gathering (<25% of capacity), social distancing (average of 6-8 feet), wear mask, & reduce touches.





Positivity Rate: 4.2%

"California Issues Travel Advisory urging 14-day Quarantine after passing 1 Million COVID-19 cases."

KTLA- Channel 5 NEWS

"With more than 1M cases and a 4.2% coronavirus positivity rate,
California rolls back reopening plans"

USA TODAY



Positivity Rate: 4.2%

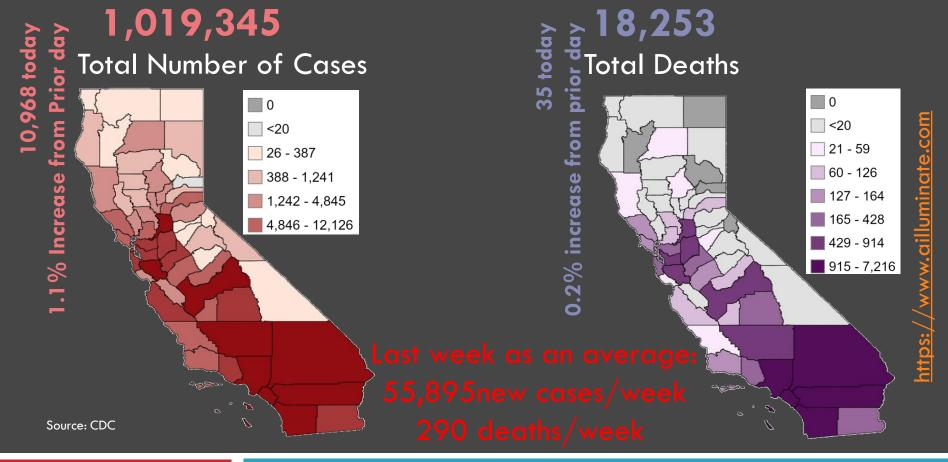
Positivity Rate: 5.2%





Powered by:

California - Risk Tiers (11-16-2020)







Measure Risk, Manage/Mitigate Risk 🗲 Reduce Risk & Increase Confidence



Risk Scores – Open America Risks & Probabilities of getting infected 4 Counties as Example

Powered by:

County-by-County Map for Every Activity



Covid 19 & Artificial Intelligence

Email: covid19@ailluminate.com | Email: covid19@ailluminateX.org | Phone: (510) 684-4140

https://www.ailluminate.com

Stay Safe & Save Lives

Reduce size of gathering (<25% of capacity), social distancing (average of 6-8 feet), wear mask, & reduce touches.







Most indoor business operations are open with modifications.

Source: California Public Health

California Counties – Week of 11/09/2020



Example 1- Calaversa County, CA

How to Spend Thanksgiving with family & friends while reducing spread of the Covide19?

Reduce size of gathering (<25% of capacity), social distancing (Average or greater than >6-8 feet), wear mask, & reduce touches.



Family and Friends - Gathering/Party

Calaversa County - California

Social Meeting and Gathering with Friends & Family - Social Outdoor- No Touch at all time - Two hours of Continious Exposed Talking

	No Effective Social Distancing: ~4 Feet	Social Distancing > 6-8 Feet	Effective Social Distancing > 6-8 Feet
Two Hours-Meeting-No Mask		Mask	Two Hours-Meeting-Mask
Meet 5 Friends	1.36%	0.02%	0.00%
Social Meeting-10 Friends	4.56%	0.08%	0.01%
Social Party-50 Friends	7.67%	0.14%	0.02%
Big Party-100 Friends	12.89%	0.24%	0.02%

Calaversa County County - California

Friends & Family Gathering: Dinner & Potluck & Social Event that includes Touches - Indoor

	No Effective Social Distancing: ~4 Feet	Social Distancing > 6-8 Feet	Effective Social Distancing > 6-8 Feet
	No Mask	Mask	Mask & Reduce Touches by Factor of 10
Meet 5 Friends	1.48%	0.15%	0.03%
Social Meeting-10 Friends	4.95%	0.50%	0.07%
Social Party-50 Friends	8.31%	0.83%	0.09%
Big Party-100 Friends	13.96%	1.40%	0.09%

How to Open Schools? Stay Safe & Reduce the Spread of the Covid19 & Save Lives (Students, Teachers & Family, Friends, ...)?

Reduce Capacity of In-Person Schooling (<25% of capacity), social distancing (average or greater than 6-8 feet), wear mask, & reduce touches.



		100% of Capacity	Confidential Copyright© 2020					
	C	alaversa County - California						
Schools								
	No Effective Social Distancing: ~4 Feet	Effective Social Distancing > 6-8 Feet						
	No Mask	Mask	Mask & Reduce Touches by Factor of 10					
Very Small Schools	1.92%	0.83%	0.83%					
Small Schools	6.40%	2.78%	0.70%					
Medium Schools	10.69%	4.68%	0.83%					
Large Schools	17.66%	10.68%	1.13%					
		50% of Capacity						
	C	alaversa County - California						
		Schools						
	No Effective Social Distancing: ~4 Feet	Social Distancing > 6-8 Feet	Effective Social Distancing > 6-8 Feet					
	No Mask	Mask	Mask & Reduce Touches by Factor of 10					
Very Small Schools	0.90%	0.13%	0.21%					
Small Schools	3.00%	0.42%	0.18%					
Medium Schools	5.05%	0.71%	0.21%					
Large Schools	7.20%	1.61%	0.28%					
		25% of Capacity						
	C	alaversa County - California						
		Schools						
	No Effective Social Distancing: ~/ Feet	Social Distancing > 6-8 Feet	Effective Social Distancing > 6-8 Feet					

	No Effective Social Distancing: ~4 Feet	Social Distancing > 6-8 Feet	Effective Social Distancing > 6-8 Feet				
	No Mask		Mask & Reduce Touches by Factor of 10				
Very Small Schools	0.51%	0.02%	0.06%				
Small Schools	1.71%	0.07%	0.05%				
Medium Schools	2.87%	0.12%	0.06%				
Large Schools	3.93%	0.27%	0.08%				

How to open Restaurants Safely & save lives?

Reduce Capacity of In-Person In-door dinning (<25% of capacity), social distancing (average or greater than 6-8 feet), wear mask, & reduce touches.



100% of Capacity

Confidential Copyright© 2020

Calaversa County - California

Resturants

	No Effective Social Distancing: ~4 Feet	Social Distancing > 6-8 Feet	Effective Social Distancing > 6-8 Feet
	No Mask	Mask	Mask & Reduce Touches by Factor of 10
Very Small Resturant	2.32%	1.18%	0.09%
Small Resturant	4.18%	2.34%	0.15%
Medium Resturant	7.71%	3.93%	0.18%
Large Resturant	12.86%	6.61%	0.18%

50% of Capacity

Calaversa County - California

Resturants

	No Effective Social Distancing: ~4 Feet	Social Distancing > 6-8 Feet	Effective Social Distancing > 6-8 Feet
	No Mask	Mask	Mask & Reduce Touches by Factor of 10
Very Small Resturant	1.38%	0.70%	0.05%
Small Resturant	2.49%	1.39%	0.09%
Medium Resturant	4.60%	2.34%	0.11%
Large Resturant	7.71%	3.93%	0.11%

25% of Capacity

Calaversa County - California

Resturants

	No Effective Social Distancing: ~4 Feet	Social Distancing > 6-8 Feet	Effective Social Distancing > 6-8 Feet			
No Mask		Mask	Mask & Reduce Touches by Factor of 10			
Very Small Resturant	0.82%	0.42%	0.03%			
Small Resturant	1.48%	0.83%	0.05%			
Medium Resturant	2.74%	1.39%	0.06%			
Large Resturant	4.60%	2.34%	0.06%			

What's open and closed

Aquariums Open indoors with modifications

Bars, brewpubs and distilleries (with no meals provided) Open indoors with modifications. Max 50% capacity

Cardrooms Open indoors with modifications. Max 50% capacity

Carwashes Open with modifications

Child care Open with modifications

Concert venues Closed

Day camps Open with modifications

Dine-in restaurants Open indoors with modifications. Max 50% capacity

Family entertainment Open outdoors only with modifications for kart racing, mini-golf, batting cages. Open indoors with modifications for naturally distanced activities like bowling, climbing walls. Open indoors for activities with increased risk of proximity and mixing with modifications. Max 50% capacity. Arcade games, ice and roller skating, indoor playgrounds

Food banks, gas stations and convenience stores Open with modifications

Gyms Open indoors with modifications. Max 50% capacity. Saunas, spas, steam rooms and indoor pools open

Hair salons and barbershops Open indoors with modifications

Higher education Capacity for indoor lectures and student gatherings must be limited to 50%. Some courses conducted in certain indoor settings, like labs and studio arts, may be open at regular capacity. Conduct student activities virtually when possible

Hotels for tourism and individual travel Open with modifications. Fitness centers max 50% capacity. Indoor pools, spa facilities open

K-12 schools Can open for in-person instruction

- Libraries Open with modifications
 - Movie theaters Open indoors with modifications. Max 50% capacity
- Museums Open indoors with modifications
- Nail salons Open indoors with modifications
 - Nonessential business offices Open indoors with modifications. Encourage working remotely
 - Pet groomers and landscapers Open with modifications
- Places of worship and cultural ceremonies Open indoors with modifications. Max 50% capacity
- Professional sports without spectators Open without live audiences with modifications
- Racetracks without spectatorsOpen indoors with modifications. Max 50% capacity
- Retailers Open with modifications
- **Shopping malls** Open with modifications. Reduced capacity food courts
- State and local government Open with modifications
- Takeout restaurants Open with modifications
- Tattoo parlors Open indoors with modifications
- Theme parks Closed
- **Wineries** Open indoors with modifications. Max 50% capacity or 200 people indoors whichever is fewer
- **Zoos** Open indoors with modifications

Activities - General Risk & Ranking						Calaveras (Ma				ıs (Mask - Social D		ice Touches by Factor of 10)
Low Risk: 1	Low/Minimal Crowd	Moderate Crowd	Medium/Substantial Crowd	Highly Crowded	Low/Minimal Crowd	Moderate Crowd	Medium/Substantial Crowd	Highly Crowded	Low/Minimal Crowd	Moderate Crowd	Medium/Substantial Crowd	Highly Crowded
Opening the mail	0.31%	2.06%	3.46%	4.69%	0.04%	0.24%	0.40%	0.55%	0.00%	0.00%	0.01%	0.01%
Low Risk: 2							100					
Getting restaurant takeout	0.44%	2.91%	4.89%	6.63%	0.05%	0.34%	0.57%	0.77%	0.00%	0.00%	0.01%	0.01%
Pumping gasoline	0.44%	2.91%	4.89%	6.63%	0.05%	0.34%	0.57%	0.77%	0.00%	0.00%	0.01%	0.01%
Playing tennis	0.44%	2.91%	4.89%	6.63%	0.05%	0.34%	0.57%	0.77%	0.00%	0.00%	0.01%	0.01%
Going camping	0.44%	2.91%	4.89%	6.63%	0.05%	0.34%	0.57%	0.77%	0.00%	0.00%	0.01%	0.01%
Low-Moderate Risk: 3												
Grocery shopping	1.36%	2.17%	7.21%	14.58%	0.14%	1.83%	6.11%	10.28%	0.02%	0.32%	0.92%	1.09%
Going for a walk, run, or bike ride with others	0.54%	3.56%	5.99%	8.12%	0.06%	0.41%	0.70%	0.94%	0.00%	0.01%	0.01%	0.01%
Playing golf	0.54%	3.56%	5.99%	8.12%	0.06%	0.41%	0.70%	0.94%	0.00%	0.01%	0.01%	0.01%
Low-Moderate Risk: 4					4							
Staying at a hotel for two nights	0.62%	4.11%	6.92%	9.37%	0.10%	0.68%	1.14%	1.54%	0.00%	0.00%	0.00%	0.00%
Sitting in a doctor's waiting room	0.62%	4.11%	6.92%	9.37%	0.10%	0.68%	1.14%	1.54%	0.00%	0.00%	0.00%	0.00%
Going to a library or museum	0.62%	4.11%	6.92%	9.37%	0.10%	0.68%	1.14%	1.54%	0.00%	0.00%	0.00%	0.00%
Eating in a restaurant (outside)	0.62%	4.11%	6.92%	9.37%	0.10%	0.68%	1.14%	1.54%	0.00%	0.00%	0.00%	0.00%
Walking in a busy downtown	0.62%	4.11%	6.92%	9.37%	0.10%	0.68%	1.14%	1.54%	0.00%	0.00%	0.00%	0.00%
Spending an hour at a playground	0.62%	4.11%	6.92%	9.37%	0.10%	0.68%	1.14%	1.54%	0.00%	0.00%	0.00%	0.00%
Moderate Risk: 5												
Having dinner at someone else's house	1.45%	4.84%	8.13%	13.64%	0.14%	0.48%	0.81%	1.37%	0.03%	0.07%	0.09%	0.09%
Attending a backyard barbecue	1.40%	4.69%	7.88%	13.25%	0.03%	0.09%	0.15%	0.24%	0.00%	0.01%	0.02%	0.02%
Going to a beach	1.42%	4.76%	8.00%	13.45%	0.09%	0.29%	0.48%	0.81%	0.02%	0.04%	0.05%	0.05%
Shopping at a mall	1.42%	4.76%	8.00%	13.45%	0.09%	0.29%	0.48%	0.81%	0.02%	0.04%	0.05%	0.05%
Moderate Risk: 6												
Sending kids to school, camp, or day care	1.92%	6.40%	10.69%	17.66%	0.83%	2.78%	4.68%	10.68%	0.83%	0.70%	0.83%	1.13%
Working a week in an office building	1.53%	2.83%	5.44%	13.27%	0.25%	0.83%	1.40%	4.68%	0.25%	0.21%	0.25%	0.50%
Swimming in a public pool	1.73%	4.61%	8.07%	15.46%	0.54%	1.81%	3.04%	7.68%	0.54%	0.46%	0.54%	0.81%
Visiting an elderly relative or friend in their home	1.73%	4.61%	8.07%	15.46%	0.54%	1.81%	3.04%	7.68%	0.54%	0.46%	0.54%	0.81%
Moderate-High Risk: 7												
Going to a hair salon or barbershop	2.18%	5.45%	9.48%	15.72%	1.03%	2.64%	4.43%	8.91%	0.48%	0.44%	0.53%	0.68%
Eating in a restaurant (inside)	2.28%	4.10%	7.56%	12.61%	1.15%	2.29%	3.86%	6.48%	0.09%	0.15%	0.18%	0.18%
Attending a wedding or funeral	2.18%	5.45%	9.48%	15.72%	1.03%	2.64%	4.43%	8.91%	0.48%	0.44%	0.53%	0.68%
Traveling by plane	2.18%	5.45%	9.48%	15.72%	1.03%	2.64%	4.43%	8.91%	0.48%	0.44%	0.53%	0.68%
Playing basketball	2.18%	5.45%	9.48%	15.72%	1.03%	2.64%	4.43%	8.91%	0.48%	0.44%	0.53%	0.68%
Playing football	2.18%	5.45%	9.48%	15.72%	1.03%	2.64%	4.43%	8.91%	0.48%	0.44%	0.53%	0.68%
Hugging or shaking hands when greeting a friend	2.18%	5.45%	9.48%	15.72%	1.03%	2.64%	4.43%	8.91%	0.48%	0.44%	0.53%	0.68%
High Risk: 8				1							100	
Eating at a buffet	2.33%	5.83%	10.13%	16.80%	1.10%	2.82%	4.74%	9.53%	0.51%	0.48%	0.56%	0.73%
Working out at a gym	2.33%	5.83%	10.13%	16.80%	1.10%	2.82%	4.74%	9.53%	0.51%	0.48%	0.56%	0.73%
Going to an amusement park	2.33%	5.83%	10.13%	16.80%	1.10%	2.82%	4.74%	9.53%	0.51%	0.48%	0.56%	0.73%
Going to a movie theater	2.33%	5.83%	10.13%	16.80%	1.10%	2.82%	4.74%	9.53%	0.51%	0.48%	0.56%	0.73%
Very High Risk: 9												
Attending a large music concert	2.47%	6.18%	10.75%	17.82%	1.17%	2.99%	5.03%	10.10%	0.54%	0.50%	0.60%	0.77%
Going to a sports stadium	2.47%	6.18%	10.75%	17.82%	1.17%	2.99%	5.03%	10.10%	0.54%	0.50%	0.60%	0.77%
Attending a religious service with 500-plus worshipers	2.47%	6.18%	10.75%	17.82%	1.17%	2.99%	5.03%	10.10%	0.54%	0.50%	0.60%	0.77%
Going to a bar	2.47%	6.18%	10.75%	17.82%	1.17%	2.99%	5.03%	10.10%	0.54%	0.50%	0.60%	0.77%

Email: AilluminateX@ailluminate.com | Phone: (510) 684-4140



Risk Score	0.00%	25.00%	50.00%	100.00%
California Code	Minimal Risk	Moderate Risk	Substantial Risk	High Risk
Risk	Risk Minimal Moderate		Substantial	Widespread
Tier	Tier 4 3		2	1
			Alameda County - California	
Color Code	3 Weeks Ago	2 Weeks Ago	Last Week	Current
Risk	Moderate	Moderate	Moderate	Moderate
Tier	3	3	3	3

Some indoor business operations are open with modifications.

Source: California Public Health

California Counties – Week of 11/09/2020



Example 2- Alameda County, CA

Stay Safe & Save Lives

Reduce size of gathering (<25% of capacity), social distancing (average of 6-8 feet), wear mask, & reduce touches.



How to Spend Thanksgiving with family & friends while reducing spread of the Covide19?

Reduce size of gathering (<25% of capacity), social distancing (Average or greater than >6-8 feet), wear mask, a reduce touches.



Family and Friends - Gathering/Party

Alameda County - California

Social Meeting and Gathering with Friends & Family - Social Outdoor- No Touch at all time - Two hours of Continious Exposed Talking

	No Effective Social Distancing: ~4 Feet	Social Distancing > 6-8 Feet	Effective Social Distancing > 6-8 Feet
Two Hours-Meeting-No Mask		Mask	Two Hours-Meeting-Mask
Meet 5 Friends	2.71%	0.05%	0.01%
Social Meeting-10 Friends	9.08%	0.17%	0.03%
Social Party-50 Friends	15.26%	0.28%	0.03%
Big Party-100 Friends	24.75%	0.47%	0.03%

Alameda County County - California

Friends & Family Gathering: Dinner & Potluck & Social Event that includes Touches - Indoor

	No Effective Social Distancing: ~4 Feet	Social Distancing > 6-8 Feet	Effective Social Distancing > 6-8 Feet
	No Mask	Mask	Mask & Reduce Touches by Factor of 10
Meet 5 Friends	2.95%	0.29%	0.05%
Social Meeting-10 Friends	9.84%	0.99%	0.15%
Social Party-50 Friends	16.52%	1.66%	0.18%
Big Party-100 Friends	27.68%	2.79%	0.18%

How to Open Schools? Stay Safe & Reduce the Spread of the Covid19 & Save Lives (Students, Teachers & Family, Friends, ...)?

Reduce Capacity of In-Person Schooling (<25% of capacity), social distancing (average or greater than 6-8 feet), wear mask, & reduce touches.



100% of Capacity

Confidential Copyright© 2020

Alameda County - California

R	esturants	

	No Effective Social Distancing: ~4 Feet Social Distancing > 6-8 Feet		Effective Social Distancing > 6-8 Feet
	No Mask	Mask	Mask & Reduce Touches by Factor of 10
Very Small Resturant	4.61%	2.34%	0.18%
Small Resturant	8.29%	4.65%	0.31%
Medium Resturant	15.19%	7.83%	0.36%
Large Resturant	25.09%	13.16%	0.36%

50% of Capacity

Alameda County - California

Resturants

	No Effective Social Distancing: ~4 Feet	Social Distancing > 6-8 Feet	Effective Social Distancing > 6-8 Feet
	No Mask	Mask	Mask & Reduce Touches by Factor of 10
Very Small Resturant	2.75%	1.39%	0.11%
Small Resturant	4.95%	2.77%	0.18%
Medium Resturant	9.12%	4.65%	0.22%
Large Resturant	15.19%	7.83%	0.22%

25% of Capacity

Alameda County - California

Resturants

1100001.00110							
	No Effective Social Distancing: ~4 Feet	Social Distancing > 6-8 Feet	Effective Social Distancing > 6-8 Feet				
	No Mask	Mask	Mask & Reduce Touches by Factor of 10				
Very Small Resturant	1.63%	0.83%	0.06%				
Small Resturant	2.95%	1.65%	0.11%				
Medium Resturant	5.45%	2.77%	0.13%				
Large Resturant	9.12%	4.65%	0.13%				

How to open Restaurants Safely & save lives?

Reduce Capacity of In-Person In-door dinning (<25% of capacity), social distancing (average or greater than 6-8 feet), wear mask, & reduce touches.



100% of Capacity

Confidential Copyright© 2020

Alameda County - California

Schools

	No Effective Social Distancing: ~4 Feet	Social Distancing > 6-8 Feet	Effective Social Distancing > 6-8 Feet
	No Mask	Mask	Mask & Reduce Touches by Factor of 10
Very Small Schools	3.82%	1.66%	1.66%
Small Schools	12.64%	5.55%	1.40%
Medium Schools	20.98%	9.33%	1.66%
Large Schools	33.96%	21.26%	2.25%

50% of Capacity

Alameda County - California

Schools

	No Effective Social Distancing: ~4 Feet	Social Distancing > 6-8 Feet	Effective Social Distancing > 6-8 Feet
	No Mask	Mask	Mask & Reduce Touches by Factor of 10
Very Small Schools	1.79%	0.25%	0.42%
Small Schools	5.98%	0.84%	0.36%
Medium Schools	10.04%	1.41%	0.42%
Large Schools	14.27%	3.21%	0.57%

25% of Capacity

Alameda County - California

Schools

	No Effective Social Distancing: ~4 Feet	Social Distancing > 6-8 Feet	Effective Social Distancing > 6-8 Feet
	No Mask	Mask	Mask & Reduce Touches by Factor of 10
Very Small Schools	1.02%	0.04%	0.12%
Small Schools	3.40%	0.14%	0.10%
Medium Schools	5.72%	0.23%	0.12%
Large Schools	7.82%	0.53%	0.16%

What's open and closed

Aquariums Open indoors with modifications. Indoor activities max 50% capacity

Bars, brewpubs and distilleries (with no meals provided) Open outdoors only with modifications

Cardrooms Open indoors with modifications. Max 25% capacity

Carwashes Open with modifications

Child care Open with modifications

Concert venues Closed

Day camps Open with modifications

Dine-in restaurants Open indoors with modifications. Max 50% capacity or 200 people whichever is fewer

Family entertainment Open outdoors only with modifications for kart racing, mini-golf, batting cages. Open indoors with modifications for naturally distanced activities like bowling, climbing walls. Max 25% capacity

Food banks, gas stations and convenience stores Open with modifications

Gyms Open indoors with modifications. Max 25% capacity. Indoor pools open

Hair salons and barbershops Open indoors with modifications

Higher education Capacity for indoor lectures and student gatherings must be limited to 50% or 200 people, whichever is less. Some courses conducted in certain indoor settings, like labs and studio arts, may be open at regular capacity. Conduct student activities virtually when possible

Hotels for tourism and individual travel Open with modifications. Fitness centers max 25% capacity. Indoor pools open

K-12 schools Some schools have reopened inperson in the county with modifications

- Libraries Open with
 - Libraries Open with modifications
 - Movie theaters Open indoors with modifications.
 Max 50% capacity or 200 people whichever is fewer
 - Museums Open indoors with modifications. Indoor activities max 50% capacity
 - Nail salons Open indoors with modifications
 - Nonessential business offices Open indoors with modifications. Encourage working remotely
 - Pet groomers and landscapersOpen with modifications
 - Places of worship and cultural ceremonies Open indoors with modifications. Max 50% capacity or 200 people whichever is fewer
 - **Professional sports without spectators** Open without live audiences with modifications
 - Racetracks without spectatorsOpen indoors with modifications. Max 25% capacity
 - Retailers Open with modifications
 - Shopping malls Open indoors with modifications.
 Closed common areas. Reduced capacity food courts
 - State and local government Open with modifications
 - Takeout restaurants Open with modifications
 - Tattoo parlors Open indoors with modifications
 - Theme parks Closed
 - Wineries Open indoors with modifications. Max 25% capacity or 100 people indoors whichever is fewer
 - **Zoos** Open indoors with modifications. Indoor activities max 50% capacity

Activities - General Risk & Ranking		Alameda (No	Mask - No Distance)			Alameda (Ma	sk - Social Distance)		Alamed	a (Mask - Social Di	stance - Touchless (Reduc	e Touches by Factor of 10)
Low Risk: 1	Low/Minimal Crowd	Moderate Crowd	Medium/Substantial Crowd	Highly Crowded	Low/Minimal Crowd	Moderate Crowd	Medium/Substantial Crowd	Highly Crowded	Low/Minimal Crowd	Moderate Crowd	Medium/Substantial Crowd	Highly Crowded
Opening the mail	0.62%	4.09%	6.89%	9.33%	0.07%	0.48%	0.80%	1.09%	0.00%	0.01%	0.01%	0.01%
Low Risk: 2	5.52.55		3.007.0									
Getting restaurant takeout	0.87%	5.79%	9.74%	13.20%	0.10%	0.67%	1.13%	1.54%	0.00%	0.01%	0.01%	0.02%
Pumping gasoline	0.87%	5.79%	9.74%	13.20%	0.10%	0.67%	1.13%	1.54%	0.00%	0.01%	0.01%	0.02%
Playing tennis	0.87%	5.79%	9.74%	13.20%	0.10%	0.67%	1.13%	1.54%	0.00%	0.01%	0.01%	0.02%
Going camping	0.87%	5.79%	9.74%	13.20%	0.10%	0.67%	1.13%	1.54%	0.00%	0.01%	0.01%	0.02%
Low-Moderate Risk: 3	0.07 /6	3.13/0	3.14/0	13.20 /0	0.1076	0.07 /6	1.13/0	1.34 /0	0.0076	0.0176	0.01/0	0.02 /6
Grocery shopping	2.70%	4.31%	14.26%	28.23%	0.27%	3.64%	12.17%	20.46%	0.05%	0.65%	1.83%	2.16%
Going for a walk, run, or bike ride with others	1.07%	7.09%	11.93%	16.16%	0.12%	0.82%	1.39%	1.88%	0.00%	0.01%	0.02%	0.02%
Playing golf	1.07%	7.09%	11.93%	16.16%	0.12%	0.82%	1.39%	1.88%	0.00%	0.01%	0.02%	0.02%
Low-Moderate Risk: 4	1.07 /6	1.03/0	11.33 /0	10.10 /8	U.12/0	0.0276	1.33/0	1.00 /6	0.0076	0.0176	0.02 /0	0.02 /6
Staying at a hotel for two nights	1.23%	8,19%	13.77%	18.67%	0.14%	0.95%	1.60%	2.17%	0.00%	0.00%	0.00%	0.00%
Sitting in a doctor's waiting room	1.23%	8.19%	13.77%	18.67%	0.14%	0.95%	1.60%	2.17%	0.00%	0.00%	0.00%	0.00%
	1.23%	8.19%	13.77%	18.67%	0.14%	0.95%		2.17%	0.00%	0.00%		
Going to a library or museum	1.23%	8.19%	13.77%	18.67%	0.14%	0.95%	1.60% 1.60%	2.17%	0.00%	0.00%	0.00% 0.00%	0.00% 0.00%
Eating in a restaurant (outside)				18.67%				2.17%				
Walking in a busy downtown	1.23% 1.23%	8.19%	13.77%	18.67%	0.14% 0.14%	0.95% 0.95%	1.60%	2.17%	0.00% 0.00%	0.00%	0.00% 0.00%	0.00%
Spending an hour at a playground	1.23%	8.19%	13.77%	18.67%	0.14%	0.95%	1.60%	2.17%	0.00%	0.00%	0.00%	0.00%
Moderate Risk: 5	0.000/	0.000/	40.450/	07.000/	0.000/	0.000/	4.000/	0.700/	0.050/	0.450/	0.470/	0.470/
Having dinner at someone else's house	2.88%	9.62%	16.15%	27.06%	0.29%	0.96%	1.62%	2.73%	0.05%	0.15%	0.17%	0.17%
Attending a backyard barbecue	2.79%	9.33%	15.69%	26.38%	0.05%	0.17%	0.29%	0.49%	0.01%	0.03%	0.03%	0.03%
Going to a beach	2.84%	9.48%	15.92%	26.72%	0.17%	0.57%	0.96%	1.61%	0.03%	0.09%	0.10%	0.10%
Shopping at a mall	2.84%	9.48%	15.92%	26.72%	0.17%	0.57%	0.96%	1.61%	0.03%	0.09%	0.10%	0.10%
Moderate Risk: 6								21 221				
Sending kids to school, camp, or day care	3.82%	12.64%	20.98%	33.96%	1.66%	5.55%	9.33%	21.26%	1.66%	1.40%	1.66%	2.25%
Working a week in an office building	3.05%	5.62%	10.80%	25.99%	0.50%	1.66%	2.79%	9.33%	0.50%	0.42%	0.50%	0.99%
Swimming in a public pool	3.43%	9.13%	15.89%	29.98%	1.08%	3.60%	6.06%	15.29%	1.08%	0.91%	1.08%	1.62%
Visiting an elderly relative or friend in their home	3.43%	9.13%	15.89%	29.98%	1.08%	3.60%	6.06%	15.29%	1.08%	0.91%	1.08%	1.62%
Moderate-High Risk: 7												
Going to a hair salon or barbershop	4.33%	10.79%	18.63%	30.41%	2.05%	5.25%	8.83%	17.74%	0.95%	0.88%	1.05%	1.35%
Eating in a restaurant (inside)	4.52%	8.14%	14.90%	24.61%	2.30%	4.56%	7.68%	12.91%	0.18%	0.30%	0.36%	0.36%
Attending a wedding or funeral	4.33%	10.79%	18.63%	30.41%	2.05%	5.25%	8.83%	17.74%	0.95%	0.88%	1.05%	1.35%
Traveling by plane	4.33%	10.79%	18.63%	30.41%	2.05%	5.25%	8.83%	17.74%	0.95%	0.88%	1.05%	1.35%
Playing basketball	4.33%	10.79%	18.63%	30.41%	2.05%	5.25%	8.83%	17.74%	0.95%	0.88%	1.05%	1.35%
Playing football	4.33%	10.79%	18.63%	30.41%	2.05%	5.25%	8.83%	17.74%	0.95%	0.88%	1.05%	1.35%
Hugging or shaking hands when greeting a friend	4.33%	10.79%	18.63%	30.41%	2.05%	5.25%	8.83%	17.74%	0.95%	0.88%	1.05%	1.35%
High Risk: 8							3					
Eating at a buffet	4.63%	11.54%	19.92%	32.51%	2.20%	5.61%	9.44%	18.97%	1.02%	0.95%	1.12%	1.45%
Working out at a gym	4.63%	11.54%	19.92%	32.51%	2.20%	5.61%	9.44%	18.97%	1.02%	0.95%	1.12%	1.45%
Going to an amusement park	4.63%	11.54%	19.92%	32.51%	2.20%	5.61%	9.44%	18.97%	1.02%	0.95%	1.12%	1.45%
Going to a movie theater	4.63%	11.54%	19.92%	32.51%	2.20%	5.61%	9.44%	18.97%	1.02%	0.95%	1.12%	1.45%
Very High Risk: 9												
Attending a large music concert	4.91%	12.23%	21.13%	34.49%	2.33%	5.95%	10.01%	20.12%	1.08%	1.00%	1.19%	1.53%
Going to a sports stadium	4.91%	12.23%	21.13%	34.49%	2.33%	5.95%	10.01%	20.12%	1.08%	1.00%	1.19%	1.53%
Attending a religious service with 500-plus worshipers	4.91%	12.23%	21.13%	34.49%	2.33%	5.95% 5.95%	10.01%	20.12%	1.08%	1.00%	1.19%	1.53% 1.53%
	4.91%	12.23%	21.13%	34.49%			10.01%	20.12%	1.08%	1.00%	1.19%	

Email: AilluminateX@ailluminate.com | Phone: (510) 684-4140

Copyright all right reserved 2020 ©

Contra Costa County

SUBSTANTIAL



Some non-essential indoor business operations are closed.

Source: California Public Health

California Counties – Week of 11/09/2020



Example 3- Contra Costa County, CA

Stay Safe & Save Lives

Reduce size of gathering (<25% of capacity), social distancing (average of 6-8 feet), wear mask, & reduce touches.



How to Spend Thanksgiving with family & friends while reducing spread of the Covide19?

Reduce size of gathering (<25% of capacity), social distancing (Average or greater than >6-8 feet), wear mask, a reduce touches.

Source: California Public Health



Thanksgiving

Family and Friends – Gathering/Party

Contra Costa County - California

Social Meeting and Gathering with Friends & Family - Social Outdoor- No Touch at all time - Two hours of Continious Exposed Talking

The rest of the state of the st						
No Effective Social Distancing: ~4 Feet	Social Distancing > 6-8 Feet	Effective Social Distancing > 6-8 Feet				
Two Hours-Meeting-No Mask	Mask	Two Hours-Meeting-Mask				
3.38%	0.06%	0.01%				
11.29%	0.21%	0.03%				
18.98%	0.35%	0.04%				
31.90%	0.59%	0.04%				
-	No Effective Social Distancing: ~4 Feet Two Hours-Meeting-No Mask 3.38% 11.29% 18.98%	No Effective Social Distancing: ~4 Feet Two Hours-Meeting-No Mask 3.38% 0.06% 11.29% 0.21% 18.98% 0.35%				

Contra Costa County County - California

Friends & Family Gathering: Dinner & Potluck & Social Event that includes Touches - Indoor

	No Effective Social Distancing: ~4 Feet	ve Social Distancing: ~4 Feet Social Distancing > 6-8 Feet Effective Social Distancing > 6-8 Feet				
	No Mask	Mask	Mask & Reduce Touches by Factor of 10			
Meet 5 Friends	3.67%	0.37%	0.07%			
Social Meeting-10 Friends	12.23%	1.23%	0.18%			
Social Party-50 Friends	20.53%	2.06%	0.22%			
Big Party-100 Friends	34.36%	3.47%	0.22%			

How to Open Schools? Stay Safe & Reduce the Spread of the Covid19 & Save Lives (Students, Teachers & Family, Friends, ...)?

Reduce Capacity of In-Person Schooling (<25% of capacity), social distancing (average or greater than 6-8 feet), wear mask, & reduce touches.

Source: California Public Health



100% of Capacity

Confidential Copyright© 2020

Contra Costa County - California

Schools

	No Effective Social Distancing: ~4 Feet	Social Distancing > 6-8 Feet	Effective Social Distancing > 6-8 Feet
	No Mask	Mask	Mask & Reduce Touches by Factor of 10
Very Small Schools	4.75%	2.06%	2.06%
Small Schools	15.67%	6.90%	1.74%
Medium Schools	25.92%	11.60%	2.06%
Large Schools	41.56%	26.44%	2.80%

50% of Capacity

Contra Costa County - California

Schools

	No Effective Social Distancing: ~4 Feet	Social Distancing > 6-8 Feet	Effective Social Distancing > 6-8 Feet
	No Mask	Mask	Mask & Reduce Touches by Factor of 10
Very Small Schools	2.23%	0.31%	0.52%
Small Schools	7.43%	1.04%	0.44%
Medium Schools	12.48%	1.75%	0.52%
Large Schools	17.71%	3.99%	0.71%

25% of Capacity

Contra Costa County - California

Schools

	No Effective Social Distancing: ~4 Feet	Social Distancing > 6-8 Feet	Effective Social Distancing > 6-8 Feet
	No Mask	Mask	Mask & Reduce Touches by Factor of 10
Very Small Schools	1.26%	0.05%	0.15%
Small Schools	4.23%	0.17%	0.12%
Medium Schools	7.11%	0.29%	0.15%
Large Schools	9.73%	0.66%	0.20%

How to open Restaurants Safely & save lives?

Reduce Capacity of In-Person In-door dinning (<25% of capacity), social distancing (average or greater than 6-8 feet), wear mask, & reduce touches.

Source: California Public Health



100% of Capacity

Confidential Copyright© 2020

Contra Costa County - California

R	6	c	t	ш	ra	n	tc
ı	c	Э	u	иι	ıa	•	LJ

	No Effective Social Distancing: ~4 Feet	Social Distancing > 6-8 Feet	Effective Social Distancing > 6-8 Feet
	No Mask	Mask	Mask & Reduce Touches by Factor of 10
Very Small Resturant	5.73%	2.91%	0.23%
Small Resturant	10.30%	5.79%	0.38%
Medium Resturant	18.81%	9.73%	0.45%
Large Resturant	30.91%	16.37%	0.45%

50% of Capacity

Contra Costa County - California

Resturants

	No Effective Social Distancing: ~4 Feet	Social Distancing > 6-8 Feet	Effective Social Distancing > 6-8 Feet
	No Mask	Mask	Mask & Reduce Touches by Factor of 10
Very Small Resturant	3.41%	1.73%	0.13%
Small Resturant	6.15%	3.44%	0.23%
Medium Resturant	11.31%	5.79%	0.27%
Large Resturant	18.81%	9.73%	0.27%

25% of Capacity

Contra Costa County - California

Resturants

	No Effective Social Distancing: ~4 Feet	Social Distancing > 6-8 Feet	Effective Social Distancing > 6-8 Feet
	No Mask	Mask	Mask & Reduce Touches by Factor of 10
Very Small Resturant	2.03%	1.03%	0.08%
Small Resturant	3.67%	2.05%	0.13%
Medium Resturant	6.77%	3.44%	0.16%
Large Resturant	11.31%	5.79%	0.16%

What's open and closed

Aquariums Open indoors	with modifications.
Indoor activities max 25%	capacity

Bars, brewpubs and distilleries (with no meals provided) Closed

Cardrooms Open outdoors only with modifications

Carwashes Open with modifications

Child care Open with modifications

Concert venues Closed

Day camps Open with modifications

Dine-in restaurants Open indoors with modifications. Max 25% capacity or 100 people whichever is fewer

Family entertainment Open outdoors only with modifications for kart racing, mini-golf, batting cages

Food banks, gas stations and convenience stores Open with modifications

Gyms Open indoors with modifications. Max 10% capacity

Hair salons and barbershops Open indoors with modifications

Higher education Capacity for indoor lectures and student gatherings must be limited to 25% or 100 people, whichever is less. Some courses conducted in certain indoor settings, like labs and studio arts, may be open at regular capacity. Conduct student activities virtually when possible

Hotels for tourism and individual travel Open with modifications. Fitness centers max 10% capacity

K-12 schools Some schools have reopened inperson in the county with modifications

• **Libraries** Open with modifications. Max 50% capacity

- Movie theaters Open indoors with modifications.
 Max 25% capacity or 100 people whichever is fewer
- Museums Open indoors with modifications. Indoor activities max 25% capacity
- Nail salons Open indoors with modifications
- Nonessential business offices Work remotely
- **Pet groomers and landscapers**Open with modifications
- Places of worship and cultural ceremonies Open indoors with modifications. Max 25% capacity or 100 people whichever is fewer
- **Professional sports without spectators** Open without live audiences with modifications
- Racetracks without spectatorsOpen outdoors only with modifications
- **Retailers** Open with modifications. Max 50% capacity
- **Shopping malls** Open indoors with modifications. Max 50% capacity. Closed common areas. Reduced capacity food courts
- State and local government Open with modifications
- Takeout restaurants Open with modifications
- Tattoo parlors Open indoors with modifications
- Theme parks Closed
- Wineries Open outdoors only with modifications
- Zoos Open indoors with modifications. Indoor activities max 25% capacity

Activities - General Risk & Ranking			Contra Costa ((No Mask - No Distance)			Contra Costa ((Mask - Social Distance)		Contra Co	sta (Mask - Socia	al Distance - Touchless (Re	educe Touches by Factor of 10)
Low Risk: 1		Low/Minimal Crowd	Moderate Crowd	Medium/Substantial Crowd	Highly Crowded	Low/Minimal Crowd	Moderate Crowd	Medium/Substantial Crowd	Highly Crowded	Low/Minimal Crowd	Moderate Crowd	Medium/Substantial Crowd	Highly Crowded
Opening the mail		0.77%	5.09%	8.56%	11.61%	0.09%	0.59%	1.00%	1.35%	0.00%	0.01%	0.01%	0.02%
Low Risk: 2						7							
Getting restaurant takeout		1.08%	7.20%	12.11%	16.41%	0.13%	0.84%	1.41%	1.91%	0.00%	0.01%	0.02%	0.02%
Pumping gasoline		1.08%	7.20%	12.11%	16.41%	0.13%	0.84%	1.41%	1.91%	0.00%	0.01%	0.02%	0.02%
Playing tennis		1.08%	7.20%	12.11%	16.41%	0.13%	0.84%	1.41%	1.91%	0.00%	0.01%	0.02%	0.02%
Going camping		1.08%	7.20%	12.11%	16.41%	0.13%	0.84%	1.41%	1.91%	0.00%	0.01%	0.02%	0.02%
Low-Moderate Risk: 3													
Grocery shopping		3.36%	5.35%	17.67%	34.65%	0.34%	4.53%	15.13%	25.45%	0.06%	0.80%	2.28%	2.69%
Going for a walk, run, or bike ride with others		1.33%	8.82%	14.83%	20.10%	0.15%	1.03%	1.73%	2.34%	0.00%	0.01%	0.02%	0.03%
Playing golf		1.33%	8.82%	14.83%	20.10%	0.15%	1.03%	1.73%	2.34%	0.00%	0.01%	0.02%	0.03%
Low-Moderate Risk: 4													
Staying at a hotel for two nights		1.53%	10.18%	17.13%	23.21%	0.15%	0.97%	1.63%	2.20%	0.00%	0.00%	0.00%	0.00%
Sitting in a doctor's waiting room		1.53%	10.18%	17.13%	23.21%	0.15%	0.97%	1.63%	2.20%	0.00%	0.00%	0.00%	0.00%
Going to a library or museum		1.53%	10.18%	17.13%	23.21%	0.15%	0.97%	1.63%	2.20%	0.00%	0.00%	0.00%	0.00%
Eating in a restaurant (outside)		1.53%	10.18%	17.13%	23.21%	0.15%	0.97%	1.63%	2.20%	0.00%	0.00%	0.00%	0.00%
Walking in a busy downtown		1.53%	10.18%	17.13%	23.21%	0.15%	0.97%	1.63%	2.20%	0.00%	0.00%	0.00%	0.00%
Spending an hour at a playground		1.53%	10.18%	17.13%	23.21%	0.15%	0.97%	1.63%	2.20%	0.00%	0.00%	0.00%	0.00%
Moderate Risk: 5												A.C.	
Having dinner at someone else's house		3.58%	11.96%	20.07%	33.59%	0.36%	1.20%	2.02%	3.39%	0.06%	0.18%	0.21%	0.21%
Attending a backyard barbecue		3.47%	11.61%	19.51%	32.80%	0.06%	0.21%	0.36%	0.60%	0.01%	0.03%	0.04%	0.04%
Going to a beach		3.53%	11.78%	19.79%	33.20%	0.21%	0.71%	1.19%	2.00%	0.04%	0.11%	0.13%	0.13%
Shopping at a mall		3.53%	11.78%	19.79%	33.20%	0.21%	0.71%	1.19%	2.00%	0.04%	0.11%	0.13%	0.13%
Moderate Risk: 6													3
		4.75%	15.67%	25.92%	41.56%	2.06%	6.90%	11.60%	26.44%	2.06%	1.74%	2.06%	2.80%
Working a week in an office building		3.79%	6.98%	13.41%	32.08%	0.62%	2.06%	3.47%	11.60%	0.62%	0.52%	0.62%	1.23%
Swimming in a public pool		4.27%	11.33%	19.67%	36.82%	1.34%	4.48%	7.53%	19.02%	1.34%	1.13%	1.34%	2.01%
Visiting an elderly relative or friend in their home		4.27%	11.33%	19.67%	36.82%	1.34%	4.48%	7.53%	19.02%	1.34%	1.13%	1.34%	2.01%
Moderate-High Risk: 7													
Going to a hair salon or barbershop		5.38%	13.38%	23.04%	37.33%	2.55%	6.53%	10.98%	22.07%	1.19%	1.10%	1.30%	1.68%
Eating in a restaurant (inside)		5.62%	10.10%	18.45%	30.32%	2.86%	5.68%	9.55%	16.06%	0.22%	0.37%	0.44%	0.44%
Attending a wedding or funeral		5.38%	13.38%	23.04%	37.33%	2.55%	6.53%	10.98%	22.07%	1.19%	1.10%	1.30%	1.68%
Traveling by plane		5.38%	13.38%	23.04%	37.33%	2.55%	6.53%	10.98%	22.07%	1.19%	1.10%	1.30%	1.68%
Playing basketball		5.38%	13.38%	23.04%	37.33%	2.55%	6.53%	10.98%	22.07%	1.19%	1.10%	1.30%	1.68%
Playing football		5.38%	13.38%	23.04%	37.33%	2.55%	6.53%	10.98%	22.07%	1.19%	1.10%	1.30%	1.68%
Hugging or shaking hands when greeting a friend		5.38%	13.38%	23.04%	37.33%	2.55%	6.53%	10.98%	22.07%	1.19%	1.10%	1.30%	1.68%
High Risk: 8													
Eating at a buffet		5.76%	14.31%	24.63%	39.90%	2.73%	6.98%	11.74%	23.59%	1.27%	1.18%	1.39%	1.80%
Working out at a gym		5.76%	14.31%	24.63%	39.90%	2.73%	6.98%	11.74%	23.59%	1.27%	1.18%	1.39%	1.80%
Going to an amusement park		5.76%	14.31%	24.63%	39.90%	2.73%	6.98%	11.74%	23.59%	1.27%	1.18%	1.39%	1.80%
Going to a movie theater		5.76%	14.31%	24.63%	39.90%	2.73%	6.98%	11.74%	23.59%	1.27%	1.18%	1.39%	1.80%
Very High Risk: 9													
Attending a large music concert		6.11%	15.17%	26.12%	42.32%	2.90%	7.40%	12.45%	25.02%	1.35%	1.25%	1.48%	1.91%
Going to a sports stadium		6.11%	15.17%	26.12%	42.32%	2.90%	7.40%	12.45%	25.02%	1.35%	1.25%	1.48%	1.91%
Attending a religious service with 500-plus worshipers		6.11%	15.17%	26.12%	42.32%	2.90%	7.40%	12.45%	25.02%	1.35%	1.25%	1.48%	1.91%
Going to a bar	ĹΙ	6.11%	15.17%	26.12%	42.32%	2.90%	7.40%	12.45%	25.02%	1.35%	1.25%	1.48%	1.91%
Email. Aillumina		V@ . 11		DI.	/F1	0) 684 41	1.40						1.0000

Email: AilluminateX@ailluminate.com | Phone: (510) 684-4140

Copyright all right reserved 2020 ©

Risk Score	0.00%	25.00%	50.00%	100.00%
California Code	Minimal Risk	Moderate Risk	Substantial Risk	High Risk
Risk	Minimal	Moderate	Substantial	Widespread
Tier	4	3	2	1
			Monterey County - California	
Color Code	3 Weeks Ago	2 Weeks Ago	Last Week	Current
Risk	Widespread	Widespread	Widespread	Widespread
Tier	1	1	1	1

Many non-essential indoor business operations are closed.

Source: California Public Health

California Counties – Week of 11/09/2020



Stay Safe & Save Lives

Reduce size of gathering (<25% of capacity), social distancing (average of 6-8 feet), wear mask, & reduce touches.



How to Spend Thanksgiving with family & friends while reducing spread of the Covide19?

Reduce size of gathering (<25% of capacity), social distancing (Average or greater than >6-8 feet), wear mask, a reduce touches.

Source: California Public Health



Thanksgiving

Family and Friends – Gathering/Party

Monterey County - California

Social Meeting and Gathering with Friends & Fa	mily - Social Outdoor- No Touch at all time	- Two hours of Continious Exposed Talking
Jocial Miccinic and Jathering With Hichard & La	Tilly Social Outdoor 140 Touch at all tillic	I WO HOULS OF CONTINUOUS EXPOSED TURNING

	No Effective Social Distancing: ~4 Feet	Social Distancing > 6-8 Feet	Effective Social Distancing > 6-8 Feet
	Two Hours-Meeting-No Mask	Mask	Two Hours-Meeting-Mask
Meet 5 Friends	5.20%	0.10%	0.02%
Social Meeting-10 Friends	17.38%	0.32%	0.05%
Social Party-50 Friends	29.22%	0.54%	0.06%
Big Party-100 Friends	49.11%	0.90%	0.06%

Monterey County County - California

Friends & Family Gathering: Dinner & Potluck & Social Event that includes Touches - Indoor

	No Effective Social Distancing: ~4 Feet		Effective Social Distancing > 6-8 Feet
No Mask		Mask	Mask & Reduce Touches by Factor of 10
Meet 5 Friends	5.65%	0.57%	0.10%
Social Meeting-10 Friends	18.82%	1.89%	0.28%
Social Party-50 Friends	31.52%	3.18%	0.34%
Big Party-100 Friends	52.59%	5.34%	0.34%

How to Open Schools? Stay Safe & Reduce the Spread of the Covid19 & Save Lives (Students, Teachers & Family, Friends, ...)?

Reduce Capacity of In-Person Schooling (<25% of capacity), social distancing (average or greater than 6-8 feet), wear mask, & reduce touches.

Source: California Public Health



Schools

	No Effective Social Distancing: ~4 Feet	Social Distancing > 6-8 Feet	Effective Social Distancing > 6-8 Feet		
	No Mask	Mask	Mask & Reduce Touches by Factor of 10		
Very Small Schools	7.30%	3.18%	3.18%		
Small Schools	23.86%	10.62%	2.69%		
Medium Schools	38.98%	17.87%	3.18%		
Large Schools	60.35%	40.73%	4.31%		
		50% of Capacity			
	N	Ionterey County - California			
		Schools			
	No Effective Social Distancing: ~4 Feet	Social Distancing > 6-8 Feet	Effective Social Distancing > 6-8 Feet		
	No Mask	Mask	Mask & Reduce Touches by Factor of 10		
Very Small Schools	3.43%	0.48%	0.81%		
Small Schools	11.43%	1.60%	0.68%		
Medium Schools	19.17%	2.70%	0.81%		
Large Schools	27.08%	6.15%	1.09%		
		25% of Capacity			
	N	lonterey County - California			
		Schools			
	No Effective Social Distancing: ~4 Feet	Social Distancing > 6-8 Feet	Effective Social Distancing > 6-8 Feet		
	No Mask	Mask	Mask & Reduce Touches by Factor of 10		
Very Small Schools	1.95%	0.08%	0.22%		
Small Schools	6.51%	0.26%	0.19%		
Medium Schools	10.95%	0.44%	0.22%		
Large Schools	14.98%	1.01%	0,30%		

100% of Capacity **Monterey County - California** Schools

Confidential Copyright© 2020

How to open Restaurants Safely & save lives?

Reduce Capacity of In-Person In-door dinning (<25% of capacity), social distancing (average or greater than 6-8 feet), wear mask, & reduce touches.

Source: California Public Health



100% of Capacity

Confidential Copyright© 2020

Monterey County - California

Resturants

	No Effective Social Distancing: ~4 Feet	Social Distancing > 6-8 Feet	Effective Social Distancing > 6-8 Feet
	No Mask	Mask	Mask & Reduce Touches by Factor of 10
Very Small Resturant	8.80%	4.48%	0.35%
Small Resturant	15.75%	8.92%	0.59%
Medium Resturant	28.51%	14.99%	0.70%
Large Resturant	46.03%	25.22%	0.70%

50% of Capacity

Monterey County - California

Resturants

		TICO CALL CALLED	
	No Effective Social Distancing: ~4 Feet Social Distancing > 6-8 Feet		Effective Social Distancing > 6-8 Feet
	No Mask	Mask	Mask & Reduce Touches by Factor of 10
Very Small Resturant	5.25%	2.67%	0.21%
Small Resturant	9.45%	5.30%	0.35%
Medium Resturant	17.29%	8.92%	0.41%
Large Resturant	28.51%	14.99%	0.41%

25% of Capacity

Monterey County - California

Resturants

	No Effective Social Distancing: ~4 Feet	Social Distancing > 6-8 Feet	Effective Social Distancing > 6-8 Feet
	No Mask	Mask	Mask & Reduce Touches by Factor of 10
Very Small Resturant	3.13%	1.59%	0.12%
Small Resturant	5.64%	3.15%	0.21%
Medium Resturant	10.38%	5.30%	0.25%
Large Resturant	17.29%	8.92%	0.25%

What's open and closed

Aquariums Open outdoors only with modifications	Libraries Open with modifications. Max 25% capacity
Bars, brewpubs and distilleries (with no meals provided) Closed	Movie theaters Open outdoors only with modifications
Cardrooms Open outdoors only with modifications	
Carwashes Open with modifications	
Child care Open with modifications	Nail salons Open indoors with modifications
Concert venues Closed	Nonessential business offices Work remotely
Day camps Open with modifications	Pet groomers and landscapersOpen with modifications
Dine-in restaurants Open outdoors only with modifications	 Places of worship and cultural ceremonies Open outdoors only with modifications
Family entertainment Open outdoors only with modifications for kart racing, mini-golf, batting cages	 Professional sports without spectators Open without live audiences with modifications
Food banks, gas stations and convenience stores Open with modifications	Racetracks without spectators Open outdoors only with modifications
Gyms Open outdoors only with modifications	Retailers Open with modifications. Max 25% capacity
Hair salons and barbershops Open indoors with modifications	Shopping malls Open indoors with modifications. Max 25% capacity. Closed common areas, food
Higher education Closed for indoor lectures and	courts
student gatherings. Some courses conducted in certain indoor settings, like labs and studio arts, may be open	State and local government Open with modifications
Hotels for tourism and individual travel Open	Takeout restaurants Open with modification
with modifications	Tattoo parlors Open indoors with modifications
K-12 schools Closed for in-person instruction, but	Theme parks Closed
distance learning is allowed	Wineries Open outdoors with modifications
	Zoos Open outdoors only with modifications

Source: California Public Health

Activities - General Risk & Ranking		Imperial (No	Mask - No Distance)			Imperial (Mas	k - Social Distance)		Imperia	(Mask - Social Di	stance - Touchless (Reduce To	uches by Factor of 10)
Low Risk: 1	Low/Minimal Crowd	Moderate Crowd	Medium/Substantial Crowd	Highly Crowded	Low/Minimal Crowd	Moderate Crowd	Medium/Substantial Crowd	Highly Crowded	Low/Minimal Crowd	Moderate Crowd	Medium/Substantial Crowd	Highly Crowded
Opening the mail	1.91%	12.67%	21.31%	28.89%	0.22%	1.47%	2.48%	3.36%	0.00%	0.01%	0.03%	0.03%
ow Risk: 2												
Setting restaurant takeout	2.70%	17.92%	30.14%	40.85%	0.31%	2.08%	3.51%	4.75%	0.00%	0.02%	0.04%	0.05%
Pumping gasoline	2.70%	17.92%	30.14%	40.85%	0.31%	2.08%	3.51%	4.75%	0.00%	0.02%	0.04%	0.05%
Playing tennis	2.70%	17.92%	30.14%	40.85%	0.31%	2.08%	3.51%	4.75%	0.00%	0.02%	0.04%	0.05%
Going camping	2.70%	17.92%	30.14%	40.85%	0.31%	2.08%	3.51%	4.75%	0.00%	0.02%	0.04%	0.05%
ow-Moderate Risk: 3			••••									
rocery shopping	8.36%	13.23%	42.40%	73.30%	0.84%	11.26%	37.66%	63.33%	0.15%	2.00%	5.66%	6.70%
loing for a walk, run, or bike ride with others	3.30%	21.95%	36.91%	50.03%	0.38%	2.55%	4.29%	5.82%	0.00%	0.03%	0.04%	0.06%
laying golf	3.30%	21.95%	36.91%	50.03%	0.38%	2.55%	4.29%	5.82%	0.00%	0.03%	0.04%	0.06%
ow-Moderate Risk: 4	0.0070	21.00%	00.0170	30.007.0	0.007.0	2.007.0	112070	0.0270	0.0070	0.0070	0.0.170	0.0070
taying at a hotel for two nights	3.81%	25.34%	42.62%	57.77%	0.31%	2.08%	3.51%	4.75%	0.00%	0.00%	0.00%	0.00%
Sitting in a doctor's waiting room	3.81%	25.34%	42.62%	57.77%	0.31%	2.08%	3.51%	4.75%	0.00%	0.00%	0.00%	0.00%
Boing to a library or museum	3.81%	25.34%	42.62%	57.77%	0.31%	2.08%	3.51%	4.75%	0.00%	0.00%	0.00%	0.00%
ating in a restaurant (outside)	3.81%	25.34%	42.62%	57.77%	0.31%	2.08%	3.51%	4.75%	0.00%	0.00%	0.00%	0.00%
Valking in a busy downtown	3.81%	25.34%	42.62%	57.77%	0.31%	2.08%	3.51%	4.75%	0.00%	0.00%	0.00%	0.00%
Spending an hour at a playground	3.81%	25.34%	42.62%	57.77%	0.31%	2.08%	3.51%	4.75%	0.00%	0.00%	0.00%	0.00%
loderate Risk: 5	J.01/0	23.34 /0	42.02 /0	31.11/0	0.31/6	2.00 /0	3.31/0	4.7 3 /0	0.00 /6	0.0076	0.00 /0	0.00 /0
laving dinner at someone else's house	8.91%	29.61%	49.42%	81.85%	0.89%	2.98%	5.02%	8.44%	0.16%	0.45%	0.53%	0.53%
ttending a backyard barbecue	8.64%	29.61%	48.51%	81.46%	0.16%	0.53%	0.89%	1.50%	0.03%	0.45%	0.53%	0.53%
loing to a beach	8.77% 8.77%	29.24%	48.97% 48.97%	81.66% 81.66%	0.53% 0.53%	1.76% 1.76%	2.96% 2.96%	4.97% 4.97%	0.09% 0.09%	0.26% 0.26%	0.31% 0.31%	0.31% 0.31%
	0.11%	29.24%	40.97%	01.00%	0.55%	1./0%	2.90%	4.97%	0.09%	0.20%	0.31%	0.31%
Moderate Risk: 6	44 700/	07 500/	FO F70/	04.400/	E 400/	47.400/	00.070/	05 000/	F 400/	4.0.40/	F 400/	0.000/
	11.73%	37.56%	59.57%	84.10%	5.13%	17.16%	28.87%	65.80%	5.13%	4.34%	5.13%	6.96%
	9.42%	17.22%	32.77%	72.93%	1.54%	5.13%	8.63%	28.87%	1.54%	1.30%	1.54%	3.05%
	10.58%	27.39%	46.17%	78.51%	3.33%	11.15%	18.75%	47.33%	3.33%	2.82%	3.33%	5.01%
isiting an elderly relative or friend in their home	10.58%	27.39%	46.17%	78.51%	3.33%	11.15%	18.75%	47.33%	3.33%	2.82%	3.33%	5.01%
loderate-High Risk: 7											2.244	
Soing to a hair salon or barbershop	13.28%	32.25%	53.55%	78.65%	6.36%	16.25%	27.33%	54.92%	2.95%	2.74%	3.24%	4.19%
ating in a restaurant (inside)	13.85%	24.56%	43.56%	67.37%	7.11%	14.13%	23.76%	39.96%	0.55%	0.93%	1.10%	1.10%
Attending a wedding or funeral	13.28%	32.25%	53.55%	78.65%	6.36%	16.25%	27.33%	54.92%	2.95%	2.74%	3.24%	4.19%
raveling by plane	13.28%	32.25%	53.55%	78.65%	6.36%	16.25%	27.33%	54.92%	2.95%	2.74%	3.24%	4.19%
Playing basketball	13.28%	32.25%	53.55%	78.65%	6.36%	16.25%	27.33%	54.92%	2.95%	2.74%	3.24%	4.19%
Playing football	13.28%	32.25%	53.55%	78.65%	6.36%	16.25%	27.33%	54.92%	2.95%	2.74%	3.24%	4.19%
Hugging or shaking hands when greeting a friend	13.28%	32.25%	53.55%	78.65%	6.36%	16.25%	27.33%	54.92%	2.95%	2.74%	3.24%	4.19%
ligh Risk: 8												
ating at a buffet	14.20%	34.48%	57.25%	84.08%	6.79%	17.37%	29.21%	58.71%	3.16%	2.93%	3.46%	4.47%
Vorking out at a gym	14.20%	34.48%	57.25%	84.08%	6.79%	17.37%	29.21%	58.71%	3.16%	2.93%	3.46%	4.47%
oing to an amusement park	14.20%	34.48%	57.25%	84.08%	6.79%	17.37%	29.21%	58.71%	3.16%	2.93%	3.46%	4.47%
oing to a movie theater	14.20%	34.48%	57.25%	84.08%	6.79%	17.37%	29.21%	58.71%	3.16%	2.93%	3.46%	4.47%
ery High Risk: 9		14										
ttending a large music concert	15.06%	36.57%	60.72%	89.18%	7.21%	18.42%	30.99%	62.27%	3.35%	3.11%	3.67%	4.75%
Going to a sports stadium	15.06%	36.57%	60.72%	89.18%	7.21%	18.42%	30.99%	62.27%	3.35%	3.11%	3.67%	4.75%
ttending a religious service with 500-plus worshipers	15.06%	36.57%	60.72%	89.18%	7.21%	18.42%	30.99%	62.27%	3.35%	3.11%	3.67%	4.75%
Going to a bar	15.06%	36.57%	60,72%	89.18%	7.21%	18.42%	30,99%	62.27%	3.35%	3.11%	3.67%	4.75%

Email: AilluminateX@ailluminate.com | Phone: (510) 684-4140

Copyright all right reserved 2020 ©



Science, Engineering, Technology and Innovation



AiX Services & Devices

Smart Al-Based Devices and Analytics

Powered by:

Contact for more information!



Covid 19 & Artificial Intelligence

Email: covid19@ailluminate.com | Email: covid19@ailluminateX.org | Phone: (510) 684-4140

https://www.ailluminate.com



Measure Risk, Manage Risk, Reduce Risk, and Increase Confidence



Powered by:

AilluminateX - AiX Products



Science - Engineering — Technology Save Lives!

Email: covid19@ailluminate.com | Email: covid19@ailluminateX.org | Phone: (510) 684-4140 https://www.ailluminate.com/

AilluminateX — AiX Products



Ailluminate-X



Identification Government Station Residential Area Office Building Restaurant

Security check **School Enterprise** Supermarket Office Canteen



Visitor Registration

Gym



AiX

Smart Residential Area



Buildings



Airport



Shopping Mall



Railway Station



Identification



Al-Based AiX20-XX Products

Smart Control Access AiX20-80T Pro









Smart Control Access - Fever Screening



Control Access

Smart Control Access - ID





Fever Screening & Smart Control Access

Smart Control Access AiX20-80T Pro & 80G













Queuing Kiosk - AiX20-716



Cutting down queue time, providing perfect self service experience and enhance all-important customer experience

Customized Peripherals









Printer

Camera

tures



QR Code







16:9





Applications

AiX20-716 is ideal for bank queue management, doctor appointment, service center flow management, visitor check-in, etc.

Email: AilluminateX@ailluminate.com

Phone: (510) 684-4140

Copyright all right reserved 2020 ©

AiX Cloud - Face



Face Recognition Platform

AiX Face is a lightweight and easy-to-use facial recognition platform that can be used as a community or school attendance management system, office access control system, etc.



AiX Cloud - Face





Measure Risk, Manage/Mitigate Risk >> Reduce Risk and Increase Confidence

Science, Engineering, **Technology**



Powered by:





Covid 19 & Artificial Intelligence

Email: covid19@ailluminate.com | Email: covid19@ailluminateX.org | Phone: (510) 684-4140

https://www.ailluminate.com

Science, Engineering, Technology and Innovation

"CDC director warns second wave of coronavirus is likely to be even more devastating."

Washington Post

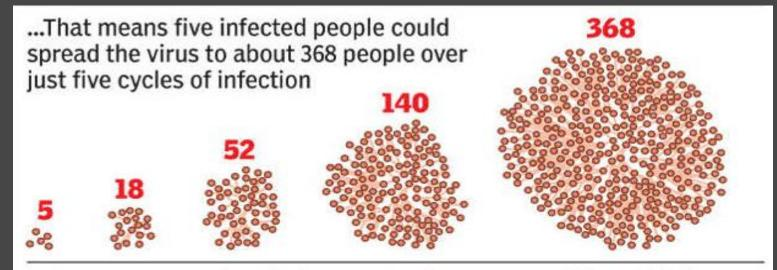
"There's a possibility that the assault of the virus on our nation next winter will actually be even more difficult than the one we just went through,"

"We're going to have the flu epidemic and the coronavirus epidemic at the same time."

CDC Director Robert Redfield told The Washington Post.








But a person carrying the less contagious seasonal flu, which is also a virus, tends to infect 1.3 other individuals. In this case, only about 45 people might be affected after five cycles of infection











Feel sick



Symptoms		Coronavirus Symptoms range from mild to severe	Cold Gradual onset of symptoms	Flu Abrupt onset of symptoms	
	Fever	Common	Rare	Common	
	Fatigue	Sometimes	Sometimes	Common	
0	Cough	Common* (usually dry)	Mild	Common* (usually dry)	
0	Sneezing	No	Common	No	
O	Aches and pains	Sometimes	Common	Common	
0	Runny or stuffy nose	Rare	Common	Sometimes	
	Sore throat	Sometimes	Common	Sometimes	
0	Diarrhea	Rare	No	Sometimes for children	
0	Headaches	Sometimes	Rare	Common	
0	Shortness of breath	Sometimes	No	No	
	S	ources: World Health Organization	on, Centers for Disease	e Control and Prevention	


Symptoms	Coronavirus* (COVID-19 CoV) Symptoms range from mild to severe	Cold Gradual onset of symptoms	Flu Abrupt onset of symptoms	Seasonal Allergies Abrupt onset of symptoms
Length of symptoms	7-25 days	Less than 14 days	7-14 days	Several weeks
Cough	Common (usually dry)	Common (mild)	Common (usually dry)	Rare (usually dry unless it triggers asthma)
Shortness of breath	Sometimes	No**	No**	No**
Sneezing	No	Common	No	Common
Runny or stuffy nose	Rare	Common	Sometimes	Common
Sore throat	Sometimes	Common	Sometimes	Sometimes (usually mild)
Fever	Common	Short fever period	Common	No
Feeling tired	Sometimes	Sometimes	Common	Sometimes
Headaches	Sometimes	Rare	Common	Sometimes (related to sinus pain)
Body aches and pains	Sometimes	Common	Common	No
Diarrhea	Rare	No	Sometimes for children	No
*Information is still evolving. **Alle COVID-19 is the only one associat World Health Organization, Cente	ed with shortness of breath o	n its own. Sources: Asth		





Ailluminate-X

Covid 19 - Screening App





Measure Risk, Manage/Mitigate Risk -> Reduce Risk & Increase Confidence

echnology

Artificial Intelligence Reduce Risk Gain Confidence

Powered by:

Covid 19 - Screening and Triage!



Covid 19 & Artificial Intelligence

Email: covid19@ailluminate.com | Email: covid19@ailluminateX.org | Phone: (510) 684-4140

"The single biggest threat to man's continued dominance on the planet is the virus."

"Viruses pose the single biggest threat to man's continued dominance on this planet."



Ailluminate-X

CR Score® Individual

- Screening Survey: Takes 60-90 seconds (Initial setup. Then only 6-10 seconds day interaction after that)
- Results of Screening Survey: In Second
- ~330 Millions/minutes/everyday
- 40 Languages
- Will be valid for a day
- Output:
 - Risk & Confidence Factor
 - Insights to build confidence and reduce risk

NDIVIDUAL BIO-FORECASTING, EARLY WARNING DISEASE AND OUTBREAKS ALERT SYSTEM WITH TAILORED INSIGHTFUL AND INFORMED DECISIONS TO INDIVIDUALS, SAVES LIFE AND IMPROVE THE QUALITY OF LIFE.

Ailluminate-X

CR Score® Businesses

- Screening Survey: Takes less than 90 seconds (Initial setup. Then only $\sim 10-20$ seconds a day interaction after that)
- Results of Screening Survey: In a Second
- Millions/minutes/everyday
- 40 Languages
- Can be valid for up to a week
- Output:
 - Risk & Confidence Factor
 - Provide recommendation to reduce Risk and gain Confidence

COMMERCIAL BIO-FORECASTING RISK FACTOR, INFORMED & INSIGHTFUL DECISIONS, & EARLY WARNING/ALERT SYSTEM TAILORED TO BUSINESSES INTERESTS, IMPROVE CONFIDENCE AND INCREASE REVENUE WHILE SERVING SOCIETY AND SAVING LIFE.

CR Score®

** * * * 10/17/2013 Loved it

Absolutely Outstanding! The Grounds at Grace Vineyards are stunning...there are SO many photo ops. I must give 5 stars for Steve the owner he is simply wonderful. He was so organized, flexible and prompt I never was stressed. The food was great and the vino was delicious! If your looking for a beautiful venue with many things included this is the place. Hated it





Personal Information and Credit Information: Amount Owed

New Credit Length of Credit History Credit Mix lasterCard Payment History



FICO[®]

EQUIFAX 775



Factor

Confidence




Covid19 Survey Data (CDC & WHO guidelines)

Type of Event/Gathering/Location (Socially Distanced) Small (Office / Restaurant / Grocery / Gatherina - <= 10 People)

Small-Medium (<=25 People) Medium (Small Private Schools or Medium Office, <=100

Medium-Large (Small-Medium Public Schools; Small Sport Events, <=500 People)

Large (Medium-Large size Public Schools, Medium Sport Events, Conference-Business Events- <= 1000 People) Large-Large Events (Large Sport Events, Large Gathering, Concerts, Corporate Events/Conferences - <=2500 People)







Community Aggregated Data Used for ALERT Iternative Decision for Risk Score	Screening RISK Score					
High Risk → R*o >= 2	Call Hospital for Test	Test	75100	100	Test at Hospital -ER	
	Isolate Immediately - You need Test			75	Test at Hospital	
Medium-High Risk → R'o>1 & <2	You should Isolate - Call Healthcare Provider	Test	50-75	60	Test at Clinic	
And Andrew Pol Andrews	You Should Self Isolate - Call your work	Test	25-50	50	Drive Through Test	
Low-Medium Risk → R'o <=1.0	You Should Self Isolate & Stay Home	iest	25-50	30	Self Serve (Kiosk)	
No to Some low Risk → R'o <=0.5	Social Distancing	No Test	10-25	20	No Test	
NO LO SOTTIE TOW ROSK 🧡 R O <=0.5	You are Safe	NO IEST	10-25	10	No lest	

Type of Event/Gathering/Location (Socially Distanced)	None-Effective Social Distancing and Medium Touches	Good Social Distancing and Low Touches	Effective Social Distancing and Touch-Less Technology
Large-Large Events (Large Sport Events, Large Gathering, Concerts, Corporate Events/Conferences - <=2500 People)	88.36%	43.45%	10.14%
Large (Medium-Large size Public Schools, Medium Sport Events, Conference-Business Events- <=1000 People)	40.22%	17.38%	4.06%
Medium-Large (Small-Medium Public Schools; Small Sport Events, <=500 People)	22.76%	8.69%	2.03%
Medium (Small Private Schools or Medium Office, <=100 People)	8.46%	1.74%	0.41%
Small-Medium (<=25 People)	4.39%	0.43%	0.10%
Small (Office/ Resturant/Grocery/Gathering- <=10 People)	1.27%	0.17%	0.04%





30.00% 40.00% 50.00% 60.00% 70.00% 80.00% 90.00%

100.00%

Email: AilluminateX@ailluminate.com

Phone: (510) 684-4140

Ailluminate-X

Covid 19 - Screening App

	Covid19 Symptoms	Care Facilities	Exposure + Sick	PreCondition + Profile	Test- Screening Score	Your Test-Screening Scor		g Score
	S-Decision 1	S-Decision 2	S- Decision 3	Decision 5	Covid19 Test	Took	75100	100
Patient #	Decision 1	Decision 2	Decision 3+5+6	Decision R2+Inf2+Inf1	COVID19- Screening	Test	/3100	100
	0 100	0 1	100	0 100	100	Took	F0.7F	75
xxx- 12647	83	1	44	57	83	Test	50-75	60
ххх-398565	100	1	29	49	100			
ххх-792854	83	0	89	47	89	Test	25-50	50
xxx-156483	0	1	52	57	57	1636	25-50	30
xxx-169022	50	1	60	65	65			20
ххх-930498	100	1	29	49	100	No Test	10-25	20
ххх-489265	0	1	52	57	57			0

Color (Codes - D	ecision						
Call 911	Test	75100	100	Hospital Test	Quarantine	Save Lives	Live or Die	
Issolate Immediately - You need Test	Test	50-75	75	Drive Through Test	Shelter in Place	Shelter in Place/Mitigation	Mitigation/Flattened the Curve	
You should Issolate - Call Healthcare Provide		50-75	60	Drive Inrough Test	Sheller in Place	Shelter in Place/Willigation	willigation/ riattened the Curve	
You Should Self Issolate - Call your work	Test	25-50	50	Stay Home (14 Days)	Test Everyone, if possible	Mitigation/Containment	Contact Tracing/Mitigation	
You Should Self Issolate	Test	23-30	30	Stay Home (14 Days)	rest Everyone, ii possible	Wildigation/Containment	Contact Tracing/Mitigation	
Social Distancing and Stay Home	No Test	10-25	20	Safe	Cofe Doubless Took		Containment	
You are Safe	No Test	10-25	0	safe	Random Test	Survailance/Contact Tracing	Containment	

Ailluminate-X

Reduce Risk -> Increase Confidence

Artificial Intelligence	%Confidance Ir	ncrease		100.00%
Reduce Risk → Gain Confidence	Follow Our Insightful Recommendation	Insightful Recommendations & the Use of high-End Technology	or O	90.00%
Odili Collinderice	Zero% Confidence 100% Confidence	0.00% 100.00%	acte	70.00%
Type of Event/Gathering/Location (Socially Distanced)	Confidence% Gained Based on Reco		Щ	60.00%
Small (Office/ Restaurant/Grocery/Gathering- <= 10 People)	83.49%	96.32%	Φ	50.00%
Small-Medium (<=25 People)	87.95%	97.31%	2	
Medium (Small Private Schools or Medium Office, <=100 People)	75.46%	94.54%	<u>0</u>	40.00%
Medium-Large (Small-Medium Public Schools; Small Sport Events, <=	55.70% 55.70%	90.15%	.0	30.00%
Large (Medium-Large size Public Schools, Medium Sport Events, Conference	Business Events- <=1000 People) 50.14%	88.92%	J-L	20.00%
Large-Large Events (Large Sport Events, Large Gathering, Concerts, Corpor	ate Events/Conferences - <=2500 People) 43.52%	87.45%	Ō	
	Average Confidence Ga	ain - Percent %	O	10.00%
	66.05%	92.45%		0.00%
Data Source: April 28-May 3, 2020 inate.com Phone: (5	510) 684-4140	Copyright all right reserved	1 2020 €)

100.009

Reduce Risk - Gain Confidence

90.00%

80.00%

70.00% 60.00%

50.00% 40.00%

Community Aggregated Data Used for ALERT Alternative Decision for Risk Score	Screening RISK Score						
High Risk → R°o >= 2	Call Hospital for Test	Test	75100	100	Test at Hospital -ER		
	Isolate Immediately - You need Test			75	Test at Hospital		
Medium-High Risk → R^o>1 & <2	You should Isolate - Call Healthcare Provider	Test	50-75	60	Test at Clinic		
Low-Medium Risk → R'o <=1.0	You Should Self Isolate - Call your work	Tost	25-50	50	Drive Through Test		
LOW-Wedium Risk 7 R 0 <=1.0	You Should Self Isolate & Stay Home	iest	Test 25-50		Self Serve (Kiosk)		
No to Come law Disk - Dia co C	Social Distancing		10-25	20	No Test		
No to Some low Risk → R*o <=0.5	You are Safe	No Test	10-25	10	NO lest		

Low Touches

43.45%

17.38%

8.69%

1.74%

0.43%

0.17%

~	30.00%	
	20.00%	
	10.00%	
	0.00%	
	100.00%	
	90.00%	
	80.00%	
ō	70.00%	
Facto	60.00%	
ъ	50.00%	
isk	40.00%	
~	30.00%	
	20.00%	
	10.00%	

sk Factor

Effective Social Distancing and

Touch-Less Technology

10.14%

4.06%

2.03%

0.41%

0.10%

0.04%

Artificial Intelligence Reduce Risk Gain Confidence

	70COIIIUdiiC	e mcrease
Confidence% = 1- RiskFactor%	Follow Our Insightful Recommendation	Insightful Recommendations & the Use of high-End Technology
	Zero% Confidence	0.00%
	100% Confidence	100.00%
Type of Event/Gathering/Location (Socially Distanced)	Confidence% Gained Based on Re	ecommendations & Technology
Small (Office/ Restaurant/Grocery/Gathering- <=10 People)	83.4	96.32%
Small-Medium (<=25 People)	87.9	97.31%
Medium (Small Private Schools or Medium Office, <=100 People)	75.4	94.54%
Medium-Large (Small-Medium Public Schools; Small Sport Events, <=	500 People) 55.7	<mark>70%</mark> 90.15%
arge (Medium-Large size Public Schools, Medium Sport Events, Conference-	Business Events- <=1000 People) 50.1	1 <mark>4%</mark> 88.92%
Large-Large Events (Large Sport Events, Large Gathering, Concerts, Corporc	ate Events/Conferences - <=2500 People) 43.5	5 <mark>2%</mark> 87.45%
	Average Confidence	Gain - Percent %
	66.0	5% 92.45 %

Email: Aillyminate X Q aillyminate.com
Data Source: April 28-May 3; 2020

Type of Event/Gathering/Location None-Effective Social Distancing Good Social Distancing and

and Medium Touches

88.36%

40.22%

22.76%

8.46%

4.39%

1.27%

(Socially Distanced)

Large-Large Events (Large Sport Events, Large

Medium Sport Events, Conference-Business
Events- <=1000 People)

Medium-Large (Small-Medium Public Schools;

Gathering, Concerts, Corporate Events/Conferences - <=2500 People) Large (Medium-Large size Public Schools,

Small Sport Events, <=500 People)

Medium (Small Private Schools or Medium

Office. <=100 People)

Small-Medium (<=25 People)
Small (Office/ Resturant/Grocery/Gathering-

Phone: (510) 684-4140

Copyright all right reserved 2020 ©

%Confidence Increase

Ailluminate-X

CR Score®

High Risk Person

Type of Event/Gathering/Location (Socially Distanced)	Medium Siz	e Spaces (Small Private Schools	or Medium Office, Grocery Store<=:	100 People)	
	6am-8am	8am-11am	11am 2am	Jam Eam	Enm Onm
	Odili-Odili	Odili-11dili	11am-2pm	2pm-5pm	5pm-9pm
Monday	4.14%	12.51%	42.91%	42.91%	8.27%
Tuesday	4.14%	12.51%	42.91%	42.91%	8.27%
Wednesday	4.14%	12.51%	42.91%	42.91%	8.27%
Thursday	4.14%	12.51%	42.91%	42.91%	8.27%
Friday	8.27%	42.91%	53.64%	53.64%	12.51%
Saturday	8.27%	42.91%	53.64%	53.64%	12.51%
Sunday	4.14%	42.91%	42.91%	42.91%	8.27%

Medium-Low Risk Person

Type of Event/Gathering/Location (Socially Distanced)	Medium Size Spaces (Small Private Schools or Medium Office, Grocery Store<=100 People)							
	6am-8am	8am-11am	11am-2pm	2pm-5pm	5pm-9pm			
Monday	2.39%	7.22%	24.77%	24.77%	4.77			
Tuesday	2.39%	7.22%	24.77%	24.77%	4.77			
Wednesday	2.39%	7.22%	24.77%	24.77%	4.77			
Thursday	2.39%	7.22%	24.77%	24.77%	4.77			
Friday	4.77%	24.77%	30.97%	30.97%	7.22			
Saturday	4.77%	24.77%	30.97%	30.97%	7.22			
Sunday	2.39%	24.77%	24.77%	24.77%	4.77			

Medium-High Risk Person

Type of Event/Gathering/Location								
(Socially Distanced)	Medium Siz	Medium Size Spaces (Small Private Schools or Medium Office, Grocery Store<=100 People)						
	6am-8am	8am-11am	11am-2pm	2pm-5pm	5pm-9pm			
Manday	3.65%	11 040/	37.84%	37.84%	7 200/			
Monday	3.05%	11.04%	37.84%	37.84%	7.29%			
Tuesday	3.65%	11.04%	37.84%	37.84%	7.29%			
Wednesday	3.65%	11.04%	37.84%	37.84%	7.29%			
Thursday	3.65%	11.04%	37.84%	37.84%	7.29%			
Friday	7.29%	37.84%	47.31%	47.31%	11.04%			
Saturday	7.29%	37.84%	47.31%	47.31%	11.04%			
Sunday	3.65%		37.84%		7.29%			
Data Source: April	<u> </u>	te Kilondilihu	110,61 2,262 00	Phone: (5 I	U) 084-4140			

Low Risk Person

Type of Event/Gathering/Location					
(Socially Distanced)	Medium Si	ze Spaces (Small Private School	s or Medium Office, Grocery Store<=	100 People)	
	6am-8am	8am-11am	11am-2pm	2pm-5pm	5pm-9pm
Monday	1.38%	4.17%	14.30%	14.30%	2.76
Tuesday	1.38%	4.17%	14.30%	14.30%	2.76
Wednesday	1.38%	4.17%	14.30%	14.30%	2.76
Thursday	1.38%	4.17%	14.30%	14.30%	2.76
Friday	2.76%	14.30%	17.88%	17.88%	4.17
Saturday	2.76%	14.30%	17.88%	17.88%	4.17
Sunday	1.38%				
		Copyr	right all right r	eserved 2020	0 ©

Ailluminate-X

CR Score®

High Risk Person/High Risk Place

Type of Event/Gathering/Location (Socially Distanced)	Medium (Small Private Schools or Medium Office, <=100 People)/ None-Effective Social Distancing and Medium Touches			
	8am-11am	11am-2pm	2pm-5pm	5pm-9pm
Monday	37.19%	42.94%	42.94%	30.42%
Tuesday	37.19%	42.94%	42.94%	30.42%
Wednesday	37.19%	42.94%	42.94%	30.42%
Thursday	37.19%	42.94%	42.94%	30.42%
Friday	42.94%	48.00%	48.00%	37.19%
Saturday	42.94%	48.00%	48.00%	37.19%
Sunday	42.94%	42.94%	42.94%	30.42%

Low Risk Person/High Risk Place

Type of Event/Gathering/Location				
(Socially Distanced)	Medium (Small Private Sch	ools or Medium Office, <=100 Per	ople)/ None-Effective Social Distan	cing and Medium Touches
	8am-11am	11am-2pm	2pm-5pm	5pm-9pm
Monday	15.62%	18.04%	18.04%	12.78%
Tuesday	15.62%	18.04%	18.04%	12.78%
Wednesday	15.62%	18.04%	18.04%	12.78%
Thursday	15.62%	18.04%	18.04%	12.78%
Friday	18.04%	20.17%	20.17%	15.62%
Saturday	18.04%	20.17%	20.17%	15.62%
Sunday	18.04%	18.04%	18.04%	12.78%
Data Source: April 28-M	Aillumingte X (CL	gillumingte.so	ጠ Phone: (ሪ	10) 684-414

High Risk Person/Low Risk Place

Type of Event/Gathering/Location (Socially Distanced)	Medium (Small Private Schools or Medium Office, <=100 People)/Effective Social Distancing and Touch-Less Technology			
	8am-11am	11am-2pm	2pm-5pm	5pm-9pm
Monday	7.14%	8.30%	8.30%	5.83%
Tuesday	7.14%	8.30%	8.30%	5.83%
Wednesday	7.14%	8.30%	8.30%	5.83%
Thursday	7.14%	8.30%	8.30%	5.83%
Friday	8.30%	9.27%	9.27%	7.14%
Saturday	8.30%	9.27%	9.27%	7.14%
Sunday	8.30%	8.30%	8.30%	5.83%

Low Risk Person/Low Risk Place

		· · · · · · · · · · · · · · · · · · ·		
Type of Event/Gathering/Location (Socially Distanced)	Medium (Small Private Scho	ols or Medium Office, <=100 Pe	eople)/Effective Social Distancing a	and Touch-Less Technology
	8am-11am	11am-2pm	2pm-5pm	5pm-9pm
Monday	3.00%	3.49%	3.49%	2.45%
Tuesday	3.00%	3.49%	3.49%	2.45%
Wednesday	3.00%	3.49%	3.49%	2.45%
Thursday	3.00%	3.49%	3.49%	2.45%
Friday	3.49%	3.89%	3.89%	3.00%
Saturday	3.49%	3.89%	3.89%	3.00%
Sunday	3.49%	3.49%	3.49%	2.45%
		C		2020 (6)

100.00%

90.00%

80.00%

70.00%

60.00%

50.00%

40.00%

30.00%

20.00%

10.00%

0.00%

Ailluminate-X

Santa Clara

Artificial Intelligence		
Reduce Risk 🔿		
Gain Confidence		

Type of Event/Gathering/Location (Socially Distanced)

Small (Office/ Restaurant/Grocery/Gathering- <= 10 People)

Small-Medium (<=25 People)

Medium (Small Private Schools or Medium Office, <=100 People)

Medium-Large (Small-Medium Public Schools; Small Sport Events, <=500 People)

Large-Large Events (Large Sport Events, Large Gathering, Concerts, Corporate Events/Conferences - <= 2500 People)

Large (Medium-Large size Public Schools, Medium Sport Events, Conference-Business Events-<=1000 People)

Average Confidence Gain - Percent %

70.88%

56.78%

50.83%

93.20%

%Confidance Increase Insightful Recommendations & Follow Our Insightful Recommendation the Use of high-End Technology

Zero% Confidence 0.00%

100% Confidence 100.00%

Confidence% Gained Based on Recommendations & Technology 86.32%

> 90.09% 97.68%

> 79.44% 95.20% 61.81%

91.09% 89.91%

88.52%

96.80%

Data Source: April 28-May 3, 2020 @inate.com

Phone: (510) 684-4140

Ailluminate-X

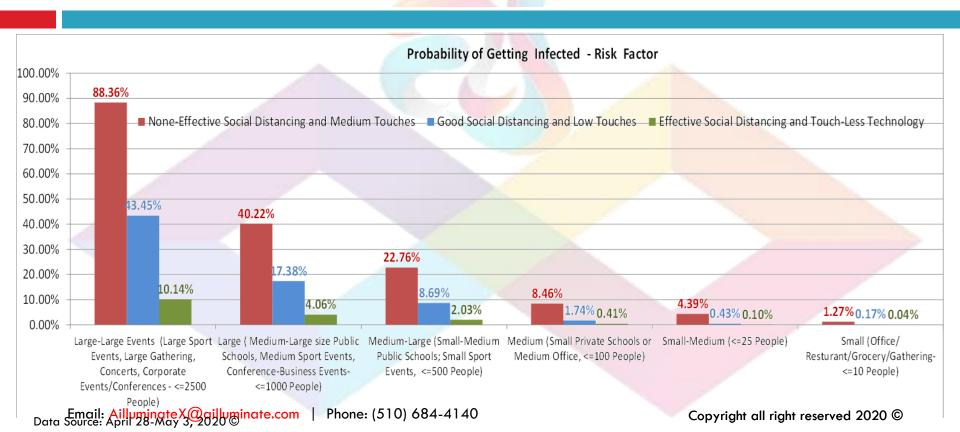
Santa Clara County

Type of Event/Gathering/Location (Socially Distanced)	None-Effective Social Distancing and Medium Touches	Good Social Distancing and Low Touches	Effective Social Distancing and Touch-Less Technology
Large-Large Events (Large Sport Events, Large Gathering, Concerts, Corporate Events/Conferences - <= 2500 People)	88.36%	43.45%	10.14%
Large (Medium-Large size Public Schools, Medium Sport Events, Conference-Business Events- <=1000 People)	40.22%	17.38%	4.06%
Medium-Large (Small-Medium Public Schools; Small Sport Events, <=500 People)	22.76%	8.69%	2.03%
Medium (Small Private Schools or Medium Office, <=100 People)	8.46%	1.74%	0.41%
Small-Medium (<=25 People)	4.39%	0.43%	0.10%
Small (Office/ Resturant/Grocery/Gathering-<=10 People)	1.27%	0.17%	0.04%

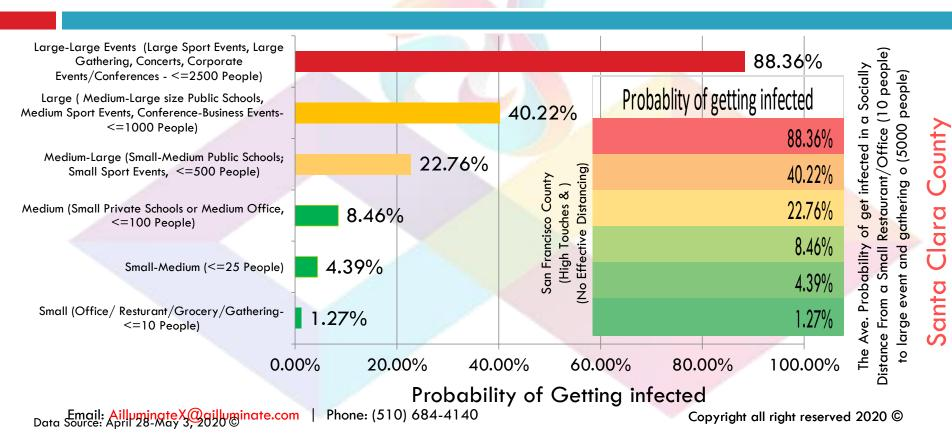
Data Source: April 28-May 3, 2020 Phone: (510) 684-4140

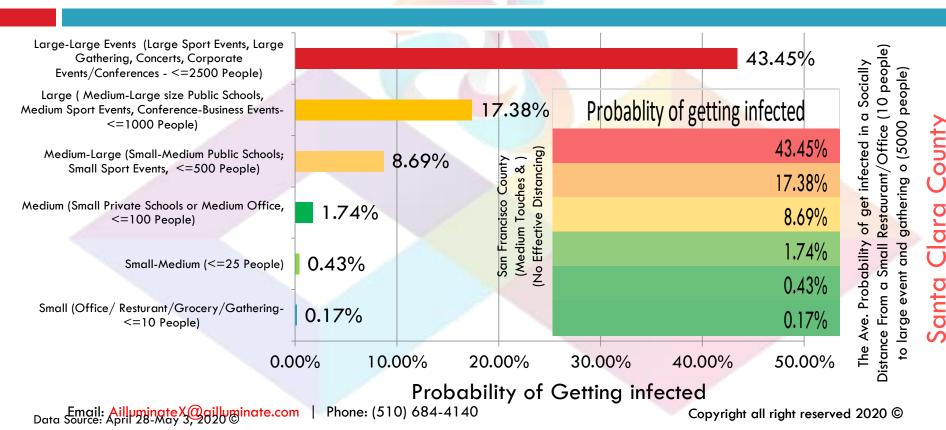
Ailluminate-X

Santa Clara County



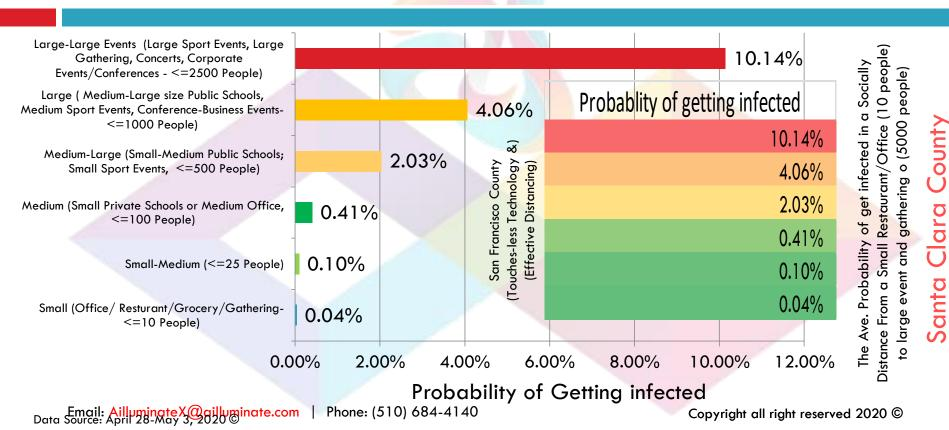
Non-Effective Social Distancing & Exposed to Lots of Touch





Confidential Copyright© 2020

Effective Social Distancing & Touch-Less Technology (Very Low touches)



100.00%

90.00%

80.00%

70.00%

60.00%

50.00%

40.00%

30.00%

20.00%

10.00%

0.00%



Artificial Intelligence

Reduce Risk

Gain Confidence

Type of Event/Gathering/Location (Socially Distanced)

Small (Office/ Restaurant/Grocery/Gathering- <= 10 People)

Small-Medium (<=25 People)

Medium (Small Private Schools or Medium Office, <=100 People)

Medium-Large (Small-Medium Public Schools; Small Sport Events, <=500 People)

Large (Medium-Large size Public Schools, Medium Sport Events, Conference-Business Events- <= 1000 People) Large-Large Events (Large Sport Events, Large Gathering, Concerts, Corporate Events/Conferences - <= 2500 People)

Average Confidence Gain - Percent %

66.05%

43.52%

92.45%

87.45%

%Confidance Increase

Insightful Recommendations & Follow Our Insightful Recommendation the Use of high-End Technology

Zero% Confidence 0.00%

100% Confidence 100.00%

Confidence% Gained Based on Recommendations & Technology

83.49% 96.32% 87.95% 97.31%

75.46% 94.54%

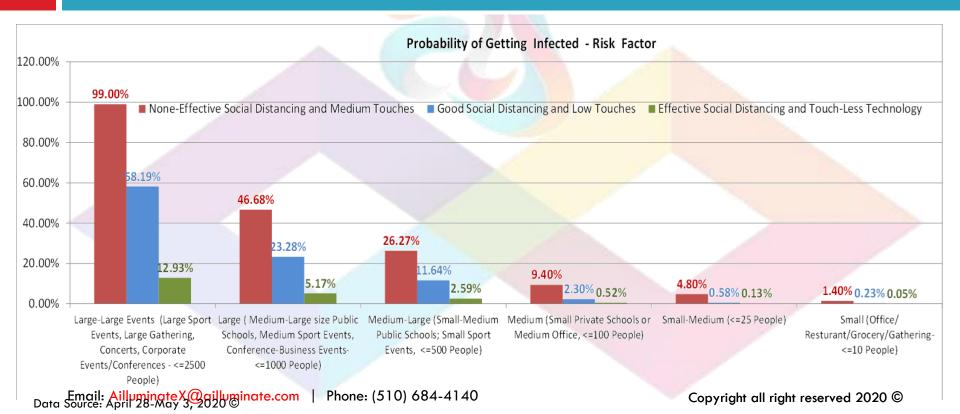
> 55.70% 90.15%

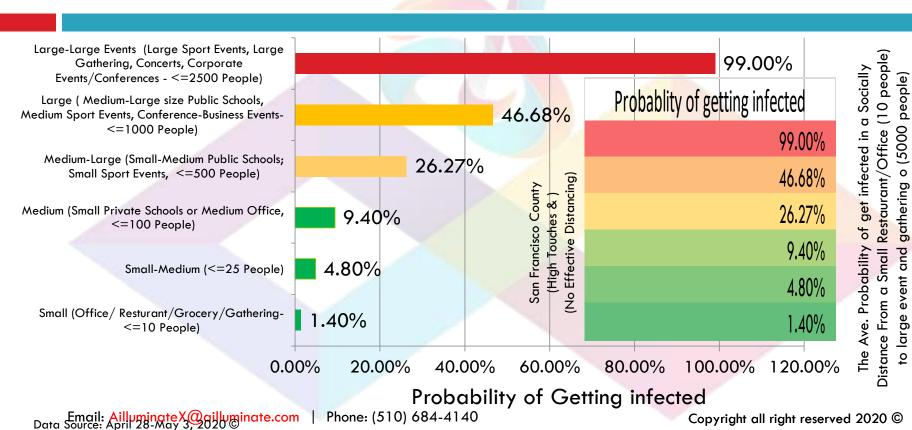
50.14% 88.92%

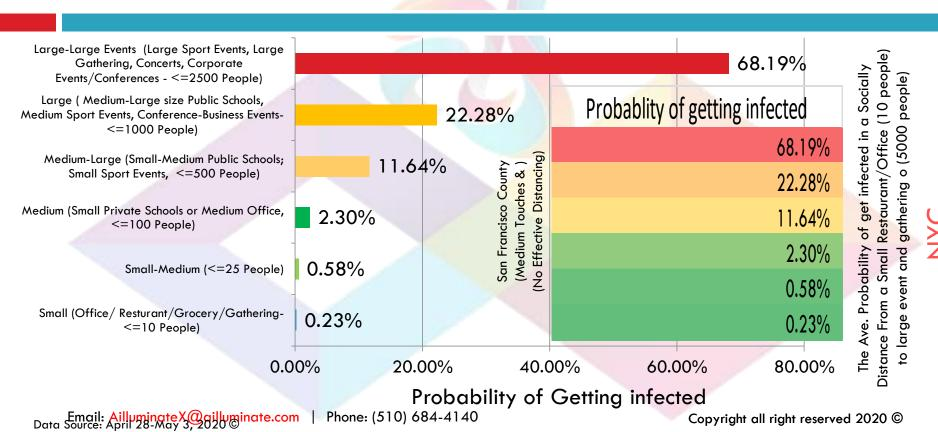


Type of Event/Gathering/Location	None-Effective Social Distancing	Good Social Distancing and	Effective Social Distancing and
(Socially Distanced)	and Medium Touches	Low Touches	Touch-Less Technology
Large-Large Events (Large Sport Events, Large Gathering, Concerts, Corporate Events/Conferences - <=2500 People)	99.00%	58.19%	12.93%
Large (Medium-Large size Public Schools, Medium Sport Events, Conference-Business Events- <=1000 People)	46.68%	23.28%	5.17%
Medium-Large (Small-Medium Public Schools; Small Sport Events, <=500 People)	26.27%	11.64%	2.59%
Medium (Small Private Schools or Medium Office, <=100 People)	9.40%	2.30%	0.52%
Small-Medium (<=25 People)	4.80%	0.58%	0.13%
Small (Office/ Resturant/Grocery/Gathering- <=10 People)	1.40%	0.23%	0.05%



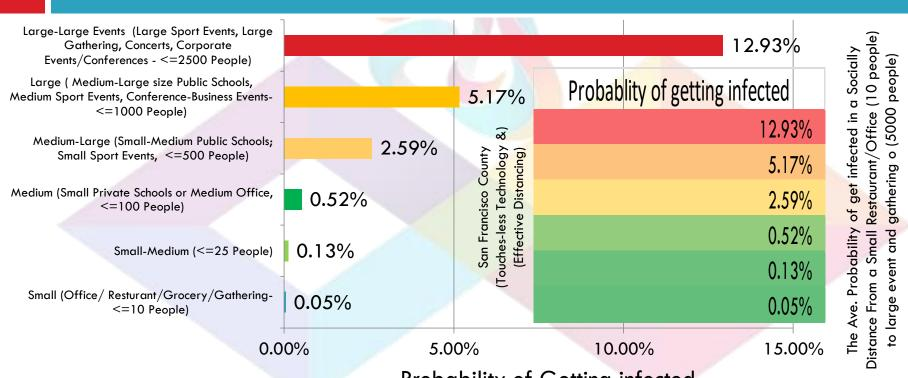






Effective Social Distancing & Touch-Less Technology (Very Low touches)

Probability of Getting Infected



Probability of Getting infected

Email: Ailluminate X@gilluminate.com
Data Source: April 28-May 3, 2020

Phone: (510) 684-4140

0.00%

100.00%

99.55%

98.96%

96.29%

88.18%

88.02%

79.65%

Ailluminate-X

San Francisco

Artificial Intelligence Reduce Risk Gain Confidence

Type of Event/Gathering/Location (Socially Distanced)

Small (Office/ Restaurant/Grocery/Gathering- <= 10 People)

Small-Medium (<=25 People)

Medium (Small Private Schools or Medium Office, <=100 People)

Medium-Large (Small-Medium Public Schools; Small Sport Events, <=500 People)

Zero% Confidence

100% Confidence

Large (Medium-Large size Public Schools, Medium Sport Events, Conference-Business Events-<=1000 People)

Follow Our Insightful Recommendation

62.41% 51.29% Large-Large Events (Large Sport Events, Large Gathering, Concerts, Corporate Events/Conferences - <= 2500 People)

%Confidance Increase

Confidence% Gained Based on Recommendations & Technology

99.05%

97.65%

91.50%

72.79%

Average Confidence Gain - Percent %

79.11%

90.00% 80.00% 70.00% 60.00% 50.00% 40.00% 30.00% 20.00%

100.00%

10.00%

0.00%

Data Source: April 28-May 3, 2020 @inate.com

Phone: (510) 684-4140

Copyright all right reserved 2020 ©

Insightful Recommendations &

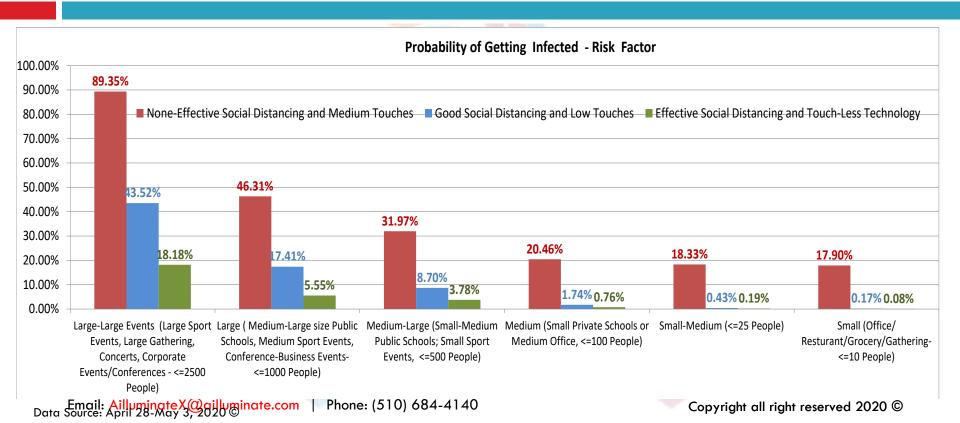
the Use of high-End Technology

Ailluminate-X

San Francisco

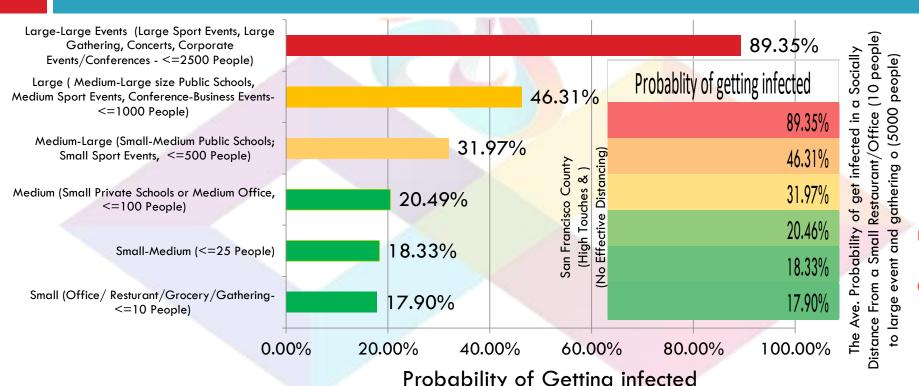
Type of Event/Gathering/Location (Socially Distanced)	None-Effective Social Distancing and Medium Touches	Good Social Distancing and Low Touches	Effective Social Distancing and Touch-Less Technology
Large-Large Events (Large Sport Events, Large Gathering, Concerts, Corporate Events/Conferences - <=2500 People)	89.35%	43.52%	18.18%
Large (Medium-Large size Public Schools, Medium Sport Events, Conference-Business Events- <=1000 People)	46.31%	17.41%	5.55%
Medium-Large (Small-Medium Public Schools; Small Sport Events, <=500 People)	31.97%	8.70%	3.78%
Medium (Small Private Schools or Medium Office, <=100 People)	20.46%	1.74%	0.76%
Small-Medium (<=25 People)	18.33%	0.43%	0.19%
Small (Office/ Resturant/Grocery/Gathering-<=10 People)	17.90%	0.17%	0.08%
Data Source: April 28-May 3, 2021 Delinate	.com Phone: (510) 684-4140	Со	pyright all right reserved 2020 ©

Ailluminate-X San Francisco

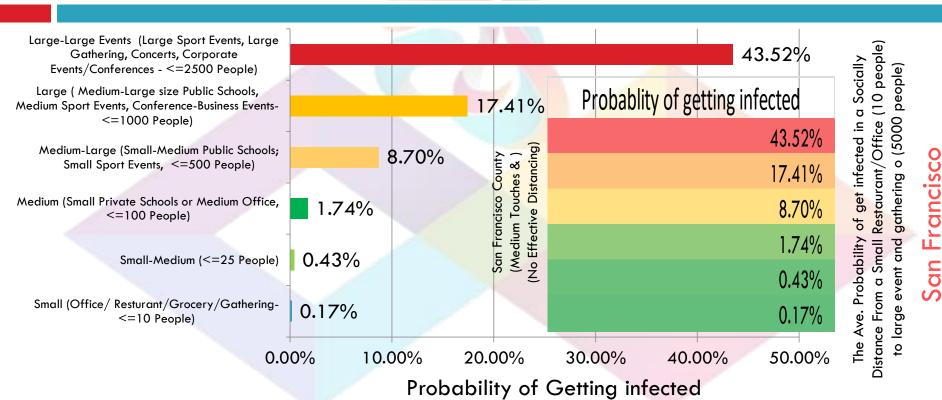


Non-Effective Social Distancing & Exposed to Lots of Touch

Probability of Getting Infected



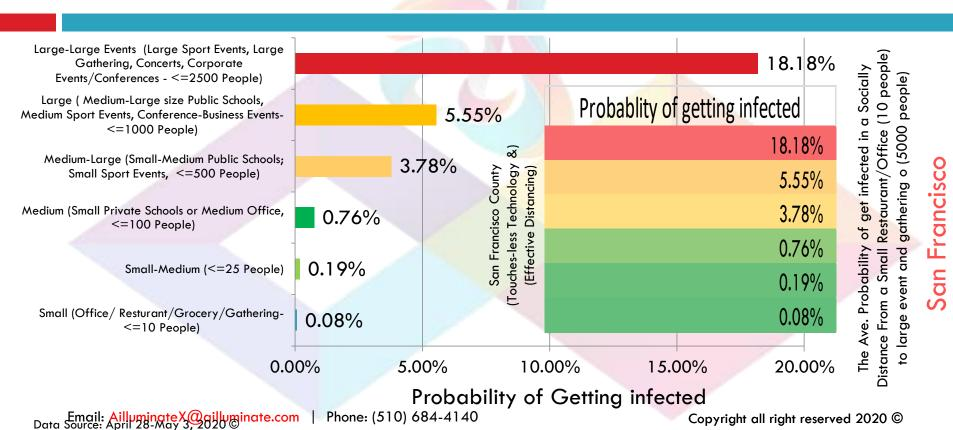
Probability of Getting Infected



Email: AilluminateX@ailluminate.com
Data Source: April 28-May 3, 2020 @inate.com

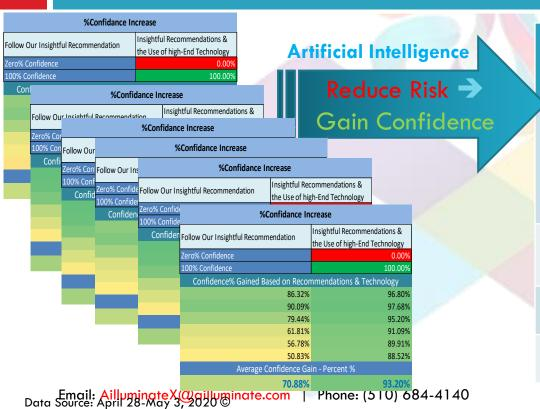
Phone: (510) 684-4140

Effective Social Distancing & Touch-Less Technology (Very Low touches)



Covid19–CR Score ® Save Lives

We could have saved thousands of Lives If have followed Science & Experts Recommendation!



%Confidence Increase — Decrease Cases — Decrease Death

As of 9/15/ 2020 #Death = 195,915 #Cases =6,605,733	Follow Insightful Recommendation	Insightful Recommendations & Al-Technology - Risk Analytics CR Score®
Average %	72.01% (66.05%-79.11%)	92.47% (91.77%-93.20%)
Lives could have saved	141,078	181,162
Cases could have saved	4,756,788	6,108,321

Average %

We could have saved thousands of Lives If have followed Science & Experts Recommendation!

%Confidence Increase – Decrease Cases – Decrease Death

As of September 15, 2020 #Death = 195,915 #Cases = 6,605,733	Follow Insightful Recommendation (Min Saved)	Insightful Recommendations & Al Technology - Risk Analytics CR Score® (Max Saved)

#Cases =6,605,733 (Max Saved)

Lives could have saved 141,078 181,162

Cases could have saved 4,756,788 6,108,321

72.01% (66.05%-79.11%)

92.47% (91.77%-93.20%)

We can save thousands of Lives if we will follow Science & Experts Recommendation!

%Confidence Increase — Decrease Cases — Decrease Death

Projection for Jan 1, 2021* #Death – Mandate Easing = 611,782 #Death - Projection = 415,090 #Death – Universal Mask = 298,589 (#Death = 195,915 (as of Sept, 15, 2020))	Follow Insightful Recommendation (Min lives Saved)	Insightful Recommendations & Al Technology - Risk Analytics CR Score® (Max lives Saved)
Lives could have been Saved (Sept. 15, 2020)	141,078	181,162
<u>Lives to be Saved (Sept. 15-Jan 1, 2021)</u> (Projection)	<u>157,827</u>	202,671
Total lives could have been saved and to be saved!	298,905	383,833

(Projection – Jan 1, 2021)

^{*}Data Source: https://covid19.healthdata.org/united-states-of-america?view=daily-deaths&tab=trend Sept. F3,2020 | Phone: (510) 684-4140

We can save thousands of Lives if we will follow Science & Experts Recommendation!

%Confidence Increase - Decrease Cases - Decrease Death

Projection for Feb 1, 2021* #Death – Mandate Easing = 513,657 #Death - Projection = 399,162 #Death – Universal Mask = 337,669 (#Death = 241,798 (as of Nov, 11, 2020))	Follow Insightful Recommendation (Min lives Saved)	Insightful Recommendations & Al Technology - Risk Analytics CR Score® (Max lives Saved)
Lives could have been Saved (Oct 11, 2020)	174,119	223,591
Lives to be Saved (Oct 11-Feb 1, 2020) (Projection)	<u>195,765</u>	251,388
Total lives could have been saved and to be saved! (Projection – Feb, 2021)	369,884	474,979

^{*}Data Source: https://covid19.healthdata.org/united-states-of-america?view=daily-deaths&tab=trend Oct 11, 2020 Projection

Email: AilluminateX@ailluminate.com | Phone: (510) 684-4140



Measure Risk, Manage/Mitigate Risk -> Reduce Risk & Increase Confidence



California Guidelines

Powered by:

California Guidelines



Covid 19 & Artificial Intelligence

Email: covid19@ailluminateX.org | Phone: (510) 684-4140

https://www.ailluminate.com

Positivity Rate: 4.2%

Positivity Rate: 5.2%





Powered by:

California - Risk Tiers (11-16-2020)

Color Codes - Medical Associations

Activities - General Risk & Ranking Opening the mail Low Risk: 2 Getting restaurant takeout Pumping gasoline Playing tennis Going camping Low-Moderate Risk: 3 Grocery shopping Going for a walk, run, or bike ride with others Plaving golf Low-Moderate Risk: 4 Staving at a hotel for two nights Sitting in a doctor's waiting room Going to a library or museum Eating in a restaurant (outside) Walking in a busy downtown Spending an hour at a playground Moderate-High Risk: 7 Going to a hair salon or barbershop Eating in a restaurant (inside) Attending a wedding or funeral Traveling by plane Playing basketball Playing football Hugging or shaking hands when greeting a friend High Risk: 8 Eating at a buffet Working out at a gym Going to an amusement park Going to a movie theater Verv High Risk: 9 Attending a large music concert Going to a sports stadium Attending a religious service with 500-plus worshipers Going to a bar

Activities - General Risk & Ranking Low Risk: 1 Opening the mail Low Risk: 2 Getting restaurant takeout Pumping gasoline Playing tennis Going camping Low-Moderate Risk: 3 Grocery shopping Going for a walk, run, or bike ride with others Playing golf Low-Moderate Risk: 4 Staving at a hotel for two nights Sitting in a doctor's waiting room Going to a library or museum Eating in a restaurant (outside) Walking in a busy downtown Spending an hour at a playground Moderate-High Risk: 7 oing to a hair salon or barbershop Attending a wedding or funeral Traveling by plane Playing basketball Hugging or shaking hands when greeting a friend High Risk: 8 Eating at a buffet Working out at a gym Going to an amusement park Going to a movie theater Verv High Risk: 9 Attending a large music concert Going to a sports stadium Attending a religious service with 500-plus worshipers Activities - General Risk & Ranking Moderate Risk: 5 laving dinner at someone else's house Moderate Risk: 6 Sending kids to school, camp, or day care Working a week in an office building isiting an elderly relative or friend in their home Moderate-High Risk: 7 Going to a hair salon or barbershop Eating in a restaurant (inside) Attending a wedding or funeral Traveling by plane Playing basketball Playing football Hugging or shaking hands when greeting a friend High Risk: 8 Eating at a buffet Working out at a gym Going to an amusement park Going to a movie theater Verv High Risk: 9 Attending a large music concert Going to a sports stadium Attending a religious service with 500-plus worshipers Going to a bar

Activities - General Risk & Ranking Low Risk: 1 Opening the mail Low Risk: 2 Getting restaurant takeout Pumping gasoline Playing tennis Going camping Low-Moderate Risk: 3 Grocery shopping Going for a walk, run, or bike ride with others Playing golf Low-Moderate Risk: 4 Staying at a hotel for two nights Sitting in a doctor's waiting room Going to a library or museum Eating in a restaurant (outside) Walking in a busy downtown Spending an hour at a playground Moderate-High Risk: 7 Going to a hair salon or barbershop Attending a wedding or funeral Traveling by plane Playing basketball Hugging or shaking hands when greeting a friend High Risk: 8 Eating at a buffet Working out at a gym Going to an amusement park Going to a movie theater Very High Risk: 9 Attending a large music concert Going to a sports stadium Attending a religious service with 500-plus worshipers Going to a bar

Color Codes

0%	25%	75%	100%	
Risk 1-2	Risk 3-4	Risk 5-6	Risk 7	Risk 8-9
Tier 4	Tier 3	Tier 2	Tier 1	
0%-25%	25%-50%	50%-75%	75%-100%	
0%	50%	75%	100%	
0%-25%	25%-50%	50%-75%	75%-100%	

Color Codes – California Guidelines

County risk level	Adjusted case rate* 7-day average of daily COVID-19 cases	Positivity rate** 7-day average of all COVID-19 tests per	formed that are positive
	per 100K with 7-day lag, adjusted for number of tests performed		
		Entire county	Healthy equity quartile
Some non-essential indoor business operations are closed	More than 7.0	More than 8.0%	
	Daily new cases (per 100k)	Positive tests	
Some non-essential indoor business operations are closed	4.0 – 7.0	5.0 - 8.0%	5.3 - 8.0%
	Daily new cases (per 100k)	Positive tests	Positive tests
Some indoor business operations are open with modifications	1.0 – 3.9	2.0 – 4.9%	2.2 – 5.2%
	Daily new cases (per 100k)	Positive tests	Positive tests
Most indoor business operations are open with modifications	Less than 1.0	Less than 2.0%	Less than 2.2%
	Daily new cases (per 100k)	Positive tests	Positive tests

Source: California Public Health

What's open and closed

Aquariums Open outdoors only with modifications	Libraries Open with modifications. Max 25% capacity			
Bars, brewpubs and distilleries (with no meals provided) Closed	Movie theaters Open outdoors only with modifications			
Cardrooms Open outdoors only with modifications				
Carwashes Open with modifications	Museums Open outdoors only with modifications			
Child care Open with modifications	Nail salons Open indoors with modifications			
Concert venues Closed	Nonessential business offices Work remotely			
Day camps Open with modifications	Pet groomers and landscapersOpen with modifications			
Dine-in restaurants Open outdoors only with modifications	Places of worship and cultural ceremonies Open outdoors only with modifications			
Family entertainment Open outdoors only with modifications for kart racing, mini-golf, batting cages	Professional sports without spectators Open without live audiences with modifications			
Food banks, gas stations and convenience stores Open with modifications	 Racetracks without spectators Open outdoors only with modifications Retailers Open with modifications. Max 25% capacity Shopping malls Open indoors with modifications. Max 25% capacity. Closed common areas, food 			
Gyms Open outdoors only with modifications				
Hair salons and barbershops Open indoors with modifications				
Higher education Closed for indoor lectures and	courts			
student gatherings. Some courses conducted in certain indoor settings, like labs and studio arts, may be open	State and local government Open with modifications			
Hotels for tourism and individual travel Open	Takeout restaurants Open with modification			
with modifications	Tattoo parlors Open indoors with modifications			
K-12 schools Closed for in-person instruction, but	Theme parks Closed			
distance learning is allowed	Wineries Open outdoors with modifications			
	Zoos Open outdoors only with modifications			

Source: California Public Health

What's open and closed

Aquariums Open indoors	with modifications.
Indoor activities max 25%	capacity

Bars, brewpubs and distilleries (with no meals provided) ${\tt Closed}$

Cardrooms Open outdoors only with modifications

Carwashes Open with modifications

Child care Open with modifications

Concert venues Closed

Day camps Open with modifications

Dine-in restaurants Open indoors with modifications. Max 25% capacity or 100 people whichever is fewer

Family entertainment Open outdoors only with modifications for kart racing, mini-golf, batting cages

Food banks, gas stations and convenience stores Open with modifications

Gyms Open indoors with modifications. Max 10% capacity

Hair salons and barbershops Open indoors with modifications

Higher education Capacity for indoor lectures and student gatherings must be limited to 25% or 100 people, whichever is less. Some courses conducted in certain indoor settings, like labs and studio arts, may be open at regular capacity. Conduct student activities virtually when possible

Hotels for tourism and individual travel Open with modifications. Fitness centers max 10% capacity

K-12 schools Some schools have reopened inperson in the county with modifications

- **Libraries** Open with modifications. Max 50% capacity
- Movie theaters Open indoors with modifications.
 Max 25% capacity or 100 people whichever is fewer
- Museums Open indoors with modifications. Indoor activities max 25% capacity
- Nail salons Open indoors with modifications
- Nonessential business offices Work remotely
- **Pet groomers and landscapers**Open with modifications
- Places of worship and cultural ceremonies Open indoors with modifications. Max 25% capacity or 100 people whichever is fewer
- **Professional sports without spectators** Open without live audiences with modifications
- Racetracks without spectatorsOpen outdoors only with modifications
- **Retailers** Open with modifications. Max 50% capacity
- Shopping malls Open indoors with modifications. Max 50% capacity. Closed common areas. Reduced capacity food courts
- **State and local government** Open with modifications
- Takeout restaurants Open with modifications
- Tattoo parlors Open indoors with modifications
- Theme parks Closed
 - Wineries Open outdoors only with modifications
- Zoos Open indoors with modifications. Indoor activities max 25% capacity

Source: California Public Health

What's open and closed

Aquariums Open indoors with modifications. Indoor activities max 50% capacity

Bars, brewpubs and distilleries (with no meals provided) Open outdoors only with modifications

Cardrooms Open indoors with modifications. Max 25% capacity

Carwashes Open with modifications

Child care Open with modifications

Concert venues Closed

Day camps Open with modifications

Dine-in restaurants Open indoors with modifications. Max 50% capacity or 200 people whichever is fewer

Family entertainment Open outdoors only with modifications for kart racing, mini-golf, batting cages. Open indoors with modifications for naturally distanced activities like bowling, climbing walls. Max 25% capacity

Food banks, gas stations and convenience stores Open with modifications

Gyms Open indoors with modifications. Max 25% capacity. Indoor pools open

Hair salons and barbershops Open indoors with modifications

Higher education Capacity for indoor lectures and student gatherings must be limited to 50% or 200 people, whichever is less. Some courses conducted in certain indoor settings, like labs and studio arts, may be open at regular capacity. Conduct student activities virtually when possible

Hotels for tourism and individual travel Open with modifications. Fitness centers max 25% capacity. Indoor pools open

K-12 schools Some schools have reopened inperson in the county with modifications

- Libraries Open with
 - Libraries Open with modifications
 - Movie theaters Open indoors with modifications.
 Max 50% capacity or 200 people whichever is fewer
 - Museums Open indoors with modifications. Indoor activities max 50% capacity
 - Nail salons Open indoors with modifications
 - Nonessential business offices Open indoors with modifications. Encourage working remotely
 - Pet groomers and landscapersOpen with modifications
 - Places of worship and cultural ceremonies Open indoors with modifications. Max 50% capacity or 200 people whichever is fewer
 - **Professional sports without spectators** Open without live audiences with modifications
 - Racetracks without spectators Open indoors with modifications. Max 25% capacity
 - Retailers Open with modifications
 - **Shopping malls** Open indoors with modifications. Closed common areas. Reduced capacity food courts
 - State and local government Open with modifications
 - Takeout restaurants Open with modifications
 - Tattoo parlors Open indoors with modifications
 - Theme parks Closed
 - **Wineries** Open indoors with modifications. Max 25% capacity or 100 people indoors whichever is fewer
 - Zoos Open indoors with modifications. Indoor activities max 50% capacity

Source: California Public Health

What's open and closed

Aquariums Open indoors with modifications

Bars, brewpubs and distilleries (with no meals provided) Open indoors with modifications. Max 50% capacity

Cardrooms Open indoors with modifications. Max 50% capacity

Carwashes Open with modifications

Child care Open with modifications

Concert venues Closed

Day camps Open with modifications

Dine-in restaurants Open indoors with modifications. Max 50% capacity

Family entertainment Open outdoors only with modifications for kart racing, mini-golf, batting cages. Open indoors with modifications for naturally distanced activities like bowling, climbing walls. Open indoors for activities with increased risk of proximity and mixing with modifications. Max 50% capacity. Arcade games, ice and roller skating, indoor playgrounds

Food banks, gas stations and convenience stores Open with modifications

Gyms Open indoors with modifications. Max 50% capacity. Saunas, spas, steam rooms and indoor pools open

Hair salons and barbershops Open indoors with modifications

Higher education Capacity for indoor lectures and student gatherings must be limited to 50%. Some courses conducted in certain indoor settings, like labs and studio arts, may be open at regular capacity. Conduct student activities virtually when possible

Hotels for tourism and individual travel Open with modifications. Fitness centers max 50% capacity. Indoor pools, spa facilities open

K-12 schools Can open for in-person instruction

Libraries Open with modifications

 Movie theaters Open indoors with modifications. Max 50% capacity

Museums Open indoors with modifications

Nail salons Open indoors with modifications

 Nonessential business offices Open indoors with modifications. Encourage working remotely

Pet groomers and landscapersOpen with modifications

 Places of worship and cultural ceremonies Open indoors with modifications. Max 50% capacity

Professional sports without spectators Open without live audiences with modifications

• Racetracks without spectatorsOpen indoors with modifications. Max 50% capacity

• Retailers Open with modifications

• **Shopping malls** Open with modifications. Reduced capacity food courts

State and local government Open with modifications

• Takeout restaurants Open with modifications

Tattoo parlors Open indoors with modifications

Theme parks Closed

Wineries Open indoors with modifications. Max 50% capacity or 200 people indoors whichever is fewer

Zoos Open indoors with modifications

Source: California Public Health



Measure Risk, Manage/Mitigate Risk → Reduce Risk & Increase Confidence



Get Your Risk Score

Every Activity at Your County

https://www.ailluminate.com/aix-open-america

California - Risk Tiers (Week of 11-09-2020)

County-by-County/Every Activity

Powered by:

Covid 19 & Artificial Intelligence

Email: covid19@ailluminate.com | Email: covid19@ailluminateX.org | Phone: (510) 684-4140

https://www.ailluminate.com



Risk Score	0.00%	25.00%	50.00%	100.00%
California Code	Minimal Risk	Moderate Risk	Substantial Risk	High Risk
Risk	Minimal	Moderate	Substantial	Widespread
Tier	4	3	2	1
			Alameda County - California	
Color Code	3 Weeks Ago	2 Weeks Ago	Last Week	Current
Risk	Moderate	Moderate	Moderate	Moderate
Tier	3	3	3	3

Some indoor business operations are open with modifications.

Source: California Public Health



California – Risk Tiers (11-12-2020)

https://www.ailluminate.cor

ctivities - General Risk & Ranking		Alameda (No	Mask - No Distance)			Alameda (Ma:	sk - Social Distance)		Alamed	a (Mask - Social D	istance - Touchless (Reduce T	ouches by Factor of 10)
w Risk: 1	Low/Minimal Crowd	Moderate Crowd	Medium/Substantial Crowd	Highly Crowded	Low/Minimal Crowd	Moderate Crowd	Medium/Substantial Crowd	Highly Crowded	Low/Minimal Crowd	Moderate Crowd	Medium/Substantial Crowd	Highly Crowded
ening the mail	0.62%	4.09%	6.89%	9.33%	0.07%	0.48%	0.80%	1.09%	0.00%	0.01%	0.01%	0.01%
w Risk: 2	0.0276	4.0376	0.0376	9.33 /6	0.07 /6	0.4076	0.0076	1.03 /0	0.0076	0.0176	U.U1 /0	0.01/0
etting restaurant takeout	0.87%	5.79%	9.74%	13.20%	0.10%	0.67%	1.13%	1.54%	0.00%	0.01%	0.01%	0.02%
3								1.54%				
Imping gasoline	0.87% 0.87%	5.79% 5.79%	9.74% 9.74%	13.20% 13.20%	0.10% 0.10%	0.67% 0.67%	1.13% 1.13%	1.54%	0.00%	0.01% 0.01%	0.01% 0.01%	0.02% 0.02%
aying tennis												
oing camping w-Moderate Risk: 3	0.87%	5.79%	9.74%	13.20%	0.10%	0.67%	1.13%	1.54%	0.00%	0.01%	0.01%	0.02%
	0.700/	4.040/	44.000/	00.000/	0.070/	0.040/	40.470/	00.400/	0.05%	0.65%	4.000/	0.400/
rocery shopping	2.70%	4.31%	14.26%	28.23%	0.27%	3.64%	12.17%	20.46%		0.65%	1.83%	2.16%
oing for a walk, run, or bike ride with others	1.07%	7.09%	11.93%	16.16%	0.12%	0.82%	1.39%	1.88%	0.00%		0.02%	0.02%
aying golf	1.07%	7.09%	11.93%	16.16%	0.12%	0.82%	1.39%	1.88%	0.00%	0.01%	0.02%	0.02%
w-Moderate Risk: 4							1700					
aying at a hotel for two nights	1.23%	8.19%	13.77%	18.67%	0.14%	0.95%	1.60%	2.17%	0.00%	0.00%	0.00%	0.00%
tting in a doctor's waiting room	1.23%	8.19%	13.77%	18.67%	0.14%	0.95%	1.60%	2.17%	0.00%	0.00%	0.00%	0.00%
oing to a library or museum	1.23%	8.19%	13.77%	18.67%	0.14%	0.95%	1.60%	2.17%	0.00%	0.00%	0.00%	0.00%
ating in a restaurant (outside)	1.23%	8.19%	13.77%	18.67%	0.14%	0.95%	1.60%	2.17%	0.00%	0.00%	0.00%	0.00%
alking in a busy downtown	1.23%	8.19%	13.77%	18.67%	0.14%	0.95%	1.60%	2.17%	0.00%	0.00%	0.00%	0.00%
pending an hour at a playground	1.23%	8.19%	13.77%	18.67%	0.14%	0.95%	1.60%	2.17%	0.00%	0.00%	0.00%	0.00%
oderate Risk: 5												
ving dinner at someone else's house	2.88%	9.62%	16.15%	27.06%	0.29%	0.96%	1.62%	2.73%	0.05%	0.15%	0.17%	0.17%
tending a backyard barbecue	2.79%	9.33%	15.69%	26.38%	0.05%	0.17%	0.29%	0.49%	0.01%	0.03%	0.03%	0.03%
ping to a beach	2.84%	9.48%	15.92%	26.72%	0.17%	0.57%	0.96%	1.61%	0.03%	0.09%	0.10%	0.10%
opping at a mall	2.84%	9.48%	15.92%	26.72%	0.17%	0.57%	0.96%	1.61%	0.03%	0.09%	0.10%	0.10%
oderate Risk: 6												
ending kids to school, camp, or day care	3.82%	12.64%	20.98%	33.96%	1.66%	5.55%	9.33%	21.26%	1.66%	1.40%	1.66%	2.25%
	3.05%	5.62%	10.80%	25.99%	0.50%	1.66%	2.79%	9.33%	0.50%	0.42%	0.50%	0.99%
	3.43%	9.13%	15.89%	29.98%	1.08%	3.60%	6.06%	15.29%	1.08%	0.91%	1.08%	1.62%
siting an elderly relative or friend in their home	3.43%	9.13%	15.89%	29.98%	1.08%	3.60%	6.06%	15.29%	1.08%	0.91%	1.08%	1.62%
oderate-High Risk: 7												
oing to a hair salon or barbershop	4.33%	10.79%	18.63%	30,41%	2.05%	5.25%	8.83%	17.74%	0.95%	0.88%	1.05%	1.35%
ating in a restaurant (inside)	4.52%	8.14%	14.90%	24.61%	2.30%	4.56%	7.68%	12.91%	0.18%	0.30%	0.36%	0.36%
tending a wedding or funeral	4.33%	10.79%	18.63%	30.41%	2.05%	5.25%	8.83%	17.74%	0.95%	0.88%	1.05%	1.35%
aveling by plane	4.33%	10.79%	18.63%	30.41%	2.05%	5.25%	8.83%	17.74%	0.95%	0.88%	1.05%	1.35%
aying basketball	4.33%	10.79%	18.63%	30.41%	2.05%	5.25%	8.83%	17.74%	0.95%	0.88%	1.05%	1.35%
aying football	4.33%	10.79%	18.63%	30.41%	2.05%	5.25%	8.83%	17.74%	0.95%	0.88%	1.05%	1.35%
ugging or shaking hands when greeting a friend	4.33%	10.79%	18.63%	30.41%	2.05%	5.25%	8.83%	17.74%	0.95%	0.88%	1.05%	1.35%
igh Risk: 8			10.00,0	551173		0.20,0	V	,		5.557.		
ting at a buffet	4.63%	11.54%	19.92%	32.51%	2.20%	5.61%	9.44%	18.97%	1.02%	0.95%	1.12%	1.45%
orking out at a gym	4.63%	11.54%	19.92%	32.51%	2.20%	5.61%	9.44%	18.97%	1.02%	0.95%	1.12%	1.45%
ping to an amusement park	4.63%	11.54%	19.92%	32.51%	2.20%	5.61%	9.44%	18.97%	1.02%	0.95%	1.12%	1.45%
oing to an amusement park	4.63%	11.54%	19.92%	32.51%	2.20%	5.61%	9.44%	18.97%	1.02%	0.95%	1.12%	1.45%
ry High Risk: 9	4.0370	11.34/0	13.34 /0	J2.J1/0	2.20 /0	J.U1/0	J.44 /0	10.31 /0	1.02/0	0.3376	1.12/0	1.43/0
• •	4.91%	12.23%	21.13%	34.49%	2.33%	5.95%	10.01%	20.12%	1.08%	1.00%	1.19%	1.53%
tending a large music concert												
oing to a sports stadium	4.91%	12.23%	21.13%	34.49%	2.33%	5.95%	10.01%	20.12%	1.08%	1.00%	1.19%	1.53%
tending a religious service with 500-plus worshipers	4.91%	12.23%	21.13%	34.49%	2.33%	5.95%	10.01%	20.12%	1.08%	1.00%	1.19%	1.53%
Going to a bar	4.91%	12.23%	21.13%	34.49%	2.33%	5.95%	10.01%	20.12%	1.08%	1.00%	1.19%	1.53%

Activities - General Risk & Ranking				Alpine (Mask - Social Distance)					Alpine (Mask - Social Distance - Touchless (Reduce Touches by Factor of 10)			
Low Risk: 1	Low/Minimal Crowd	Moderate Crowd	Medium/Substantial Crowd	Highly Crowded	Low/Minimal Crowd	Moderate Crowd	Medium/Substantial Crowd	Highly Crowded	Low/Minimal Crowd	Moderate Crowd	Medium/Substantial Crowd	Highly Crowded
Opening the mail	0.00%	0.00%	0.00%	0.00%	0.00%	0.00%	0.00%	0.00%	0.00%	0.00%	0.00%	0.00%
Low Risk: 2					- 1	100						
Getting restaurant takeout	0.00%	0.00%	0.00%	0.01%	0.00%	0.00%	0.00%	0.01%	0.00%	0.00%	0.00%	0.01%
Pumping gasoline	0.00%	0.00%	0.00%	0.01%	0.00%	0.00%	0.00%	0.01%	0.00%	0.00%	0.00%	0.01%
Playing tennis	0.00%	0.00%	0.00%	0.01%	0.00%	0.00%	0.00%	0.01%	0.00%	0.00%	0.00%	0.01%
Going camping	0.00%	0.00%	0.00%	0.01%	0.00%	0.00%	0.00%	0.01%	0.00%	0.00%	0.00%	0.01%
Low-Moderate Risk: 3												
Grocery shopping	0.00%	0.00%	0.00%	0.01%	0.00%	0.00%	0.00%	0.00%	0.00%	0.00%	0.00%	0.00%
Going for a walk, run, or bike ride with others	0.00%	0.00%	0.01%	0.01%	0.00%	0.00%	0.01%	0.01%	0.00%	0.00%	0.01%	0.01%
Playing golf	0.00%	0.00%	0.01%	0.01%	0.00%	0.00%	0.01%	0.01%	0.00%	0.00%	0.01%	0.01%
Low-Moderate Risk: 4												
Staying at a hotel for two nights	0.00%	0.00%	0.01%	0.01%	0.00%	0.01%	0.01%	0.01%	0.00%	0.00%	0.00%	0.00%
Sitting in a doctor's waiting room	0.00%	0.00%	0.01%	0.01%	0.00%	0.01%	0.01%	0.01%	0.00%	0.00%	0.00%	0.00%
Going to a library or museum	0.00%	0.00%	0.01%	0.01%	0.00%	0.01%	0.01%	0.01%	0.00%	0.00%	0.00%	0.00%
Eating in a restaurant (outside)	0.00%	0.00%	0.01%	0.01%	0.00%	0.01%	0.01%	0.01%	0.00%	0.00%	0.00%	0.00%
Walking in a busy downtown	0.00%	0.00%	0.01%	0.01%	0.00%	0.01%	0.01%	0.01%	0.00%	0.00%	0.00%	0.00%
Spending an hour at a playground	0.00%	0.00%	0.01%	0.01%	0.00%	0.01%	0.01%	0.01%	0.00%	0.00%	0.00%	0.00%
Moderate Risk: 5												
Having dinner at someone else's house	0.00%	0.00%	0.01%	0.01%	0.00%	0.00%	0.00%	0.00%	0.00%	0.00%	0.00%	0.00%
Attending a backyard barbecue	0.00%	0.00%	0.01%	0.01%	0.00%	0.00%	0.00%	0.00%	0.00%	0.00%	0.00%	0.00%
Going to a beach	0.00%	0.00%	0.01%	0.01%	0.00%	0.00%	0.00%	0.00%	0.00%	0.00%	0.00%	0.00%
Shopping at a mall	0.00%	0.00%	0.01%	0.01%	0.00%	0.00%	0.00%	0.00%	0.00%	0.00%	0.00%	0.00%
Moderate Risk: 6												
Sending kids to school, camp, or day care	0.00%	0.00%	0.01%	0.01%	0.00%	0.00%	0.00%	0.00%	0.00%	0.00%	0.00%	0.00%
Working a week in an office building	0.00%	0.00%	0.00%	0.01%	0.00%	0.00%	0.00%	0.00%	0.00%	0.00%	0.00%	0.00%
Swimming in a public pool	0.00%	0.00%	0.00%	0.01%	0.00%	0.00%	0.00%	0.00%	0.00%	0.00%	0.00%	0.00%
Visiting an elderly relative or friend in their home	0.00%	0.00%	0.00%	0.01%	0.00%	0.00%	0.00%	0.00%	0.00%	0.00%	0.00%	0.00%
Moderate-High Risk: 7												
Going to a hair salon or barbershop	0.00%	0.00%	0.00%	0.01%	0.00%	0.00%	0.00%	0.00%	0.00%	0.00%	0.00%	0.00%
Eating in a restaurant (inside)	0.00%	0.00%	0.00%	0.01%	0.00%	0.00%	0.00%	0.00%	0.00%	0.00%	0.00%	0.00%
Attending a wedding or funeral	0.00%	0.00%	0.00%	0.01%	0.00%	0.00%	0.00%	0.00%	0.00%	0.00%	0.00%	0.00%
Traveling by plane	0.00%	0.00%	0.00%	0.01%	0.00%	0.00%	0.00%	0.00%	0.00%	0.00%	0.00%	0.00%
Playing basketball	0.00%	0.00%	0.00%	0.01%	0.00%	0.00%	0.00%	0.00%	0.00%	0.00%	0.00%	0.00%
Playing football	0.00%	0.00%	0.00%	0.01%	0.00%	0.00%	0.00%	0.00%	0.00%	0.00%	0.00%	0.00%
Hugging or shaking hands when greeting a friend	0.00%	0.00%	0.00%	0.01%	0.00%	0.00%	0.00%	0.00%	0.00%	0.00%	0.00%	0.00%
High Risk: 8												
Eating at a buffet	0.00%	0.00%	0.01%	0.01%	0.00%	0.00%	0.00%	0.00%	0.00%	0.00%	0.00%	0.00%
Working out at a gym	0.00%	0.00%	0.01%	0.01%	0.00%	0.00%	0.00%	0.00%	0.00%	0.00%	0.00%	0.00%
Going to an amusement park	0.00%	0.00%	0.01%	0.01%	0.00%	0.00%	0.00%	0.00%	0.00%	0.00%	0.00%	0.00%
Going to a movie theater	0.00%	0.00%	0.01%	0.01%	0.00%	0.00%	0.00%	0.00%	0.00%	0.00%	0.00%	0.00%
Very High Risk: 9												
Attending a large music concert	0.00%	0.00%	0.01%	0.01%	0.00%	0.00%	0.00%	0.00%	0.00%	0.00%	0.00%	0.00%
Going to a sports stadium	0.00%	0.00%	0.01%	0.01%	0.00%	0.00%	0.00%	0.00%	0.00%	0.00%	0.00%	0.00%
Attending a religious service with 500-plus worshipers	0.00%	0.00%	0.01%	0.01%	0.00%	0.00%	0.00%	0.00%	0.00%	0.00%	0.00%	0.00%
Going to a bar	0.00%	0.00%	0.01%	0.01%	0.00%	0.00%	0.00%	0.00%	0.00%	0.00%	0.00%	0.00%
- 41 4 411 4	V (2)	_		,		4.0						_

ctivities - General Risk & Ranking		Amdor (No	Mask - No Distance)			Amdor (Masi	k - Social Distance)		Amdor	(Mask - Social Dis	stance - Touchless (Reduce To	ouches by Factor of 10)
ow Risk: 1	Low/Minimal Crowd	Moderate Crowd	Medium/Substantial Crowd	Highly Crowded	Low/Minimal Crowd	Moderate Crowd	Medium/Substantial Crowd	Highly Crowded	Low/Minimal Crowd	Moderate Crowd	Medium/Substantial Crowd	Highly Crowded
ening the mail	0.82%	5.48%	9.22%	12.50%	0.10%	0.64%	1.07%	1.45%	0.00%	0.01%	0.01%	0.02%
v Risk: 2						1000						
etting restaurant takeout	1.17%	7.75%	13.04%	17.68%	0.14%	0.90%	1.52%	2.06%	0.00%	0.01%	0.02%	0.02%
Imping gasoline	1.17%	7.75%	13.04%	17.68%	0.14%	0.90%	1.52%	2.06%	0.00%	0.01%	0.02%	0.02%
aying tennis	1.17%	7.75%	13.04%	17.68%	0.14%	0.90%	1.52%	2.06%	0.00%	0.01%	0.02%	0.02%
ping camping	1.17%	7.75%	13.04%	17.68%	0.14%	0.90%	1.52%	2.06%	0.00%	0.01%	0.02%	0.02%
w-Moderate Risk: 3	1111 70	1.1070	10.0470	11.00%	0.1470	0.0070	1.02 /0	2.0070	0.0076	0.0170	0.0270	0.0270
ocery shopping	3.62%	5.76%	19.00%	37.06%	0.36%	4.87%	16.29%	27.40%	0.06%	0.87%	2.45%	2.90%
ing for a walk, run, or bike ride with others	1.43%	9.50%	15.97%	21.65%	0.17%	1.10%	1.86%	2.52%	0.00%	0.01%	0.02%	0.03%
lying golf	1.43%	9.50%	15.97%	21.65%	0.17%	1.10%	1.86%	2.52%	0.00%	0.01%	0.02%	0.03%
w-Moderate Risk: 4	1.43/0	3.30 /0	13.31 /0	21.03/0	U.17 /0	1.1070	1.00 /0	Z.JZ /0	0.00 /0	0.01/6	U.UZ /0	0.0370
lying at a hotel for two nights	1.65%	10.97%	18.44%	25.00%	0.16%	1.04%	1.75%	2.37%	0.00%	0.00%	0.00%	0.00%
, ,	1.65%	10.97%	18.44%			1.04%	1.75%	2.37%				0.00%
ting in a doctor's waiting room	1.65%	10.97%		25.00% 25.00%	0.16% 0.16%	1.04%	1.75%	2.37%	0.00%	0.00% 0.00%	0.00%	0.00%
bing to a library or museum			18.44%			1 11			0.00%			
nting in a restaurant (outside)	1.65%	10.97%	18.44%	25.00%	0.16%	1.04%	1.75%	2.37%	0.00%	0.00%	0.00%	0.00%
alking in a busy downtown	1.65%	10.97%	18.44%	25.00%	0.16%	1.04%	1.75%	2.37%	0.00%	0.00%	0.00%	0.00%
pending an hour at a playground	1.65%	10.97%	18.44%	25.00%	0.16%	1.04%	1.75%	2.37%	0.00%	0.00%	0.00%	0.00%
oderate Risk: 5	0.000/	40.070/	04.000/	00.400/	0.000/	4.000/	0.470/	0.050/	0.070/	0.400/	0.000/	0.0001
aving dinner at someone else's house	3.86%	12.87%	21.60%	36.13%	0.39%	1.29%	2.17%	3.65%	0.07%	0.19%	0.23%	0.23%
tending a backyard barbecue	3.74%	12.50%	21.01%	35.32%	0.07%	0.23%	0.39%	0.65%	0.01%	0.04%	0.04%	0.04%
ping to a beach	3.80%	12.69%	21.30%	35.73%	0.23%	0.76%	1.28%	2.15%	0.04%	0.11%	0.14%	0.14%
opping at a mall	3.80%	12.69%	21.30%	35.73%	0.23%	0.76%	1.28%	2.15%	0.04%	0.11%	0.14%	0.14%
oderate Risk: 6												
	5.11%	16.85%	27.81%	44.38%	2.22%	7.43%	12.49%	28.47%	2.22%	1.88%	2.22%	3.01%
orking a week in an office building	4.08%	7.51%	14.43%	34.40%	0.66%	2.22%	3.74%	12.49%	0.66%	0.56%	0.66%	1.32%
	4.60%	12.18%	21.12%	39.39%	1.44%	4.82%	8.11%	20.48%	1.44%	1.22%	1.44%	2.17%
siting an elderly relative or friend in their home	4.60%	12.18%	21.12%	39.39%	1.44%	4.82%	8.11%	20.48%	1.44%	1.22%	1.44%	2.17%
oderate-High Risk: 7												
ping to a hair salon or barbershop	5.80%	14.39%	24.73%	39.91%	2.75%	7.03%	11.82%	23.76%	1.28%	1.19%	1.40%	1.81%
ting in a restaurant (inside)	6.05%	10.86%	19.82%	32.48%	3.07%	6.11%	10.28%	17.29%	0.24%	0.40%	0.48%	0.48%
tending a wedding or funeral	5.80%	14.39%	24.73%	39.91%	2.75%	7.03%	11.82%	23.76%	1.28%	1.19%	1.40%	1.81%
aveling by plane	5.80%	14.39%	24.73%	39.91%	2.75%	7.03%	11.82%	23.76%	1.28%	1.19%	1.40%	1.81%
aying basketball	5.80%	14.39%	24.73%	39.91%	2.75%	7.03%	11.82%	23.76%	1.28%	1.19%	1.40%	1.81%
aying football	5.80%	14.39%	24.73%	39.91%	2.75%	7.03%	11.82%	23.76%	1.28%	1.19%	1.40%	1.81%
ugging or shaking hands when greeting a friend	5.80%	14.39%	24.73%	39.91%	2.75%	7.03%	11.82%	23.76%	1.28%	1.19%	1.40%	1.81%
gh Risk: 8			70.00									
ting at a buffet	6.20%	15.38%	26.44%	42.67%	2.94%	7.52%	12.64%	25.40%	1.37%	1.27%	1.50%	1.94%
orking out at a gym	6.20%	15.38%	26.44%	42.67%	2.94%	7.52%	12.64%	25.40%	1.37%	1.27%	1.50%	1.94%
ing to an amusement park	6.20%	15.38%	26.44%	42.67%	2,94%	7.52%	12.64%	25,40%	1.37%	1.27%	1.50%	1.94%
ing to a movie theater	6.20%	15.38%	26.44%	42.67%	2.94%	7.52%	12.64%	25.40%	1.37%	1.27%	1.50%	1.94%
ry High Risk: 9												
ending a large music concert	6.57%	16.32%	28.05%	45.26%	3.12%	7.97%	13.41%	26.94%	1.45%	1.34%	1.59%	2.05%
oing to a sports stadium	6.57%	16.32%	28.05%	45.26%	3.12%	7.97%	13.41%	26.94%	1.45%	1.34%	1.59%	2.05%
tending a religious service with 500-plus worshipers	6.57%	16.32%	28.05%	45.26%	3.12%	7.97%	13.41%	26.94%	1.45%	1.34%	1.59%	2.05%
tending a rengious service with 300-plus worshipers	6.57%	16.32%	28.05%	45.26%	3.12%	7.97%	13.41%	26.94%	1.45%	1.34%	1.59%	2.05%

Email: Alliuminate & (210) 684-4140

ctivities - General Risk & Ranking		Butte (No N	lask - No Distance)			Butte (Mask	c - Social Distance)		Butte (Mask - Social Dis	tance - Touchless (Reduce	Touches by Factor of 10)
ow Risk: 1	Low/Minimal Crowd	Moderate Crowd	Medium/Substantial Crowd	Highly Crowded	Low/Minimal Crowd	Moderate Crowd	Medium/Substantial Crowd	Highly Crowded	Low/Minimal Crowd	Moderate Crowd	Medium/Substantial Crowd	Highly Crowded
ening the mail	0.61%	4.03%	6.78%	9.19%	0.07%	0.47%	0.79%	1.07%	0.00%	0.01%	0.01%	0.01%
w Risk: 2							The same of					
etting restaurant takeout	0.86%	5.70%	9.59%	13.00%	0.10%	0.66%	1.12%	1.51%	0.00%	0.01%	0.01%	0.02%
mping gasoline	0.86%	5.70%	9.59%	13.00%	0.10%	0.66%	1.12%	1.51%	0.00%	0.01%	0.01%	0.02%
aying tennis	0.86%	5.70%	9.59%	13.00%	0.10%	0.66%	1.12%	1.51%	0.00%	0.01%	0.01%	0.02%
ping camping	0.86%	5.70%	9.59%	13.00%	0.10%	0.66%	1.12%	1.51%	0.00%	0.01%	0.01%	0.02%
w-Moderate Risk: 3				4								
ocery shopping	2.66%	4.24%	14.05%	27.83%	0.27%	3,58%	11.98%	20.15%	0.05%	0.64%	1.80%	2,13%
ing for a walk, run, or bike ride with others	1.05%	6.99%	11.75%	15.92%	0.12%	0.81%	1,37%	1.85%	0.00%	0.01%	0.02%	0.02%
aying golf	1.05%	6.99%	11.75%	15.92%	0.12%	0.81%	1.37%	1.85%	0.00%	0.01%	0.02%	0.02%
w-Moderate Risk: 4	110070	0.0070	1111 670	1010270	01.270	0.0170			0.007.	0.01.70	0.0270	0.0270
aying at a hotel for two nights	1.21%	8.07%	13.56%	18.39%	0.14%	0.94%	1.58%	2.14%	0.00%	0.00%	0.00%	0.00%
tting in a doctor's waiting room	1.21%	8.07%	13.56%	18.39%	0.14%	0.94%	1.58%	2.14%	0.00%	0.00%	0.00%	0.00%
ping to a library or museum	1.21%	8.07%	13.56%	18.39%	0.14%	0.94%	1.58%	2.14%	0.00%	0.00%	0.00%	0.00%
ting in a restaurant (outside)	1.21%	8.07%	13.56%	18.39%	0.14%	0.94%	1.58%	2.14%	0.00%	0.00%	0.00%	0.00%
alking in a busy downtown	1.21%	8.07%	13.56%	18.39%	0.14%	0.94%	1.58%	2.14%	0.00%	0.00%	0.00%	0.00%
pending an hour at a playground	1.21%	8.07%	13.56%	18.39%	0.14%	0.94%	1.58%	2.14%	0.00%	0.00%	0.00%	0.00%
oderate Risk: 5	1.21%	0.07%	13.30%	10.39%	0.14%	0.94%	1.30%	2.14%	0.00%	0.00%	0.00%	0.00%
	0.040/	0.400/	45.040/	00.000/	0.000/	0.050/	1.60%	2.69%	0.050/	0.440/	0.470/	0.470/
aving dinner at someone else's house	2.84%	9.48%	15.91%	26.66%	0.28%	0.95%			0.05%	0.14%	0.17%	0.17%
ending a backyard barbecue	2.75%	9.19%	15.46%	25.99%	0.05%	0.17%	0.28%	0.48%	0.01%	0.03%	0.03%	0.03%
ping to a beach	2.79%	9.33%	15.68%	26.32%	0.17%	0.56%	0.94%	1.58%	0.03%	0.08%	0.10%	0.10%
nopping at a mall	2.79%	9.33%	15.68%	26.32%	0.17%	0.56%	0.94%	1.58%	0.03%	0.08%	0.10%	0.10%
oderate Risk: 6												
	3.76%	12.46%	20.68%	33.50%	1.63%	5.46%	9.19%	20.94%	1.63%	1.38%	1.63%	2.21%
	3.00%	5.53%	10.64%	25.62%	0.49%	1.63%	2.75%	9.19%	0.49%	0.41%	0.49%	0.97%
	3.38%	9.00%	15.66%	29.56%	1.06%	3.55%	5.97%	15.06%	1.06%	0.90%	1.06%	1.59%
isiting an elderly relative or friend in their home	3.38%	9.00%	15.66%	29.56%	1.06%	3.55%	5.97%	15.06%	1.06%	0.90%	1.06%	1.59%
oderate-High Risk: 7												
ping to a hair salon or barbershop	4.27%	10.63%	18.36%	29.99%	2.02%	5.17%	8.70%	17.48%	0.94%	0.87%	1.03%	1.33%
ating in a restaurant (inside)	4.46%	8.02%	14.69%	24.26%	2.26%	4.50%	7.56%	12.72%	0.18%	0.30%	0.35%	0.35%
ttending a wedding or funeral	4.27%	10.63%	18.36%	29.99%	2.02%	5.17%	8.70%	17.48%	0.94%	0.87%	1.03%	1.33%
raveling by plane	4.27%	10.63%	18.36%	29.99%	2.02%	5.17%	8.70%	17.48%	0.94%	0.87%	1.03%	1.33%
aying basketball	4.27%	10.63%	18.36%	29.99%	2.02%	5.17%	8.70%	17.48%	0.94%	0.87%	1.03%	1.33%
aying football	4.27%	10.63%	18.36%	29.99%	2.02%	5.17%	8.70%	17.48%	0.94%	0.87%	1.03%	1.33%
ugging or shaking hands when greeting a friend	4.27%	10.63%	18.36%	29.99%	2.02%	5.17%	8.70%	17.48%	0.94%	0.87%	1.03%	1.33%
igh Risk: 8												
ating at a buffet	4.56%	11.37%	19.63%	32.06%	2.16%	5.53%	9.30%	18.68%	1.00%	0.93%	1.10%	1.42%
orking out at a gym	4.56%	11.37%	19.63%	32.06%	2.16%	5.53%	9.30%	18.68%	1.00%	0.93%	1.10%	1.42%
ing to an amusement park	4.56%	11.37%	19.63%	32.06%	2.16%	5.53%	9.30%	18.68%	1.00%	0.93%	1.10%	1.42%
ing to a movie theater	4.56%	11.37%	19.63%	32.06%	2.16%	5.53%	9.30%	18.68%	1.00%	0.93%	1.10%	1.42%
ery High Risk: 9												
tending a large music concert	4.84%	12.05%	20.82%	34.01%	2,29%	5.86%	9.86%	19.82%	1.07%	0.99%	1.17%	1.51%
oing to a sports stadium	4.84%	12.05%	20.82%	34.01%	2.29%	5.86%	9.86%	19.82%	1.07%	0.99%	1.17%	1.51%
ttending a religious service with 500-plus worshipers	4.84%	12.05%	20.82%	34.01%	2.29%	5.86%	9.86%	19.82%	1.07%	0.99%	1.17%	1.51%
oing to a bar	4.84%	12.05%	20.82%	34.01%	2.29%	5.86%	9.86%	19.82%	1.07%	0.99%	1.17%	1.51%





Most indoor business operations are open with modifications.

Source: California Public Health



California – Risk Tiers (11-12-2020)

https://www.ailluminate.com

vities - General Risk & Ranking			Mask - No Distance)				sk - Social Distance)					ce Touches by Factor of 10)
Risk: 1	Low/Minimal Crowd	Moderate Crowd	Medium/Substantial Crowd	Highly Crowded	Low/Minimal Crowd	Moderate Crowd	Medium/Substantial Crowd	Highly Crowded	Low/Minimal Crowd	Moderate Crowd	Medium/Substantial Crowd	Highly Crowded
ning the mail	0.31%	2.06%	3.46%	4.69%	0.04%	0.24%	0.40%	0.55%	0.00%	0.00%	0.01%	0.01%
/ Risk: 2						100	THE CONTRACT					
tting restaurant takeout	0.44%	2.91%	4.89%	6.63%	0.05%	0.34%	0.57%	0.77%	0.00%	0.00%	0.01%	0.01%
mping gasoline	0.44%	2.91%	4.89%	6.63%	0.05%	0.34%	0.57%	0.77%	0.00%	0.00%	0.01%	0.01%
lying tennis	0.44%	2.91%	4.89%	6.63%	0.05%	0.34%	0.57%	0.77%	0.00%	0.00%	0.01%	0.01%
ping camping	0.44%	2.91%	4.89%	6.63%	0.05%	0.34%	0.57%	0.77%	0.00%	0.00%	0.01%	0.01%
w-Moderate Risk: 3												
ocery shopping	1.36%	2.17%	7.21%	14.58%	0.14%	1.83%	6.11%	10.28%	0.02%	0.32%	0.92%	1.09%
ing for a walk, run, or bike ride with others	0.54%	3.56%	5.99%	8.12%	0.06%	0.41%	0.70%	0.94%	0.00%	0.01%	0.01%	0.01%
ying golf	0.54%	3.56%	5.99%	8.12%	0.06%	0.41%	0.70%	0.94%	0.00%	0.01%	0.01%	0.01%
v-Moderate Risk: 4					A		700					
ring at a hotel for two nights	0.62%	4.11%	6.92%	9.37%	0.10%	0.68%	1.14%	1.54%	0.00%	0.00%	0.00%	0.00%
ing in a doctor's waiting room	0.62%	4.11%	6.92%	9.37%	0.10%	0.68%	1.14%	1.54%	0.00%	0.00%	0.00%	0.00%
ing to a library or museum	0.62%	4.11%	6.92%	9.37%	0.10%	0.68%	1.14%	1.54%	0.00%	0.00%	0.00%	0.00%
ting in a restaurant (outside)	0.62%	4.11%	6.92%	9.37%	0.10%	0.68%	1.14%	1.54%	0.00%	0.00%	0.00%	0.00%
lking in a busy downtown	0.62%	4.11%	6.92%	9.37%	0.10%	0.68%	1.14%	1.54%	0.00%	0.00%	0.00%	0.00%
ending an hour at a playground	0.62%	4.11%	6.92%	9.37%	0.10%	0.68%	1.14%	1.54%	0.00%	0.00%	0.00%	0.00%
derate Risk: 5	0.0270	41170	0.0270	0.01 /0	0.1070	0.0070	111770	1.0470	0.0070	0.0070	0.0070	0.0070
ving dinner at someone else's house	1.45%	4.84%	8.13%	13.64%	0.14%	0.48%	0.81%	1.37%	0.03%	0.07%	0.09%	0.09%
ending a backyard barbecue	1.40%	4.69%	7.88%	13.25%	0.03%	0.09%	0.15%	0.24%	0.00%	0.01%	0.02%	0.02%
ng to a beach	1.42%	4.76%	8.00%	13.45%	0.09%	0.29%	0.48%	0.81%	0.02%	0.04%	0.05%	0.05%
	1.42%	4.76%	8.00%	13.45%	0.09%	0.29%	0.48%	0.81%	0.02%	0.04%	0.05%	0.05%
opping at a mall derate Risk: 6	1.4270	4.70%	0.00%	13.43%	0.09%	0.29%	0.40%	0.0176	0.0276	0.04%	0.03%	0.00%
	4.000/	0.400/	40.000/	47.000/	0.000/	0.700/	4.000/	40.000/	0.000/	0.700/	0.000/	4.400/
	1.92%	6.40%	10.69%	17.66%	0.83%	2.78%	4.68%	10.68%	0.83%	0.70%	0.83%	1.13%
king a week in an office building	1.53%	2.83%	5.44%	13.27%	0.25%	0.83%	1.40%	4.68%	0.25%	0.21%	0.25%	0.50%
	1.73%	4.61%	8.07%	15.46%	0.54%	1.81%	3.04%	7.68%	0.54%	0.46%	0.54%	0.81%
ting an elderly relative or friend in their home	1.73%	4.61%	8.07%	15.46%	0.54%	1.81%	3.04%	7.68%	0.54%	0.46%	0.54%	0.81%
derate-High Risk: 7												
ng to a hair salon or barbershop	2.18%	5.45%	9.48%	15.72%	1.03%	2.64%	4.43%	8.91%	0.48%	0.44%	0.53%	0.68%
ng in a restaurant (inside)	2.28%	4.10%	7.56%	12.61%	1.15%	2.29%	3.86%	6.48%	0.09%	0.15%	0.18%	0.18%
ending a wedding or funeral	2.18%	5.45%	9.48%	15.72%	1.03%	2.64%	4.43%	8.91%	0.48%	0.44%	0.53%	0.68%
veling by plane	2.18%	5.45%	9.48%	15.72%	1.03%	2.64%	4.43%	8.91%	0.48%	0.44%	0.53%	0.68%
ying basketball	2.18%	5.45%	9.48%	15.72%	1.03%	2.64%	4.43%	8.91%	0.48%	0.44%	0.53%	0.68%
ying football	2.18%	5.45%	9.48%	15.72%	1.03%	2.64%	4.43%	8.91%	0.48%	0.44%	0.53%	0.68%
gging or shaking hands when greeting a friend	2.18%	5.45%	9.48%	15.72%	1.03%	2.64%	4.43%	8.91%	0.48%	0.44%	0.53%	0.68%
h Risk: 8												
ing at a buffet	2.33%	5.83%	10.13%	16.80%	1.10%	2.82%	4.74%	9.53%	0.51%	0.48%	0.56%	0.73%
king out at a gym	2.33%	5.83%	10.13%	16.80%	1.10%	2.82%	4.74%	9.53%	0.51%	0.48%	0.56%	0.73%
ng to an amusement park	2.33%	5.83%	10.13%	16.80%	1.10%	2.82%	4.74%	9.53%	0.51%	0.48%	0.56%	0.73%
ng to a movie theater	2.33%	5.83%	10.13%	16.80%	1.10%	2.82%	4.74%	9.53%	0.51%	0.48%	0.56%	0.73%
y High Risk: 9												
ending a large music concert	2.47%	6.18%	10.75%	17.82%	1,17%	2.99%	5.03%	10.10%	0.54%	0.50%	0.60%	0,77%
ng to a sports stadium	2.47%	6.18%	10.75%	17.82%	1.17%	2.99%	5.03%	10.10%	0.54%	0.50%	0.60%	0.77%
ending a religious service with 500-plus worshipers	2.47%	6.18%	10.75%	17.82%	1.17%	2.99%	5.03%	10.10%	0.54%	0.50%	0.60%	0.77%
oing to a bar	2.47%	6.18%	10.75%	17.82%	1.17%	2.99%	5.03%	10.10%	0.54%	0.50%	0.60%	0.77%

https://www.ailluminate.com

AilluminateX@ailluminate.com

Activities - General Risk & Ranking		Colusa (No	Mask - No Distance)			Colusa (Mas	k - Social Distance)		Colusa	(Mask - Social Di	stance - Touchless (Reduce	Touches by Factor of 10)
ow Risk: 1	Low/Minimal Crowd	Moderate Crowd	Medium/Substantial Crowd	Highly Crowded	Low/Minimal Crowd	Moderate Crowd	Medium/Substantial Crowd	Highly Crowded	Low/Minimal Crowd	Moderate Crowd	Medium/Substantial Crowd	Highly Crowded
pening the mail	0.69%	4.60%	7.73%	10.48%	0.08%	0.53%	0.90%	1.22%	0.00%	0.01%	0.01%	0.01%
w Risk: 2					- 1							
etting restaurant takeout	0.98%	6.50%	10.93%	14.82%	0.11%	0.76%	1.27%	1.72%	0.00%	0.01%	0.01%	0.02%
Imping gasoline	0.98%	6.50%	10.93%	14.82%	0.11%	0.76%	1.27%	1.72%	0.00%	0.01%	0.01%	0.02%
aying tennis	0.98%	6.50%	10.93%	14.82%	0.11%	0.76%	1.27%	1.72%	0.00%	0.01%	0.01%	0.02%
ping camping	0.98%	6,50%	10.93%	14.82%	0.11%	0.76%	1.27%	1.72%	0.00%	0.01%	0.01%	0.02%
ow-Moderate Risk: 3												
rocery shopping	3.03%	4.83%	15.97%	31.41%	0.30%	4.08%	13.66%	22.97%	0.05%	0.73%	2.05%	2,43%
ping for a walk, run, or bike ride with others	1.20%	7.96%	13.39%	18.15%	0.14%	0.93%	1.56%	2.11%	0.00%	0.01%	0.02%	0.02%
aying golf	1.20%	7.96%	13.39%	18.15%	0.14%	0.93%	1.56%	2.11%	0.00%	0.01%	0.02%	0.02%
bw-Moderate Risk: 4	1.2070	1.0070	10.0070	10.1070	0.1470	0.0070	110070	2.1170	0.0070	0.0176	0.0270	0.0270
aying at a hotel for two nights	1.38%	9.19%	15.46%	20.95%	0.16%	1.07%	1.80%	2.44%	0.00%	0.00%	0.00%	0.00%
itting in a doctor's waiting room	1.38%	9.19%	15.46%	20.95%	0.16%	1.07%	1.80%	2.44%	0.00%	0.00%	0.00%	0.00%
	1.38%	9.19%	15.46%	20.95%	0.16%	1.07%	1.80%	2.44%	0.00%	0.00%	0.00%	0.00%
oing to a library or museum			15.46%		0.16%	1 11		2.44%		0.00%	0.00%	
ating in a restaurant (outside)	1.38%	9.19%		20.95%		1.07%	1.80%		0.00%			0.00%
/alking in a busy downtown	1.38%	9.19%	15.46%	20.95%	0.16%	1.07%	1.80%	2.44%	0.00%	0.00%	0.00%	0.00%
pending an hour at a playground	1.38%	9.19%	15.46%	20.95%	0.16%	1.07%	1.80%	2.44%	0.00%	0.00%	0.00%	0.00%
oderate Risk: 5	0.000/	40.000/	40.400/	00.040/	0.000/	4.000/	4.000/	0.000/	0.000/	0.400/	0.400/	0.400/
aving dinner at someone else's house	3.23%	10.80%	18.12%	30.34%	0.32%	1.08%	1.82%	3.06%	0.06%	0.16%	0.19%	0.19%
ttending a backyard barbecue	3.13%	10.48%	17.61%	29.61%	0.06%	0.19%	0.32%	0.55%	0.01%	0.03%	0.04%	0.04%
oing to a beach	3.18%	10.64%	17.87%	29.97%	0.19%	0.64%	1.07%	1.80%	0.03%	0.10%	0.11%	0.11%
hopping at a mall	3.18%	10.64%	17.87%	29.97%	0.19%	0.64%	1.07%	1.80%	0.03%	0.10%	0.11%	0.11%
oderate Risk: 6												
	4.29%	14.16%	23.45%	37.72%	1.86%	6.22%	10.47%	23.86%	1.86%	1.57%	1.86%	2.52%
orking a week in an office building	3.42%	6.30%	12.11%	29.03%	0.56%	1.86%	3.13%	10.47%	0.56%	0.47%	0.56%	1.11%
	3.85%	10.23%	17.78%	33.37%	1.21%	4.04%	6.80%	17.17%	1.21%	1.02%	1.21%	1.82%
	3.85%	10.23%	17.78%	33.37%	1.21%	4.04%	6.80%	17.17%	1.21%	1.02%	1.21%	1.82%
oderate-High Risk: 7												
oing to a hair salon or barbershop	4.86%	12.09%	20.84%	33.84%	2.30%	5.89%	9.91%	19.92%	1.07%	0.99%	1.17%	1.52%
ating in a restaurant (inside)	5.07%	9.12%	16.68%	27.45%	2.58%	5.12%	8.62%	14.49%	0.20%	0.34%	0.40%	0.40%
ttending a wedding or funeral	4.86%	12.09%	20.84%	33.84%	2.30%	5.89%	9.91%	19.92%	1.07%	0.99%	1.17%	1.52%
raveling by plane	4.86%	12.09%	20.84%	33.84%	2.30%	5.89%	9.91%	19.92%	1.07%	0.99%	1.17%	1.52%
laying basketball	4.86%	12.09%	20.84%	33.84%	2.30%	5.89%	9.91%	19.92%	1.07%	0.99%	1.17%	1.52%
laying football	4.86%	12.09%	20.84%	33.84%	2.30%	5.89%	9.91%	19.92%	1.07%	0.99%	1.17%	1.52%
ugging or shaking hands when greeting a friend	4.86%	12.09%	20.84%	33.84%	2.30%	5.89%	9.91%	19.92%	1.07%	0.99%	1.17%	1.52%
igh Risk: 8			100				N. Committee					
ating at a buffet	5.20%	12.92%	22.28%	36.18%	2.46%	6.30%	10.60%	21.29%	1.15%	1.06%	1.26%	1.62%
orking out at a gym	5.20%	12.92%	22.28%	36.18%	2.46%	6.30%	10.60%	21.29%	1.15%	1.06%	1.26%	1.62%
ping to an amusement park	5.20%	12.92%	22.28%	36.18%	2.46%	6.30%	10.60%	21.29%	1.15%	1.06%	1.26%	1.62%
ping to a movie theater	5.20%	12.92%	22.28%	36.18%	2.46%	6.30%	10.60%	21.29%	1.15%	1.06%	1.26%	1.62%
ery High Risk: 9	3.20/0	12.02/0	LL.LU/0	30.1078	2.70/0	0.3070	10.0070	Z1.ZJ/0	1.1370	1.0076	1.20 /0	1.0270
tending a large music concert	5.51%	13.71%	23.63%	38.37%	2.61%	6.68%	11.24%	22.58%	1.21%	1.13%	1.33%	1.72%
oing to a sports stadium	5.51%	13.71%	23.63%		2.61%	6.68%	11.24%	22.58%		1.13%	1.33%	1.72%
ů .				38.37%					1.21%			
ttending a religious service with 500-plus worshipers	5.51%	13.71%	23.63%	38.37%	2.61%	6.68%	11.24%	22.58%	1.21%	1.13%	1.33%	1.72%
Going to a bar	5.51%	13.71%	23.63%	38.37%	2.61%	6.68%	11.24%	22.58%	1.21%	1.13%	1.33%	1.72%

Email: AilluminateX@ailluminate.com | Phone: (510) 684-4140

SUBSTANTIAL



Some non-essential indoor business operations are closed.

Source: California Public Health



California – Risk Tiers (11-12-2020)

https://www.ailluminate.co

Activities - General Risk & Ranking	Del Norte (No Mask - No Distance) Del Norte (Mask - Social Distance)						Del Norte (Mask - Social Distance - Touchless (Reduce Touches by Factor of 10)						
Low Risk: 1	Low/Minimal Crowd	Moderate Crowd	Medium/Substantial Crowd	Highly Crowded	Lo	w/Minimal Crowd	Moderate Crowd	Medium/Substantial Crowd	Highly Crowded	Low/Minimal Crowd	Moderate Crowd	Medium/Substantial Crowd	Highly Crowded
Opening the mail	0.52%	3.44%	5.79%	7.85%		0.06%	0.40%	0.67%	0.91%	0.00%	0.01%	0.01%	0.01%
Low Risk: 2													
Getting restaurant takeout	0.73%	4.87%	8.19%	11.10%		0.09%	0.57%	0.95%	1.29%	0.00%	0.01%	0.01%	0.02%
Pumping gasoline	0.73%	4.87%	8.19%	11.10%		0.09%	0.57%	0.95%	1.29%	0.00%	0.01%	0.01%	0.02%
Playing tennis	0.73%	4.87%	8.19%	11.10%		0.09%	0.57%	0.95%	1.29%	0.00%	0.01%	0.01%	0.02%
Going camping	0.73%	4.87%	8.19%	11.10%		0.09%	0.57%	0.95%	1.29%	0.00%	0.01%	0.01%	0.02%
Low-Moderate Risk: 3													
Grocery shopping	2.27%	3.63%	12.03%	24.00%		0.23%	3.06%	10.24%	17.22%	0.04%	0.54%	1.54%	1.82%
Going for a walk, run, or bike ride with others	0.90%	5.97%	10.03%	13.60%		0.10%	0.69%	1.17%	1.58%	0.00%	0.01%	0.01%	0.02%
Playing golf	0.90%	5.97%	10.03%	13.60%	-	0.10%	0.69%	1.17%	1.58%	0.00%	0.01%	0.01%	0.02%
Low-Moderate Risk: 4					-			7.70					
Staying at a hotel for two nights	1.04%	6.89%	11,59%	15.70%		0.12%	0.80%	1.35%	1.83%	0.00%	0.00%	0.00%	0.00%
Sitting in a doctor's waiting room	1.04%	6.89%	11.59%	15.70%		0.12%	0.80%	1.35%	1.83%	0.00%	0.00%	0.00%	0.00%
Going to a library or museum	1.04%	6.89%	11.59%	15.70%		0.12%	0.80%	1.35%	1.83%	0.00%	0.00%	0.00%	0.00%
Eating in a restaurant (outside)	1.04%	6.89%	11.59%	15.70%		0.12%	0.80%	1.35%	1.83%	0.00%	0.00%	0.00%	0.00%
Walking in a busy downtown	1.04%	6.89%	11.59%	15.70%		0.12%	0.80%	1.35%	1.83%	0.00%	0.00%	0.00%	0.00%
Spending an hour at a playground	1.04%	6.89%	11.59%	15.70%		0.12%	0.80%	1.35%	1.83%	0.00%	0.00%	0.00%	0.00%
Moderate Risk: 5	1.0470	0.0070	11.00/0	10.1070		J.12./0	0.0076	1.0070	110070	0.0070	0.0070	0.0070	0.0076
Having dinner at someone else's house	2.42%	8.10%	13.60%	22.80%		0.24%	0.81%	1.36%	2,29%	0.04%	0.12%	0.14%	0.15%
Attending a backyard barbecue	2.35%	7.85%	13.20%	22.20%		0.04%	0.14%	0.24%	0.41%	0.01%	0.02%	0.03%	0.03%
Going to a beach	2.39%	7.97%	13.40%	22.50%		0.14%	0.48%	0.80%	1.35%	0.03%	0.07%	0.09%	0.09%
Shopping at a mall	2.39%	7.97%	13.40%	22.50%		0.14%	0.48%	0.80%	1.35%	0.03%	0.07%	0.09%	0.09%
Moderate Risk: 6	2.0070	1.01 /0	10.4070	22.0070		0.1470	0.4070	0.0070	1.0070	0.0070	0.01 /0	0.0070	0.0076
Sending kids to school, camp, or day care	3.22%	10.67%	17.75%	28.95%		1.40%	4.67%	7.85%	17.89%	1.40%	1.18%	1.40%	1.89%
Working a week in an office building	2.57%	4.73%	9.10%	22.00%		0.42%	1.40%	2.35%	7.85%	0.42%	0.35%	0.42%	0.83%
Swimming in a public pool	2.89%	7.70%	13.43%	25.48%		0.91%	3.03%	5.10%	12.87%	0.91%	0.77%	0.91%	1.36%
Visiting an elderly relative or friend in their home	2.89%	7.70%	13.43%	25.48%		0.91%	3.03%	5.10%	12.87%	0.91%	0.77%	0.91%	1.36%
Moderate-High Risk: 7	2.0070	1.1070	10.40 //	20.4070		0.0170	0.0076	0.1070	12.01 /0	0.0170	0.1170	0.0170	1.00%
Going to a hair salon or barbershop	3.65%	9.10%	15.75%	25.87%		1.73%	4.42%	7.43%	14.93%	0.80%	0.74%	0.88%	1.14%
Eating in a restaurant (inside)	3.81%	6.86%	12.59%	20.86%		1.93%	3.84%	6.46%	10.86%	0.15%	0.25%	0.30%	0.30%
Attending a wedding or funeral	3.65%	9.10%	15.75%	25.87%		1.73%	4.42%	7.43%	14.93%	0.80%	0.74%	0.88%	1.14%
Traveling by plane	3.65%	9.10%	15.75%	25.87%		1.73%	4.42%	7.43%	14.93%	0.80%	0.74%	0.88%	1.14%
Playing basketball	3.65%	9.10%	15.75%	25.87%		1.73%	4.42%	7.43%	14.93%	0.80%	0.74%	0.88%	1.14%
Playing football	3.65%	9.10%	15.75%	25.87%		1.73%	4.42%	7.43%	14.93%	0.80%	0.74%	0.88%	1.14%
Hugging or shaking hands when greeting a friend	3.65%	9.10%	15.75%	25.87%		1.73%	4.42%	7.43%	14.93%	0.80%	0.74%	0.88%	1.14%
High Risk: 8								X					
Eating at a buffet	3.90%	9.73%	16.84%	27.65%		1.85%	4.72%	7.94%	15.96%	0.86%	0.80%	0.94%	1.22%
Working out at a gym	3.90%	9.73%	16.84%	27.65%		1.85%	4.72%	7.94%	15.96%	0.86%	0.80%	0.94%	1.22%
Going to an amusement park	3.90%	9.73%	16.84%	27.65%		1.85%	4.72%	7.94%	15.96%	0.86%	0.80%	0.94%	1.22%
Going to a movie theater	3.90%	9.73%	16.84%	27.65%		1.85%	4.72%	7.94%	15.96%	0.86%	0.80%	0.94%	1.22%
Very High Risk: 9												P-	132.13
Attending a large music concert	4.14%	10.32%	17.86%	29.33%		1.96%	5.01%	8.42%	16.93%	0.91%	0.84%	1.00%	1.29%
Going to a sports stadium	4.14%	10.32%	17.86%	29.33%		1.96%	5.01%	8.42%	16.93%	0.91%	0.84%	1.00%	1.29%
Attending a religious service with 500-plus worshipers	4.14%	10.32%	17.86%	29.33%		1.96%	5.01%	8.42%	16.93%	0.91%	0.84%	1.00%	1.29%
Going to a bar	4.14%	10.32%	17.86%	29.33%		1.96%	5.01%	8.42%	16.93%	0.91%	0.84%	1.00%	1.29%
			1.00%			0.4.4.		0,0	10.0070		0.0.,0	1.00,0	1,20,70

Activities - General Risk & Ranking			El Dorado (No	Mask - No Distance)			El Dorado (Ma	sk - Social Distance)		El Dorad	lo (Mask - Social D	Distance - Touchless (Redu	ce Touches by Factor of 10)
Low Risk: 1	Low/Mini	imal Crowd	Moderate Crowd	Medium/Substantial Crowd	Highly Crowded	Low/Minimal Crowd	Moderate Crowd	Medium/Substantial Crowd	Highly Crowded	Low/Minimal Crowd	Moderate Crowd	Medium/Substantial Crowd	Highly Crowded
Opening the mail	0.5	58%	3.87%	6.51%	8.83%	0.07%	0.45%	0.76%	1.03%	0.00%	0.01%	0.01%	0.01%
Low Risk: 2						- 1							
Getting restaurant takeout	0.8	82%	5.48%	9.21%	12.48%	0.10%	0.64%	1.07%	1.45%	0.00%	0.01%	0.01%	0.02%
Pumping gasoline	_	82%	5.48%	9.21%	12.48%	0.10%	0.64%	1.07%	1.45%	0.00%	0.01%	0.01%	0.02%
Playing tennis	_	82%	5.48%	9.21%	12.48%	0.10%	0.64%	1.07%	1.45%	0.00%	0.01%	0.01%	0.02%
Going camping		82%	5.48%	9,21%	12.48%	0.10%	0.64%	1.07%	1.45%	0.00%	0.01%	0.01%	0.02%
Low-Moderate Risk: 3	0.0	OZ /0	3.4070	J.Z 1 /0	12.4070	0.1070	0.0470	1.07 /0	1.4370	0.0070	0.0170	0.0170	0.0270
Grocery shopping	21	56%	4.07%	13.50%	26.79%	0.26%	3.44%	11.51%	19.35%	0.05%	0.61%	1.73%	2.05%
Going for a walk, run, or bike ride with others		01%	6.71%	11.28%	15.29%	0.12%	0.78%	1.31%	1.78%	0.00%	0.01%	0.02%	0.02%
Playing golf	_	01%	6.71%	11.28%	15.29%	0.12%	0.78%	1.31%	1.78%	0.00%	0.01%	0.02%	0.02%
Low-Moderate Risk: 4		0170	0.7 1 /0	11.20/0	13.2370	0.1270	0.7070	1.51 /0	1.70/0	0.0070	0.0170	0.02 /0	0.0270
Staying at a hotel for two nights	4 -	16%	7.74%	13.02%	17.65%	0.14%	0.90%	1.52%	2.05%	0.00%	0.00%	0.00%	0.00%
Sitting in a doctor's waiting room		16%	7.74%	13.02%	17.65%	0.14%	0.90%	1.52%	2.05%	0.00%	0.00%	0.00%	0.00%
	_	16%	7.74%	13.02%	17.65%	0.14%	0.90%	1.52%	2.05%	0.00%	0.00%	0.00%	0.00%
Going to a library or museum Eating in a restaurant (outside)		16%	7.74%	13.02%	17.65%	0.14%	0.90%	1.52%	2.05%	0.00%	0.00%	0.00%	0.00%
-	_	16%	7.74%	13.02%	17.65%	0.14%	0.90%	1.52%	2.05%	0.00%	0.00%	0.00%	0.00%
Walking in a busy downtown Spending an hour at a playground		16%	7.74%	13.02%	17.65%	0.14%	0.90%	1.52%	2.05%	0.00%	0.00%	0.00%	0.00%
	1.	1070	1.1470	13.02%	17.00%	U. 1476	0.90%	1.3276	2.03%	0.00%	0.00%	0.0076	0.00%
Moderate Risk: 5	0.	700/	0.400/	45.000/	05.000/	0.070/	0.040/	4 500/	0.500/	0.050/	0.4.40/	0.400/	0.409/
Having dinner at someone else's house		72%	9.10%	15.28%	25.60%	0.27%	0.91%	1.53%	2.58%	0.05%	0.14%	0.16%	0.16%
Attending a backyard barbecue		64%	8.83%	14.84%	24.95%	0.05%	0.16%	0.27%	0.46%	0.01%	0.02%	0.03%	0.03%
Going to a beach		68% 68%	8.96%	15.06%	25.28%	0.16%	0.54%	0.90%	1.52% 1.52%	0.03%	0.08%	0.10%	0.10%
Shopping at a mall	2.0	68%	8.96%	15.06%	25.28%	0.16%	0.54%	0.90%	1.52%	0.03%	0.08%	0.10%	0.10%
Moderate Risk: 6	0.4	040/	44.070/	40.000/	00.070/	4.570/	F 0.40/	0.000/	00.400/	4 570/	4.000/	4 570/	0.400/
Sending kids to school, camp, or day care		61%	11.97%	19.88%	32.27%	1.57%	5.24%	8.82%	20.10%	1.57%	1.33%	1.57%	2.13%
Working a week in an office building		88%	5.31%	10.22%	24.63%	0.47%	1.57%	2.64%	8.82%	0.47%	0.40%	0.47%	0.93%
Swimming in a public pool		25%	8.64%	15.05%	28.45%	1.02%	3.41%	5.73%	14.46%	1.02%	0.86%	1.02%	1.53%
Visiting an elderly relative or friend in their home	3.1	25%	8.64%	15.05%	28.45%	1.02%	3.41%	5.73%	14.46%	1.02%	0.86%	1.02%	1.53%
Moderate-High Risk: 7		400/	10.040/	47.050/	00.070/	4.040/	4.000/	0.050/	40 700/	0.000/	0.040/	0.000/	1000/
Going to a hair salon or barbershop		10%	10.21%	17.65%	28.87%	1.94%	4.96%	8.35%	16.78%	0.90%	0.84%	0.99%	1.28%
Eating in a restaurant (inside)		28%	7.70%	14.11%	23.33%	2.17%	4.32%	7.26%	12.21%	0.17%	0.28%	0.34%	0.34%
Attending a wedding or funeral		10%	10.21%	17.65%	28.87%	1.94%	4.96%	8.35%	16.78%	0.90%	0.84%	0.99%	1.28%
Traveling by plane		10%	10.21%	17.65%	28.87%	1.94%	4.96%	8.35%	16.78%	0.90%	0.84%	0.99%	1.28%
Playing basketball		10%	10.21%	17.65%	28.87%	1.94%	4.96%	8.35%	16.78%	0.90%	0.84%	0.99%	1.28%
Playing football		10%	10.21%	17.65%	28.87%	1.94%	4.96%	8.35%	16.78%	0.90%	0.84%	0.99%	1.28%
Hugging or shaking hands when greeting a friend	4.	10%	10.21%	17.65%	28.87%	1.94%	4.96%	8.35%	16.78%	0.90%	0.84%	0.99%	1.28%
High Risk: 8		000/	40.000/	40.070/	00.070/	0.000	E 040/	0.000/	47.040/	0.000	0.000/	4.000/	4.0774
Eating at a buffet		38%	10.92%	18.87%	30.87%	2.08%	5.31%	8.93%	17.94%	0.96%	0.89%	1.06%	1.37%
Working out at a gym		38%	10.92%	18.87%	30.87%	2.08%	5.31%	8.93%	17.94%	0.96%	0.89%	1.06%	1.37%
Going to an amusement park		38%	10.92%	18.87%	30.87%	2.08%	5.31%	8.93%	17.94%	0.96%	0.89%	1.06%	1.37%
Going to a movie theater	4.:	38%	10.92%	18.87%	30.87%	2.08%	5.31%	8.93%	17.94%	0.96%	0.89%	1.06%	1.37%
Very High Risk: 9													
Attending a large music concert		65%	11.58%	20.02%	32.74%	2.20%	5.63%	9.47%	19.03%	1.02%	0.95%	1.12%	1.45%
Going to a sports stadium		65%	11.58%	20.02%	32.74%	2.20%	5.63%	9.47%	19.03%	1.02%	0.95%	1.12%	1.45%
Attending a religious service with 500-plus worshipers		65%	11.58%	20.02%	32.74%	2.20%	5.63%	9.47%	19.03%	1.02%	0.95%	1.12%	1.45%
Going to a bar	4.0	65%	11.58%	20.02%	32.74%	2.20%	5.63%	9.47%	19.03%	1.02%	0.95%	1.12%	1.45%
Fara : A : II as : as I			11.00/0	20.02 %		\\		J.71 /0	13.0370	1.02/0	'	1.12/0	1.43/6

Activities - General Risk & Ranking		Fresno (No Mask - No Distance)				Fresno (Mask - Social Distance)				Fresno (Mask - Social Distance - Touchless (Reduce Touches by Factor of 10)			
ow Risk: 1	Low/Minimal Crowd	Moderate Crowd	Medium/Substantial Crowd	Highly Crowded	Low/Minimal Crowd	Moderate Crowd	Medium/Substantial Crowd	Highly Crowded		Low/Minimal Crowd	Moderate Crowd	Medium/Substantial Crowd	Highly Crowded
Opening the mail	0.93%	6.19%	10.41%	14.10%	0.11%	0.72%	1.21%	1.64%		0.00%	0.01%	0.01%	0.02%
ow Risk: 2					- 1	100	The same of						
Getting restaurant takeout	1.32%	8.75%	14.72%	19.95%	0.15%	1.02%	1.71%	2.32%		0.00%	0.01%	0.02%	0.03%
Pumping gasoline	1.32%	8.75%	14.72%	19.95%	0.15%	1.02%	1.71%	2.32%		0.00%	0.01%	0.02%	0.03%
Playing tennis	1.32%	8.75%	14.72%	19.95%	0.15%	1.02%	1.71%	2.32%		0.00%	0.01%	0.02%	0.03%
Going camping	1.32%	8.75%	14.72%	19.95%	0.15%	1.02%	1.71%	2.32%		0.00%	0.01%	0.02%	0.03%
.ow-Moderate Risk: 3													
Frocery shopping	4.08%	6.50%	21.37%	41.28%	0.41%	5.50%	18.39%	30.92%		0.07%	0.98%	2.77%	3.27%
Going for a walk, run, or bike ride with others	1.61%	10.72%	18.02%	24.43%	0.19%	1.25%	2.10%	2.84%		0.00%	0.01%	0.02%	0.03%
Playing golf	1.61%	10.72%	18.02%	24.43%	0.19%	1.25%	2.10%	2.84%		0.00%	0.01%	0.02%	0.03%
ow-Moderate Risk: 4													
taying at a hotel for two nights	1.86%	12.37%	20.81%	28.21%	0.18%	1.18%	1.98%	2.68%		0.00%	0.00%	0.00%	0.00%
itting in a doctor's waiting room	1.86%	12.37%	20.81%	28.21%	0.18%	1.18%	1.98%	2.68%		0.00%	0.00%	0.00%	0.00%
Going to a library or museum	1.86%	12.37%	20.81%	28.21%	0.18%	1.18%	1.98%	2.68%	-	0.00%	0.00%	0.00%	0.00%
ating in a restaurant (outside)	1.86%	12.37%	20.81%	28.21%	0.18%	1.18%	1.98%	2.68%		0.00%	0.00%	0.00%	0.00%
Valking in a busy downtown	1.86%	12.37%	20.81%	28.21%	0.18%	1.18%	1.98%	2.68%		0.00%	0.00%	0.00%	0.00%
Spending an hour at a playground	1.86%	12.37%	20.81%	28.21%	0.18%	1.18%	1.98%	2.68%		0.00%	0.00%	0.00%	0.00%
loderate Risk: 5													
laving dinner at someone else's house	4.35%	14.52%	24.35%	40.70%	0.44%	1.46%	2.45%	4.12%		0.08%	0.22%	0.26%	0.26%
ttending a backyard barbecue	4.22%	14.10%	23.71%	39.85%	0.08%	0.26%	0.44%	0.73%		0.01%	0.04%	0.05%	0.05%
Going to a beach	4.29%	14.31%	24.03%	40.27%	0.26%	0.86%	1.44%	2.43%		0.05%	0.13%	0.15%	0.15%
Shopping at a mall	4.29%	14.31%	24.03%	40.27%	0.26%	0.86%	1.44%	2.43%		0.05%	0.13%	0.15%	0.15%
loderate Risk: 6													
Sending kids to school, camp, or day care	5.77%	18.95%	31.17%	49.28%	2.51%	8.38%	14.09%	32.13%		2.51%	2.12%	2.51%	3.40%
Vorking a week in an office building	4.61%	8.47%	16.26%	38.53%	0.75%	2.51%	4.22%	14.09%	1	0.75%	0.63%	0.75%	1.49%
	5.19%	13.71%	23.72%	43.91%	1.63%	5.44%	9.15%	23.11%		1.63%	1.38%	1.63%	2.44%
isiting an elderly relative or friend in their home	5.19%	13.71%	23.72%	43.91%	1.63%	5.44%	9.15%	23.11%		1.63%	1.38%	1.63%	2.44%
loderate-High Risk: 7													
Going to a hair salon or barbershop	6.54%	16.19%	27.75%	44.45%	3.10%	7.93%	13.34%	26.81%		1.44%	1.34%	1.58%	2.04%
ating in a restaurant (inside)	6.82%	12.23%	22.27%	36.32%	3.47%	6.90%	11.60%	19.51%		0.27%	0.46%	0.54%	0.54%
Attending a wedding or funeral	6.54%	16.19%	27.75%	44.45%	3.10%	7.93%	13.34%	26.81%		1.44%	1.34%	1.58%	2.04%
raveling by plane	6.54%	16.19%	27.75%	44.45%	3.10%	7.93%	13.34%	26.81%		1.44%	1.34%	1.58%	2.04%
Playing basketball	6.54%	16.19%	27.75%	44.45%	3.10%	7.93%	13.34%	26.81%		1.44%	1.34%	1.58%	2.04%
Playing football	6.54%	16.19%	27.75%	44.45%	3.10%	7.93%	13.34%	26.81%	Sec.	1.44%	1.34%	1.58%	2.04%
lugging or shaking hands when greeting a friend	6.54%	16.19%	27.75%	44.45%	3.10%	7.93%	13.34%	26.81%		1.44%	1.34%	1.58%	2.04%
ligh Risk: 8													
ating at a buffet	6.99%	17.31%	29.67%	47.52%	3.32%	8.48%	14.26%	28.67%		1.54%	1.43%	1.69%	2.18%
/orking out at a gym	6.99%	17.31%	29.67%	47.52%	3.32%	8.48%	14.26%	28.67%		1.54%	1.43%	1.69%	2.18%
oing to an amusement park	6.99%	17.31%	29.67%	47.52%	3.32%	8.48%	14.26%	28.67%		1.54%	1.43%	1.69%	2.18%
oing to a movie theater	6.99%	17.31%	29.67%	47.52%	3.32%	8.48%	14.26%	28.67%		1.54%	1.43%	1.69%	2.18%
ery High Risk: 9													
ttending a large music concert	7.41%	18.36%	31.47%	50.40%	3.52%	9.00%	15.13%	30.40%		1.64%	1.52%	1.79%	2.32%
oing to a sports stadium	7.41%	18.36%	31.47%	50.40%	3.52%	9.00%	15.13%	30.40%		1.64%	1.52%	1.79%	2.32%
ttending a religious service with 500-plus worshipers	7.41%	18.36%	31.47%	50.40%	3.52%	9.00%	15.13%	30.40%		1.64%	1.52%	1.79%	2.32%
Going to a bar	7.41%	18.36%	31.47%	50.40%	3.52%	9.00%	15.13%	30.40%		1.64%	1.52%	1.79%	2.32%

Email: AilluminateX@ailluminate.com

Phone: (510) 684-4140

tivities - General Risk & Ranking			No Mask - No Distance)		4		ask - Social Distance)				Distance - Touchless (Reduce	
v Risk: 1	LowMinimal Crowd	Moderate Crowd	Medium/Substantial Crowd	Highly Crowded	Low/Minimal Crowd	Moderate Crowd	Medium/Substantial Crowd	Highly Crowded	Low/Minimal Crowd	Moderate Crowd	Medium/Substantial Crowd	Highly Crowded
ening the mail	0.26%	1.72%	2.90%	3.93%	0.03%	0.20%	0.34%	0.46%	0.00%	0.00%	0.01%	0.01%
w Risk: 2												
etting restaurant takeout	0.37%	2.44%	4.10%	5.56%	0.04%	0.28%	0.48%	0.65%	0.00%	0.00%	0.01%	0.01%
imping gasoline	0.37%	2.44%	4.10%	5.56%	0.04%	0.28%	0.48%	0.65%	0.00%	0.00%	0.01%	0.01%
aying tennis	0.37%	2.44%	4.10%	5.56%	0.04%	0.28%	0.48%	0.65%	0.00%	0.00%	0.01%	0.01%
ping camping	0.37%	2.44%	4.10%	5.56%	0.04%	0.28%	0.48%	0.65%	0.00%	0.00%	0.01%	0.01%
w-Moderate Risk: 3												
ocery shopping	1.14%	1.82%	6.05%	12.28%	0.11%	1.53%	5.12%	8.61%	0.02%	0.27%	0.77%	0.91%
oing for a walk, run, or bike ride with others	0.45%	2.98%	5.02%	6.80%	0.05%	0.35%	0.58%	0.79%	0.00%	0.01%	0.01%	0.01%
aying golf	0.45%	2.98%	5.02%	6.80%	0.05%	0.35%	0.58%	0.79%	0.00%	0.01%	0.01%	0.01%
ow-Moderate Risk: 4	,											
aying at a hotel for two nights	0.52%	3.45%	5.80%	7.86%	0.09%	0.57%	0.95%	1.29%	0.00%	0.00%	0.00%	0.00%
itting in a doctor's waiting room	0.52%	3.45%	5.80%	7.86%	0.09%	0.57%	0.95%	1.29%	0.00%	0.00%	0.00%	0.00%
oing to a library or museum	0.52%	3.45%	5.80%	7.86%	0.09%	0.57%	0.95%	1.29%	0.00%	0.00%	0.00%	0.00%
ating in a restaurant (outside)	0.52%	3.45%	5.80%	7.86%	0.09%	0.57%	0.95%	1.29%	0.00%	0.00%	0.00%	0.00%
Valking in a busy downtown	0.52%	3.45%	5.80%	7.86%	0.09%	0.57%	0.95%	1.29%	0.00%	0.00%	0.00%	0.00%
pending an hour at a playground	0.52%	3.45%	5.80%	7.86%	0.09%	0.57%	0.95%	1.29%	0.00%	0.00%	0.00%	0.00%
Moderate Risk: 5				4	A Y							
laving dinner at someone else's house	1,21%	4.05%	6.81%	11.44%	0.12%	0.41%	0.68%	1.15%	0.02%	0.06%	0.07%	0.07%
Attending a backyard barbecue	1.17%	3.93%	6.61%	11.11%	0.02%	0.07%	0.12%	0.21%	0.00%	0.01%	0.01%	0.02%
Going to a beach	1.19%	3.99%	6.71%	11.28%	0.07%	0.24%	0.40%	0.68%	0.01%	0.04%	0.04%	0.04%
Shopping at a mall	1.19%	3.99%	6.71%	11.28%	0.07%	0.24%	0.40%	0.68%	0.01%	0.04%	0.04%	0.04%
Moderate Risk: 6	1110,0	J.50 /L	VIII	They's	4	U.E.T/S	0.1070	0.0070	A VIVI		610-170	VIV
Sending kids to school, camp, or day care	1.61%	5.37%	8.98%	14.88%	0.70%	2,33%	3.93%	8.95%	0.70%	0.59%	0.70%	0.95%
Vorking a week in an office building	1.28%	2.37%	4.57%	11.15%	0.21%	0.70%	1.17%	3.93%	0.70%	0.18%	0.21%	0.42%
Swimming in a public pool	1.45%	3.87%	6.77%	13.02%	0.45%	1.52%	2.55%	6.44%	0.45%	0.38%	0.45%	0.68%
/isiting an elderly relative or friend in their home	1.45%	3.87%	6.77%	13.02%	0.45%	1.52%	2.55%	6.44%	0.45%	0.38%	0.45%	0.68%
Moderate-High Risk: 7	1.4070	3.01 /6	0.11/6	13.02 /6	0.4370	1.02/0	2.33/0	0.44 /0	0.4370	0.0070	0.4370	0.0076
Going to a hair salon or barbershop	1.83%	4.57%	7.96%	13,23%	0.86%	2.21%	3,72%	7.47%	0.40%	0.37%	0.44%	0.57%
Eating in a restaurant (inside)	1.83%	3.44%	6.35%	13.23%	0.86%	1.92%	3.72%	5.43%	0.40%	0.37%	0.44%	0.57%
Attending a wedding or funeral	1.83%	4.57%	7.96%	13,23%	0.86%	2.21%	3.72%	7.47%	0.40%	0.13%	0.44%	0.57%
	1.83%	4.57%	7.96%	13.23%	0.86%	2.21%	3.72%	7.47%	0.40%	0.37%	0.44%	0.57%
Traveling by plane Playing basketball	1.83%	4.57%	7.96%	13.23%	0.86%	2.21%	3.72%	7.47%	0.40%	0.37%	0.44%	0.57%
Playing basketball	1.83%	4.57%	7.96%	13.23%	0.86%	2.21%	3.72%	7.47%	0.40%	0.37%	0.44%	0.57%
	1.83%	4.57%		13.23%	0.86%	2.21%	3.72%	7.47%	0.40%	0.37%	0.44%	0.57%
Hugging or shaking hands when greeting a friend High Risk: 8	1.03 /0	4.37 76	7.96%	13.2376	U.00 /0	2.21/0	3.12/6	1.41 76	0.4070	0.37 /6	U.4470	0.51 /0
3	1.95%	4.89%	8.51%	14.15%	0.92%	2.36%	3.97%	7.98%	0.43%	0.40%	0.47%	0.61%
Eating at a buffet												0.61%
Norking out at a gym	1.95%	4.89%	8.51%	14.15%	0.92%	2.36%	3.97%	7.98%	0.43%	0.40%	0.47%	
Going to a movie theater	1.95%	4.89%	8.51%	14.15%	0.92%	2.36%	3.97%	7.98%	0.43%	0.40%	0.47%	0.61%
Going to a movie theater	1.95%	4.89%	8.51%	14.15%	0.92%	2.36%	3.97%	7.98%	0.43%	0.40%	0.47%	0.61%
Very High Risk: 9	0.070/	E 420/	0.000/	15.040/	2 200/	0.510/	1010/	0.4704	0.100/	0.100/	0.5007	0.050/
Attending a large music concert	2.07%	5.19%	9.03%	15.01%	0.98%	2.51%	4.21%	8.47%	0.46%	0.42%	0.50%	0.65%
Going to a sports stadium	2.07%	5.19%	9.03%	15.01%	0.98%	2.51%	4.21%	8.47%	0.46%	0.42%	0.50%	0.65%
Attending a religious service with 500-plus worshipers	2.07%	5.19%	9.03%	15.01%	0.98%	2.51%	4.21%	8.47%	0.46%	0.42%	0.50%	0.65%
Going to a bar	2.07%	5.19%	9.03%	15.01%	0.98%	2.51%	4.21%	8.47%	0.46%	0.42%	0.50%	0.65%

Monterey County

WIDESPREAD

Risk Score	0.00%	25.00%	50.00%	100.00%
California Code	Minimal Risk	Moderate Risk	Substantial Risk	High Risk
Risk	Minimal	Moderate	Substantial	Widespread
Tier	4	3	2	1
			Monterey County - California	
Color Code	3 Weeks Ago	2 Weeks Ago	Last Week	Current
Risk	Widespread	Widespread	Widespread	Widespread
Tier	1	1	1	1

Many non-essential indoor business operations are closed.

Source: California Public Health



Activities - General Risk & Ranking		Imperial (No	Mask - No Distance)			Imperial (Mas	k - Social Distance)		Imperia	l (Mask - Social Di	stance - Touchless (Reduce To	uches by Factor of 10)
Low Risk: 1	Low/Minimal Crowd	Moderate Crowd	Medium/Substantial Crowd	Highly Crowded	Low/Minimal Crowd	Moderate Crowd	Medium/Substantial Crowd	Highly Crowded	Low/Minimal Crowd	Moderate Crowd	Medium/Substantial Crowd	Highly Crowded
pening the mail	1.91%	12.67%	21.31%	28.89%	0.22%	1.47%	2.48%	3.36%	0.00%	0.01%	0.03%	0.03%
ow Risk: 2												
Getting restaurant takeout	2.70%	17.92%	30.14%	40.85%	0.31%	2.08%	3.51%	4.75%	0.00%	0.02%	0.04%	0.05%
Pumping gasoline	2.70%	17.92%	30.14%	40.85%	0.31%	2.08%	3.51%	4.75%	0.00%	0.02%	0.04%	0.05%
Playing tennis	2.70%	17.92%	30.14%	40.85%	0.31%	2.08%	3.51%	4.75%	0.00%	0.02%	0.04%	0.05%
Boing camping	2.70%	17.92%	30.14%	40.85%	0.31%	2.08%	3.51%	4.75%	0.00%	0.02%	0.04%	0.05%
ow-Moderate Risk: 3	2.17070	11.0270	00.1470	40.0070	0.0170	2.0070	0.0170	4.1070	0.0070	0.0276	0.0470	0.0070
rocery shopping	8.36%	13.23%	42.40%	73.30%	0.84%	11.26%	37.66%	63.33%	0.15%	2.00%	5.66%	6.70%
oing for a walk, run, or bike ride with others	3.30%	21.95%	36.91%	50.03%	0.38%	2,55%	4.29%	5.82%	0.00%	0.03%	0.04%	0.06%
laying golf	3.30%	21.95%	36.91%	50.03%	0.38%	2.55%	4.29%	5.82%	0.00%	0.03%	0.04%	0.06%
ow-Moderate Risk: 4	3.3070	21.3370	30.3170	30.0370	0.5070	2.55 /0	7.23/0	J.02 /0	0.0070	0.0370	0.0470	0.0070
taying at a hotel for two nights	3.81%	25.34%	42.62%	57.77%	0.31%	2.08%	3.51%	4.75%	0.00%	0.00%	0.00%	0.00%
itting in a doctor's waiting room	3.81%	25.34%	42.62%	57.77%	0.31%	2.08%	3.51%	4.75%	0.00%	0.00%	0.00%	0.00%
oing to a library or museum	3.81%	25.34%	42.62%	57.77%	0.31%	2.08%	3.51%	4.75%	0.00%	0.00%	0.00%	0.00%
ating in a restaurant (outside)	3.81%	25.34%	42.62%	57.77%	0.31%	2.08%	3.51%	4.75%	0.00%	0.00%	0.00%	0.00%
, ,	3.81%	25.34%	42.62%	57.77%	0.31%	2.08%	3.51%	4.75%	0.00%	0.00%	0.00%	0.00%
Valking in a busy downtown	3.81%			57.77%	0.31%	2.08%			0.00%	0.00%	0.00%	
pending an hour at a playground	3.81%	25.34%	42.62%	57.77%	0.31%	2.08%	3.51%	4.75%	0.00%	0.00%	0.00%	0.00%
								- 1111				
	8.91%	29.61%	49.42%	81.85%	0.89%	2.98%	5.02%	8.44%	0.16%	0.45%	0.53%	0.53%
	8.64%	28.87%	48.51%	81.46%	0.16%	0.53%	0.89%	1.50%	0.03%	0.08%	0.10%	0.10%
	8.77%	29.24%	48.97%	81.66%	0.53%	1.76%	2.96%	4.97%	0.09%	0.26%	0.31%	0.31%
	8.77%	29.24%	48.97%	81.66%	0.53%	1.76%	2.96%	4.97%	0.09%	0.26%	0.31%	0.31%
oderate Risk: 6							37					
	11.73%	37.56%	59.57%	84.10%	5.13%	17.16%	28.87%	65.80%	5.13%	4.34%	5.13%	6.96%
	9.42%	17.22%	32.77%	72.93%	1.54%	5.13%	8.63%	28.87%	1.54%	1.30%	1.54%	3.05%
	10.58%	27.39%	46.17%	78.51%	3.33%	11.15%	18.75%	47.33%	3.33%	2.82%	3.33%	5.01%
isiting an elderly relative or friend in their home	10.58%	27.39%	46.17%	78.51%	3.33%	11.15%	18.75%	47.33%	3.33%	2.82%	3.33%	5.01%
oderate-High Risk: 7												
oing to a hair salon or barbershop	13.28%	32.25%	53.55%	78.65%	6.36%	16.25%	27.33%	54.92%	2.95%	2.74%	3.24%	4.19%
ating in a restaurant (inside)	13.85%	24.56%	43.56%	67.37%	7.11%	14.13%	23.76%	39.96%	0.55%	0.93%	1.10%	1.10%
ttending a wedding or funeral	13.28%	32.25%	53.55%	78.65%	6.36%	16.25%	27.33%	54.92%	2.95%	2.74%	3.24%	4.19%
raveling by plane	13.28%	32.25%	53.55%	78.65%	6.36%	16.25%	27.33%	54.92%	2.95%	2.74%	3.24%	4.19%
laying basketball	13.28%	32.25%	53.55%	78.65%	6.36%	16.25%	27.33%	54.92%	2.95%	2.74%	3.24%	4.19%
laying football	13.28%	32.25%	53.55%	78.65%	6.36%	16.25%	27.33%	54.92%	2.95%	2.74%	3.24%	4.19%
lugging or shaking hands when greeting a friend	13.28%	32.25%	53.55%	78.65%	6.36%	16.25%	27.33%	54.92%	2.95%	2.74%	3.24%	4.19%
ligh Risk: 8												
ating at a buffet	14.20%	34.48%	57.25%	84.08%	6.79%	17.37%	29.21%	58.71%	3.16%	2.93%	3.46%	4.47%
/orking out at a gym	14.20%	34.48%	57.25%	84.08%	6.79%	17.37%	29.21%	58.71%	3.16%	2.93%	3.46%	4.47%
oing to an amusement park	14.20%	34.48%	57.25%	84.08%	6.79%	17.37%	29.21%	58.71%	3.16%	2.93%	3.46%	4.47%
oing to a movie theater	14.20%	34.48%	57.25%	84.08%	6.79%	17.37%	29.21%	58.71%	3.16%	2.93%	3.46%	4.47%
ery High Risk: 9	,,		0.120,0	-	0070	11.01,0		33,	31.07.0	2.0070	51.070	
ttending a large music concert	15.06%	36.57%	60.72%	89.18%	7.21%	18.42%	30.99%	62.27%	3.35%	3.11%	3.67%	4.75%
ioing to a sports stadium	15.06%	36.57%	60.72%	89.18%	7.21%	18.42%	30.99%	62.27%	3.35%	3.11%	3.67%	4.75%
Attending a religious service with 500-plus worshipers	15.06%	36.57%	60.72%	89.18%	7.21%	18.42%	30.99%	62.27%	3.35%	3.11%	3.67%	4.75%
ioing to a bar	15.06%	36.57%	60.72%	89.18%	7.21%	18.42%	30.99%	62.27%	3.35%	3.11%	3.67%	4.75%
Fmail Aillumin				301.1070	7.21% 7) 684-4		30.3370	02.21 70			all right reserve	

Activities - General Risk & Ranking		Inyo (No M	ask - No Distance)			Inyo (Mask	- Social Distance)		Inyo (Mask - Social Dis	ance - Touchless (Reduce To	ouches by Factor of 10)
Low Risk: 1	Low/Minimal Crowd	Moderate Crowd	Medium/Substantial Crowd	Highly Crowded	Low/Minimal Crowd	Moderate Crowd	Medium/Substantial Crowd	Highly Crowded	Low/Minimal Crowd	Moderate Crowd	Medium/Substantial Crowd	Highly Crowded
Opening the mail	0.88%	5.84%	9.82%	13.31%	0.10%	0.68%	1.14%	1.55%	0.00%	0.01%	0.01%	0.02%
Low Risk: 2				1011.11								
Getting restaurant takeout	1.24%	8.26%	13.88%	18.82%	0.14%	0.96%	1.61%	2.19%	0.00%	0.01%	0.02%	0.02%
Pumping gasoline	1.24%	8.26%	13.88%	18.82%	0.14%	0.96%	1.61%	2.19%	0.00%	0.01%	0.02%	0.02%
Playing tennis	1.24%	8.26%	13.88%	18.82%	0.14%	0.96%	1.61%	2.19%	0.00%	0.01%	0.02%	0.02%
Going camping	1.24%	8.26%	13.88%	18.82%	0.14%	0.96%	1.61%	2.19%	0.00%	0.01%	0.02%	0.02%
Low-Moderate Risk: 3	112170	0.2070	10.0070	10.0270	3.1.7.	0.0070		21.075	0.007	0.0170	0.0270	0.0270
Grocery shopping	3.85%	6.13%	20.17%	38.98%	0.39%	5,19%	17.35%	29.17%	0.07%	0.92%	2.61%	3.08%
Going for a walk, run, or bike ride with others	1.52%	10.11%	17.00%	23.05%	0.18%	1.18%	1.98%	2.68%	0.00%	0.01%	0.02%	0.03%
Playing golf	1.52%	10.11%	17.00%	23.05%	0.18%	1.18%	1.98%	2.68%	0.00%	0.01%	0.02%	0.03%
Low-Moderate Risk: 4												
Staying at a hotel for two nights	1.76%	11.67%	19.63%	26.61%	0.20%	1.36%	2.28%	3.10%	0.00%	0.00%	0.00%	0.00%
Sitting in a doctor's waiting room	1.76%	11.67%	19.63%	26.61%	0.20%	1.36%	2.28%	3.10%	0.00%	0.00%	0.00%	0.00%
Going to a library or museum	1.76%	11.67%	19.63%	26.61%	0.20%	1.36%	2.28%	3.10%	0.00%	0.00%	0.00%	0.00%
Eating in a restaurant (outside)	1.76%	11.67%	19.63%	26.61%	0.20%	1.36%	2.28%	3.10%	0.00%	0.00%	0.00%	0.00%
Walking in a busy downtown	1.76%	11.67%	19.63%	26.61%	0.20%	1.36%	2.28%	3.10%	0.00%	0.00%	0.00%	0.00%
Spending an hour at a playground	1.76%	11.67%	19.63%	26.61%	0.20%	1.36%	2.28%	3.10%	0.00%	0.00%	0.00%	0.00%
Moderate Risk: 5												
Having dinner at someone else's house	4.11%	13.70%	22.97%	38.40%	0.41%	1.37%	2.31%	3.89%	0.07%	0.21%	0.24%	0.25%
Attending a backyard barbecue	3.98%	13.30%	22.37%	37.59%	0.07%	0.24%	0.41%	0.69%	0.01%	0.04%	0.04%	0.05%
Going to a beach	4.04%	13.50%	22.67%	38.00%	0.24%	0.81%	1.36%	2.29%	0.04%	0.12%	0.14%	0.15%
Shopping at a mall	4.04%	13.50%	22.67%	38.00%	0.24%	0.81%	1.36%	2.29%	0.04%	0.12%	0.14%	0.15%
Moderate Risk: 6												
Sending kids to school, camp, or day care	5.44%	17.88%	29.42%	46.54%	2.36%	7.91%	13.30%	30.31%	2.36%	2.00%	2.36%	3.21%
Working a week in an office building	4.34%	7.99%	15.34%	36.37%	0.71%	2,36%	3.98%	13.30%	0.71%	0.60%	0.71%	1.41%
Swimming in a public pool	4.89%	12.94%	22.38%	41.46%	1.54%	5.14%	8.64%	21.80%	1.54%	1.30%	1.54%	2.31%
Visiting an elderly relative or friend in their home	4.89%	12.94%	22.38%	41.46%	1.54%	5.14%	8.64%	21.80%	1.54%	1.30%	1.54%	2.31%
Moderate-High Risk: 7												
Going to a hair salon or barbershop	6.17%	15.28%	26.19%	41.97%	2.93%	7.48%	12.59%	25.30%	1.36%	1.26%	1.49%	1.93%
Eating in a restaurant (inside)	6.43%	11.54%	21.02%	34.29%	3.27%	6.51%	10.94%	18.41%	0.26%	0.43%	0.51%	0.51%
Attending a wedding or funeral	6.17%	15.28%	26.19%	41.97%	2.93%	7.48%	12.59%	25.30%	1.36%	1.26%	1.49%	1.93%
Traveling by plane	6.17%	15.28%	26.19%	41.97%	2.93%	7.48%	12.59%	25.30%	1.36%	1.26%	1.49%	1.93%
Playing basketball	6.17%	15.28%	26.19%	41.97%	2.93%	7.48%	12.59%	25.30%	1.36%	1.26%	1.49%	1.93%
Playing football	6.17%	15.28%	26.19%	41.97%	2.93%	7.48%	12.59%	25.30%	1.36%	1.26%	1.49%	1.93%
Hugging or shaking hands when greeting a friend	6.17%	15.28%	26.19%	41.97%	2.93%	7.48%	12.59%	25.30%	1.36%	1.26%	1.49%	1.93%
High Risk: 8												
Eating at a buffet	6.59%	16.33%	28.00%	44.87%	3.13%	8.00%	13.46%	27.04%	1.45%	1.35%	1.59%	2.06%
Working out at a gym	6.59%	16.33%	28.00%	44.87%	3.13%	8.00%	13.46%	27.04%	1.45%	1.35%	1.59%	2.06%
Going to an amusement park	6.59%	16.33%	28.00%	44.87%	3.13%	8.00%	13.46%	27.04%	1.45%	1.35%	1.59%	2.06%
Going to a movie theater	6.59%	16.33%	28.00%	44.87%	3.13%	8.00%	13.46%	27.04%	1.45%	1.35%	1.59%	2.06%
Very High Risk: 9												
Attending a large music concert	6.99%	17.32%	29.70%	47.59%	3.32%	8.49%	14.27%	28.68%	1.54%	1.43%	1.69%	2.19%
Going to a sports stadium	6.99%	17.32%	29.70%	47.59%	3.32%	8.49%	14.27%	28.68%	1.54%	1.43%	1.69%	2.19%
Attending a religious service with 500-plus worshipers	6.99%	17.32%	29.70%	47.59%	3.32%	8.49%	14.27%	28.68%	1.54%	1.43%	1.69%	2.19%
			29.70%	47.59%	3.32%	8.49%	14.27%	28.68%	1.54%	1.43%	1.69%	2.19%

(FOr	Nov 2020)	<u>nr</u>	ttps://www	/.alliumina	<u>re.com</u>		AII	illuminateX@	,aiiiumina	re.com	
ctivities - General Risk & Ranking		Kern (No N	Mask - No Distance)			Kern (Mas	sk - Social Distance)		Kern	(Mask - Social Dis	stance - Touchless (Reduce 1	Touches by Factor of 10)
w Risk: 1	Low/Minimal Crowd	Moderate Crowd	Medium/Substantial Crowd	Highly Crowded	Low/Minimal Crowd	Moderate Crowd	Medium/Substantial Crowd	Highly Crowded	Low/Minimal Crowd	Moderate Crowd	Medium/Substantial Crowd	Highly Crowded
ening the mail	0.93%	6.19%	10.41%	14.11%	0.11%	0.72%	1.21%	1.64%	0.00%	0.01%	0.01%	0.02%
w Risk: 2												
tting restaurant takeout	1.32%	8.75%	14.72%	19.95%	0.15%	1.02%	1.71%	2.32%	0.00%	0.01%	0.02%	0.03%
mping gasoline	1.32%	8.75%	14.72%	19.95%	0.15%	1.02%	1.71%	2.32%	0.00%	0.01%	0.02%	0.03%
laying tennis	1.32%	8.75%	14.72%	19.95%	0.15%	1.02%	1.71%	2.32%	0.00%	0.01%	0.02%	0.03%
oing camping	1.32%	8.75%	14.72%	19.95%	0.15%	1.02%	1.71%	2.32%	0.00%	0.01%	0.02%	0.03%
ow-Moderate Risk: 3												
rocery shopping	4.08%	6.50%	21.38%	41.28%	0.41%	5.50%	18.39%	30.93%	0.07%	0.98%	2.77%	3.27%
oing for a walk, run, or bike ride with others	1.61%	10.72%	18.03%	24.43%	0.19%	1.25%	2.10%	2.84%	0.00%	0.01%	0.02%	0.03%
laying golf	1.61%	10.72%	18.03%	24.43%	0.19%	1.25%	2.10%	2.84%	0.00%	0.01%	0.02%	0.03%
pw-Moderate Risk: 4				100		, and a				<u> </u>		
taying at a hotel for two nights	1.86%	12.38%	20.82%	28.21%	0.18%	1.18%	1.98%	2.68%	0.00%	0.00%	0.00%	0.00%
itting in a doctor's waiting room	1.86%	12.38%	20.82%	28.21%	0.18%	1.18%	1.98%	2.68%	0.00%	0.00%	0.00%	0.00%
oing to a library or museum	1.86%	12.38%	20.82%	28.21%	0.18%	1.18%	1.98%	2.68%	0.00%	0.00%	0.00%	0.00%
ating in a restaurant (outside)	1.86%	12.38%	20.82%	28.21%	0.18%	1.18%	1.98%	2.68%	0.00%	0.00%	0.00%	0.00%
Valking in a busy downtown	1.86%	12.38%	20.82%	28.21%	0.18%	1.18%	1.98%	2.68%	0.00%	0.00%	0.00%	0.00%
pending an hour at a playground	1.86%	12.38%	20.82%	28.21%	0.18%	1.18%	1.98%	2.68%	0.00%	0.00%	0.00%	0.00%
loderate Risk: 5					A							
laving dinner at someone else's house	4.35%	14.52%	24.35%	40.71%	0.44%	1.46%	2.45%	4.12%	0.08%	0.22%	0.26%	0.26%
ttending a backyard barbecue	4.22%	14.10%	23.71%	39.85%	0.08%	0.26%	0.44%	0.73%	0.01%	0.04%	0.05%	0.05%
oing to a beach	4.29%	14.31%	24.03%	40.28%	0.26%	0.86%	1.44%	2.43%	0.05%	0.13%	0.15%	0.15%
hopping at a mall	4.29%	14.31%	24.03%	40.28%	0.26%	0.86%	1.44%	2.43%	0.05%	0.13%	0.15%	0.15%
loderate Risk: 6												
ending kids to school, camp, or day care	5.77%	18.95%	31.18%	49.28%	2.51%	8.38%	14.10%	32.13%	2.51%	2.12%	2.51%	3.40%
orking a week in an office building	4.61%	8.47%	16.26%	38.54%	0.75%	2.51%	4.22%	14.10%	0.75%	0.63%	0.75%	1.49%
	5.19%	13.71%	23.72%	43.91%	1.63%	5.44%	9.16%	23.11%	1.63%	1.38%	1.63%	2.44%
	5.19%	13.71%	23.72%	43.91%	1.63%	5.44%	9.16%	23.11%	1.63%	1.38%	1.63%	2.44%
Moderate-High Risk: 7												
Going to a hair salon or barbershop	6.54%	16.20%	27.76%	44.45%	3.10%	7.93%	13.34%	26.82%	1.44%	1.34%	1.58%	2.04%
Eating in a restaurant (inside)	6.82%	12.24%	22.27%	36.32%	3.47%	6.90%	11.60%	19.51%	0.27%	0.46%	0.54%	0.54%
Attending a wedding or funeral	6.54%	16.20%	27.76%	44.45%	3.10%	7.93%	13.34%	26.82%	1.44%	1.34%	1.58%	2.04%
Traveling by plane	6.54%	16.20%	27.76%	44.45%	3.10%	7.93%	13.34%	26.82%	1.44%	1.34%	1.58%	2.04%
Playing basketball	6.54%	16.20%	27.76%	44.45%	3.10%	7.93%	13.34%	26.82%	1.44%	1.34%	1.58%	2.04%
Playing football	6.54%	16.20%	27.76%	44.45%	3.10%	7.93%	13.34%	26.82%	1.44%	1.34%	1.58%	2.04%
Hugging or shaking hands when greeting a friend	6.54%	16.20%	27.76%	44.45%	3.10%	7.93%	13.34%	26.82%	1.44%	1.34%	1.58%	2.04%
High Risk: 8												
Eating at a buffet	6.99%	17.31%	29.67%	47.52%	3.32%	8.48%	14.27%	28.67%	1.54%	1.43%	1.69%	2.19%
Working out at a gym	6.99%	17.31%	29.67%	47.52%	3.32%	8.48%	14.27%	28.67%	1.54%	1.43%	1.69%	2.19%
Going to an amusement park	6.99%	17.31%	29.67%	47.52%	3.32%	8.48%	14.27%	28.67%	1.54%	1.43%	1.69%	2.19%
Going to a movie theater	6.99%	17.31%	29.67%	47.52%	3.32%	8.48%	14.27%	28.67%	1.54%	1.43%	1.69%	2.19%
/ery High Risk: 9												
Attending a large music concert	7.41%	18.36%	31.47%	50.41%	3.52%	9.00%	15.13%	30.41%	1.64%	1.52%	1.79%	2.32%
Going to a sports stadium	7.41%	18.36%	31.47%	50.41%	3.52%	9.00%	15.13%	30.41%	1.64%	1.52%	1.79%	2.32%
Attending a religious service with 500-plus worshipers	7.41%	18.36%	31.47%	50.41%	3.52%	9.00%	15.13%	30.41%	1.64%	1.52%	1.79%	2.32%
								30.41%	1.64%	1.52%	1.79%	2.32%

Email: Alliuminatex (2011) 084-4140

Activities - General Risk & Ranking		King (No N	lask - No Distance)			King (Mask	- Social Distance)		King (Mask - Social Dist	ance - Touchless (Reduce To	ouches by Factor of 10)
ow Risk: 1	Low/Minimal Crowd	Moderate Crowd	Medium/Substantial Crowd	Highly Crowded	Low/Minimal Crowd	Moderate Crowd	Medium/Substantial Crowd	Highly Crowded	Low/Minimal Crowd	Moderate Crowd	Medium/Substantial Crowd	Highly Crowded
pening the mail	0.98%	6.51%	10.94%	14.83%	0.11%	0.76%	1.27%	1.73%	0.00%	0.01%	0.01%	0.02%
w Risk: 2												
etting restaurant takeout	1.38%	9.20%	15.47%	20.97%	0.16%	1.07%	1.80%	2.44%	0.00%	0.01%	0.02%	0.03%
umping gasoline	1.38%	9.20%	15.47%	20.97%	0.16%	1.07%	1.80%	2.44%	0.00%	0.01%	0.02%	0.03%
laying tennis	1.38%	9.20%	15.47%	20.97%	0.16%	1.07%	1.80%	2,44%	0.00%	0.01%	0.02%	0.03%
oing camping	1.38%	9.20%	15.47%	20.97%	0.16%	1.07%	1.80%	2,44%	0.00%	0.01%	0.02%	0.03%
ow-Moderate Risk: 3	1.0070	0.2070	10.41 /0	20.01 /6	0.1070	1.01 /0	110070	2.7770	0.0070	0.0176	0.0270	0.0070
rocery shopping	4,29%	6.83%	22.44%	43.14%	0.43%	5.78%	19.33%	32.52%	0.08%	1.03%	2.91%	3.44%
oing for a walk, run, or bike ride with others	1.70%	11.27%	18.95%	25.69%	0.20%	1.31%	2.20%	2.99%	0.00%	0.01%	0.02%	0.03%
laying golf	1.70%	11.27%	18.95%	25.69%	0.20%	1.31%	2.20%	2.99%	0.00%	0.01%	0.02%	0.03%
bw-Moderate Risk: 4	1.70/0	11.21/0	10.33 /0	23.03/6	0.2076	1.31/0	2.20 /0	2.33/6	0.00 /6	0.0176	0.02 /0	0.03 /6
aying at a hotel for two nights	1.96%	13.01%	21.88%	29.66%	0.19%	1.24%	2.08%	2.82%	0.00%	0.00%	0.00%	0.00%
								2.82%		0.000		
tting in a doctor's waiting room	1.96% 1.96%	13.01% 13.01%	21.88% 21.88%	29.66% 29.66%	0.19% 0.19%	1.24% 1.24%	2.08% 2.08%	2.82%	0.00%	0.00% 0.00%	0.00% 0.00%	0.00% 0.00%
oing to a library or museum												2 2 2 2 2 2
ating in a restaurant (outside)	1.96%	13.01%	21.88%	29.66%	0.19%	1.24%	2.08%	2.82%	0.00%	0.00%	0.00%	0.00%
alking in a busy downtown	1.96%	13.01%	21.88%	29.66%	0.19%	1.24%	2.08%	2.82%	0.00%	0.00%	0.00%	0.00%
pending an hour at a playground	1.96%	13.01%	21.88%	29.66%	0.19%	1.24%	2.08%	2.82%	0.00%	0.00%	0.00%	0.00%
oderate Risk: 5		45.000		10 2001		. ===				2 222/	2.070/	
aving dinner at someone else's house	4.58%	15.27%	25.59%	42.76%	0.46%	1.53%	2.58%	4.33%	0.08%	0.23%	0.27%	0.27%
tending a backyard barbecue	4.44%	14.83%	24.93%	41.90%	0.08%	0.27%	0.46%	0.77%	0.01%	0.04%	0.05%	0.05%
ping to a beach	4.51%	15.05%	25.26%	42.33%	0.27%	0.90%	1.52%	2.55%	0.05%	0.14%	0.16%	0.16%
hopping at a mall	4.51%	15.05%	25.26%	42.33%	0.27%	0.90%	1.52%	2.55%	0.05%	0.14%	0.16%	0.16%
oderate Risk: 6												
	6.06%	19.90%	32.68%	51.42%	2.64%	8.81%	14.82%	33.78%	2.64%	2.23%	2.64%	3.57%
orking a week in an office building	4.84%	8.91%	17.08%	40.38%	0.79%	2.64%	4.43%	14.82%	0.79%	0.67%	0.79%	1.57%
	5.45%	14.40%	24.88%	45.90%	1.71%	5.72%	9.63%	24.30%	1.71%	1.45%	1.71%	2.57%
	5.45%	14.40%	24.88%	45.90%	1.71%	5.72%	9.63%	24.30%	1.71%	1.45%	1.71%	2.57%
oderate-High Risk: 7												
oing to a hair salon or barbershop	6.87%	17.01%	29.10%	46.45%	3.26%	8.34%	14.03%	28.20%	1.52%	1.41%	1.66%	2.15%
ating in a restaurant (inside)	7.17%	12.85%	23.37%	38.02%	3.65%	7.25%	12.20%	20.52%	0.28%	0.48%	0.57%	0.57%
ttending a wedding or funeral	6.87%	17.01%	29.10%	46.45%	3.26%	8.34%	14.03%	28.20%	1.52%	1.41%	1.66%	2.15%
raveling by plane	6.87%	17.01%	29.10%	46.45%	3.26%	8.34%	14.03%	28.20%	1.52%	1.41%	1.66%	2.15%
laying basketball	6.87%	17.01%	29.10%	46.45%	3.26%	8.34%	14.03%	28.20%	1.52%	1.41%	1.66%	2.15%
laying football	6.87%	17.01%	29.10%	46.45%	3.26%	8.34%	14.03%	28.20%	1.52%	1.41%	1.66%	2.15%
ugging or shaking hands when greeting a friend	6.87%	17.01%	29.10%	46.45%	3.26%	8.34%	14.03%	28.20%	1.52%	1.41%	1.66%	2.15%
ligh Risk: 8												
ating at a buffet	7.34%	18.18%	31.11%	49.65%	3,49%	8.92%	15.00%	30.14%	1.62%	1.50%	1.78%	2.30%
orking out at a gym	7.34%	18.18%	31.11%	49.65%	3,49%	8.92%	15.00%	30.14%	1.62%	1,50%	1.78%	2.30%
ping to an amusement park	7.34%	18.18%	31.11%	49.65%	3.49%	8.92%	15.00%	30.14%	1.62%	1.50%	1.78%	2.30%
ping to a movie theater	7.34%	18.18%	31.11%	49.65%	3.49%	8.92%	15.00%	30.14%	1.62%	1.50%	1.78%	2.30%
ery High Risk: 9		,.	· · · · · · ·		3.1070	0.0270	.0.0070	J,	1.0270			2.0070
tending a large music concert	7.79%	19.28%	33.00%	52.67%	3.70%	9.46%	15.91%	31.97%	1.72%	1.59%	1.89%	2.44%
ping to a sports stadium	7.79%	19.28%	33.00%	52.67%	3.70%	9.46%	15.91%	31.97%	1.72%	1.59%	1.89%	2.44%
ttending a religious service with 500-plus worshipers	7.79%	19.28%	33.00%	52.67%	3.70%	9.46%	15.91%	31.97%	1.72%	1.59%	1.89%	2.44%
	7.79%			52.67%					1.72%	1.59%	1.89%	
bing to a bar Email: Aillumina		19.28%	33.00%	one: (5 l (3.70%	9.46%	15.91%	31.97%	1./2%	1.59%	1.89%	2.44% ed 2020 ©

ctivities - General Risk & Ranking		Lake (No N	fask - No Distance)			Lake (Mask	r - Social Distance)		Lake	Mask - Social Dis	tance - Touchless (Reduce To	ouches by Factor of 10)
w Risk: 1	Low/Minimal Crowd	Moderate Crowd	Medium/Substantial Crowd	Highly Crowded	Low/Minimal Crowd	Moderate Crowd	Medium/Substantial Crowd	Highly Crowded	Low/Minimal Crowd	Moderate Crowd	Medium/Substantial Crowd	Highly Crowded
pening the mail	0.61%	4.06%	6.82%	9.24%	0.07%	0.47%	0.79%	1.08%	0.00%	0.01%	0.01%	0.01%
w Risk: 2						100000						
etting restaurant takeout	0.86%	5.74%	9.65%	13.07%	0.10%	0.67%	1.12%	1.52%	0.00%	0.01%	0.01%	0.02%
umping gasoline	0.86%	5.74%	9.65%	13.07%	0.10%	0.67%	1.12%	1.52%	0.00%	0.01%	0.01%	0.02%
aying tennis	0.86%	5.74%	9.65%	13.07%	0.10%	0.67%	1.12%	1.52%	0.00%	0.01%	0.01%	0.02%
oing camping	0.86%	5.74%	9.65%	13.07%	0.10%	0.67%	1.12%	1.52%	0.00%	0.01%	0.01%	0.02%
ow-Moderate Risk: 3	0.0070	U. 1,0	0.0070	10.01 /0	0.107	0.0170		110270	0.0070	0.01.70	0.0170	0.0270
rocery shopping	2.68%	4.27%	14.14%	28.07%	0.27%	3,60%	12.05%	20.27%	0.05%	0.64%	1.81%	2,14%
oing for a walk, run, or bike ride with others	1.06%	7.02%	11.81%	16.01%	0.12%	0.82%	1.37%	1.86%	0.00%	0.01%	0.02%	0.02%
aying golf	1.06%	7.02%	11.81%	16.01%	0.12%	0.82%	1.37%	1.86%	0.00%	0.01%	0.02%	0.02%
bw-Moderate Risk: 4	1.0070	1.02/0	11.0170	10.0170	0.1270	0.0270	110170	1.0070	0.0070	0.0170	0.0270	0.0270
aying at a hotel for two nights	1.22%	8.11%	13.64%	18.49%	0.12%	0.77%	1.30%	1.76%	0.00%	0.00%	0.00%	0.00%
tting in a doctor's waiting room	1.22%	8.11%	13.64%	18.49%	0.12%	0.77%	1.30%	1.76%	0.00%	0.00%	0.00%	0.00%
ping to a library or museum	1.22%	8.11%	13.64%	18.49%	0.12%	0.77%	1.30%	1.76%	0.00%	0.00%	0.00%	0.00%
ating in a restaurant (outside)	1.22%	8.11%	13.64%	18.49%	0.12%	0.77%	1.30%	1.76%	0.00%	0.00%	0.00%	0.00%
	1.22%	8.11%	13.64%	18.49%	0.12%	0.77%	1.30%	1.76%	0.00%	0.00%	0.00%	0.00%
alking in a busy downtown	1.22%	8.11%	13.64%	18.49%	0.12%	0.77%	1.30%	1.76%	0.00%	0.00%	0.00%	0.00%
pending an hour at a playground oderate Risk: 5	1.22/0	0.1170	13.04%	10.4370	0.1276	0.1176	1.30%	1.70%	0.0076	0.00%	0.0076	0.00%
	2.050/	0.520/	4.0 000/	20.020/	0.200/	0.050/	4.640/	2.700/	0.050/	0.440/	0.470/	0.470/
aving dinner at someone else's house	2.85%	9.53%	16.00%	26.82%	0.29%	0.95%	1.61%	2.70%	0.05%	0.14%	0.17%	0.17%
ending a backyard barbecue	2.76%	9.24%	15.54%	26.13%	0.05%	0.17%	0.29%	0.48%	0.01%	0.03%	0.03%	0.03%
ping to a beach	2.81%	9.39%	15.77%	26.47%	0.17%	0.56%	0.95%	1.59%	0.03%	0.09%	0.10%	0.10%
nopping at a mall	2.81%	9.39%	15.77%	26.47%	0.17%	0.56%	0.95%	1.59%	0.03%	0.09%	0.10%	0.10%
oderate Risk: 6	-											
	3.79%	12.54%	20.83%	33.81%	1.64%	5.49%	9.24%	21.06%	1.64%	1.39%	1.64%	2.23%
orking a week in an office building	3.02%	5.57%	10.70%	25.80%	0.49%	1.64%	2.76%	9.24%	0.49%	0.42%	0.49%	0.98%
	3.40%	9.05%	15.76%	29.81%	1.07%	3.57%	6.00%	15.15%	1.07%	0.90%	1.07%	1.60%
siting an elderly relative or friend in their home	3.40%	9.05%	15.76%	29.81%	1.07%	3.57%	6.00%	15.15%	1.07%	0.90%	1.07%	1.60%
derate-High Risk: 7												
ping to a hair salon or barbershop	4.29%	10.70%	18.49%	30.25%	2.03%	5.20%	8.74%	17.57%	0.95%	0.88%	1.04%	1.34%
ating in a restaurant (inside)	4.48%	8.06%	14.78%	24.44%	2.27%	4.52%	7.60%	12.79%	0.18%	0.30%	0.35%	0.35%
tending a wedding or funeral	4.29%	10.70%	18.49%	30.25%	2.03%	5.20%	8.74%	17.57%	0.95%	0.88%	1.04%	1.34%
aveling by plane	4.29%	10.70%	18.49%	30.25%	2.03%	5.20%	8.74%	17.57%	0.95%	0.88%	1.04%	1.34%
aying basketball	4.29%	10.70%	18.49%	30.25%	2.03%	5.20%	8.74%	17.57%	0.95%	0.88%	1.04%	1.34%
aying football	4.29%	10.70%	18.49%	30.25%	2.03%	5.20%	8.74%	17.57%	0.95%	0.88%	1.04%	1.34%
ugging or shaking hands when greeting a friend	4.29%	10.70%	18.49%	30.25%	2.03%	5.20%	8.74%	17.57%	0.95%	0.88%	1.04%	1.34%
igh Risk: 8												
ting at a buffet	4.59%	11.44%	19.77%	32.34%	2.17%	5.56%	9.35%	18.79%	1.01%	0.94%	1.11%	1.43%
orking out at a gym	4.59%	11.44%	19.77%	32.34%	2.17%	5.56%	9.35%	18.79%	1.01%	0.94%	1.11%	1.43%
ing to an amusement park	4.59%	11.44%	19.77%	32.34%	2.17%	5.56%	9.35%	18.79%	1.01%	0.94%	1.11%	1.43%
ing to a movie theater	4.59%	11.44%	19.77%	32.34%	2.17%	5.56%	9.35%	18.79%	1.01%	0.94%	1.11%	1.43%
ry High Risk: 9												
ending a large music concert	4.87%	12.13%	20.97%	34.30%	2.31%	5.90%	9.92%	19.93%	1.07%	0.99%	1.18%	1.52%
oing to a sports stadium	4.87%	12.13%	20.97%	34.30%	2.31%	5.90%	9.92%	19.93%	1.07%	0.99%	1.18%	1.52%
tending a religious service with 500-plus worshipers	4.87%	12.13%	20.97%	34.30%	2.31%	5.90%	9.92%	19.93%	1.07%	0.99%	1.18%	1.52%
ping to a bar	4.87%	12.13%	20.97%	34.30%	2.31%	5.90%	9.92%	19.93%	1.07%	0.99%	1.18%	1.52%

Opening the mail Low Risk: 2 Getting restaurant takeout Playing tennis Oing camping Low-Moderate Risk: 3 Grocery shopping Coing for a walk, run, or bike ride with others 1 Playing gelf Low-Moderate Risk: 4 Sitaying at a hotel for two nights Sitting in a doctor's waiting room Going to a library or museum Eating in a restaurant (outside) Walking in a busy downtown Spending an hour at a playground Moderate Risk: 5	0.67% 4.4 0.95% 6.1 0.95% 6.2 0.95% 6.3 0.95% 6.1 1.16% 7.1 1.16% 7.1 1.34% 8.1 1.34% 8.1	4.46% 4.46% 6.31% 6.31% 6.31% 6.31% 6.31% 7.73% 8.92% 8.92%	Medium/Substantial Crowd 7.50% 10.61% 10.61% 10.61% 10.61% 12.99% 12.99%	Highly Crowded 10.17% 14.38% 14.38% 14.38% 14.38% 14.36% 17.61%	LowMinimal Crowd 0.08% 0.11% 0.11% 0.11% 0.11% 0.11% 0.14%	Moderate Crowd 0.52% 0.73% 0.73% 0.73% 0.73% 3.96%	Medium/Substantial Crowd 0.87% 1.23% 1.23% 1.23% 1.23%	Highly Crowded 1.18% 1.67% 1.67% 1.67% 1.67%	LowMinimal Crowd 0.00% 0.00% 0.00% 0.00% 0.00%	Moderate Crowd 0.01% 0.01% 0.01% 0.01%	Medium/Substantial Crowd 0.01% 0.01% 0.01% 0.01% 0.01%	Highly Crowded 0.01% 0.02% 0.02% 0.02%
ow Risk: 2 Setting restaurant takeout Oumping gasoline Outplying	0.95% 6 0.95% 6 0.95% 6 0.95% 6 1.16% 7 1.16% 7 1.34% 8 1.34% 8	6.31% 6.31% 6.31% 6.31% 6.31% 4.69% 7.73% 8.92%	10.61% 10.61% 10.61% 10.61% 15.51% 12.99% 12.99%	14.38% 14.38% 14.38% 14.38% 30.56% 17.61%	0.11% 0.11% 0.11% 0.11% 0.29%	0.73% 0.73% 0.73% 0.73%	1.23% 1.23% 1.23%	1.67% 1.67% 1.67%	0.00% 0.00% 0.00%	0.01% 0.01% 0.01%	0.01% 0.01% 0.01%	0.02% 0.02% 0.02%
ow Risk: 2 letting restaurant takeout umping gasoline 0 umping gasoline 0 uning camping ow-Moderate Risk: 3 lorocery shopping obing for a walk, run, or bike ride with others taying golf 1 ow-Moderate Risk: 4 taying at a hotel for two nights titing in a doctor's walting room obing to a library or museum ating in a restaurant (outside) faiging in a busy downtown pending an hour at a playground loderate Risk: 5	0.95% 6 0.95% 6 0.95% 6 1.16% 7 1.16% 7 1.34% 8 1.34% 8 1.34% 8	6.31% 6.31% 6.31% 4.69% 7.73% 7.73%	10.61% 10.61% 10.61% 15.51% 12.99%	14.38% 14.38% 14.38% 14.38% 30.56% 17.61%	0.11% 0.11% 0.11% 0.29%	0.73% 0.73% 0.73%	1.23% 1.23%	1.67% 1.67% 1.67%	0.00% 0.00% 0.00%	0.01% 0.01% 0.01%	0.01% 0.01% 0.01%	0.02% 0.02% 0.02%
tumping gasoline Paying tennis O laying tennis O soing camping O ww-Moderate Risk: 3 Procery shopping D soing for a walk, run, or bike ride with others I saying golf I saying golf I sow-Moderate Risk: 4 Italying at a hotel for two nights I stitting in a doctor's waiting room I sting in a restaurant (outside) I walking in a busy downtown I spending an hour at a playground I doderate Risk: 5	0.95% 6 0.95% 6 0.95% 6 1.16% 7 1.16% 7 1.34% 8 1.34% 8 1.34% 8	6.31% 6.31% 6.31% 4.69% 7.73% 7.73%	10.61% 10.61% 10.61% 15.51% 12.99%	14.38% 14.38% 14.38% 30.56% 17.61%	0.11% 0.11% 0.11% 0.29%	0.73% 0.73% 0.73%	1.23% 1.23%	1.67% 1.67%	0.00% 0.00%	0.01% 0.01%	0.01% 0.01%	0.02% 0.02%
Pumping gasoline Outpring gasoline Olaying tennis Outpring gasoline Outpring gasoline	0.95% 6 0.95% 6 0.95% 6 1.16% 7 1.16% 7 1.34% 8 1.34% 8 1.34% 8	6.31% 6.31% 6.31% 4.69% 7.73% 7.73%	10.61% 10.61% 10.61% 15.51% 12.99%	14.38% 14.38% 14.38% 30.56% 17.61%	0.11% 0.11% 0.11% 0.29%	0.73% 0.73% 0.73%	1.23% 1.23%	1.67% 1.67%	0.00% 0.00%	0.01% 0.01%	0.01% 0.01%	0.02% 0.02%
Playing tennis Going camping Low-Moderate Risk: 3 Grocery shopping Going for a walk, run, or bike ride with others Playing golf Low-Moderate Risk: 4 Staying at a hotel for two nights Sitting in a doctor's waiting room Going to a library or museum Eating in a restaurant (outside) Malking in a busy downtown Spending an hour at a playground Moderate Risk: 5	0.95% 6 0.95% 6 2.95% 4.1. 1.16% 7 1.134% 8.1. 1.34% 8.3. 1.34% 8.3.	6.31% 6.31% 4.69% 7.73% 7.73% 8.92%	10.61% 10.61% 15.51% 12.99%	14.38% 14.38% 30.56% 17.61%	0.11% 0.11% 0.29%	0.73% 0.73%	1.23%	1.67%	0.00%	0.01%	0.01%	0.02%
Going camping Low-Moderate Risk: 3 Grocery shopping Coing for a walk, run, or bike ride with others Playing golf Low-Moderate Risk: 4 Staying at a hotel for two nights Sitting in a doctor's waiting room Going to a library or museum Eating in a restaurant (outside) 1 walking in a busy downtown Spending an hour at a playground Moderate Risk: 5	0.95% 6 2.95% 4.1 1.16% 7 1.16% 7 1.34% 8 1.34% 8 1.34% 8	6.31% 4.69% 7.73% 7.73% 8.92%	10.61% 15.51% 12.99% 12.99%	14.38% 30.56% 17.61%	0.11%	0.73%						
Low-Moderate Risk: 3 Grocery shopping 2 Going for a walk, run, or bike ride with others 1 Low-Moderate Risk: 4 Staying at a hotel for two nights 1 Sitting in a doctor's waiting room 1 Going to a library or museum 1 Eating in a restaurant (outside) 1 Walking in a busy downtown 1 Spending an hour at a playground 1 Moderate Risk: 5	2.95% 4.1 1.16% 7.1 1.16% 7.3 1.34% 8.3 1.34% 8.3	4.69% 7.73% 7.73% 8.92%	15.51% 12.99% 12.99%	30.56% 17.61%	0.29%					0.01%	0.01%	0.02%
Grocery shopping 2 Going for a walk, run, or bike ride with others 1 Playing golf 1 Staying at a hotel for two nights 1 Sitting in a doctor's waiting room 1 Going to a library or museum 1 Eating in a restaurant (outside) 1 Walking in a busy downtown 1 Spending an hour at a playground 1 Moderate Risk: 5	1.16% 7.1 1.16% 7.1 1.34% 8.9 1.34% 8.9 1.34% 8.9	7.73% 7.73% 8.92%	12.99% 12.99%	17.61%		3.96%					VIO. 1.0	
Going for a walk, run, or bike ride with others 1 Playing golf Low-Moderate Risk: 4 Staying at a hotel for two nights 1 Sitting in a doctor's walting room 1 Going to a library or museum 2 Eating in a restaurant (outside) 1 Walking in a busy downtown 2 Spending an hour at a playground Moderate Risk: 5	1.16% 7.1 1.16% 7.1 1.34% 8.9 1.34% 8.9 1.34% 8.9	7.73% 7.73% 8.92%	12.99% 12.99%	17.61%			13.26%	22.29%	0.05%	0.71%	1.99%	2.36%
Playing golf Low-Moderate Risk: 4 Staying at a hotel for two nights Sitting in a doctor's waiting room Going to a library or museum Eating in a restaurant (outside) 1 walking in a busy downtown Spending an hour at a playground Moderate Risk: 5	1.16% 7.1 1.34% 8.9 1.34% 8.9 1.34% 8.9	7.73% 8.92%	12.99%			0.90%	1.51%	2.05%	0.00%	0.01%	0.02%	0.02%
Low-Moderate Risk: 4 Staying at a hotel for two nights Sitting in a doctor's waiting room Going to a library or museum Eating in a restaurant (outside) Walking in a busy downtown 1. Spending an hour at a playground Moderate Risk: 5	1.34% 8.9 1.34% 8.9 1.34% 8.9	8.92%		1	0.14%	0.90%	1.51%	2.05%	0.00%	0.01%	0.02%	0.02%
Staying at a hotel for two nights	1.34% 8.9 1.34% 8.9						1 100	210070			VI6272	
Sitting in a doctor's waiting room Going to a library or museum Eating in a restaurant (outside) 4 Walking in a busy downtown Spending an hour at a playground Moderate Risk: 5	1.34% 8.9 1.34% 8.9		15.01%	20.34%	0.16%	1.04%	1.75%	2.37%	0.00%	0.00%	0.00%	0.00%
Going to a library or museum Eating in a restaurant (outside) 1 Walking in a busy downtown Spending an hour at a playground Moderate Risk: 5	1.34% 8.9		15.01%	20.34%	0.16%	1.04%	1.75%	2.37%	0.00%	0.00%	0.00%	0.00%
Eating in a restaurant (outside) 1 Walking in a busy downtown 1 Spending an hour at a playground 1 Moderate Risks 5 1		8.92%	15.01%	20.34%	0.16%	1.04%	1.75%	2.37%	0.00%	0.00%	0.00%	0.00%
Walking in a busy downtown 1 Spending an hour at a playground 1 Moderate Risk: 5	1.3470	8.92%	15.01%	20.34%	0.16%	1.04%	1.75%	2.37%	0.00%	0.00%	0.00%	0.00%
Spending an hour at a playground Moderate Risk: 5	1.34% 8.9	8.92%	15.01%	20.34%	0.16%	1.04%	1.75%	2.37%	0.00%	0.00%	0.00%	0.00%
Moderate Risk: 5						1.04%		2.37%			0.00%	
	1.34%	8.92%	15.01%	20.34%	0.16%	1.0476	1.75%	2.31%	0.00%	0.00%	0.00%	0.00%
Having dinner at someone else's nouse	2 1 40/	10.400/	47 500/	20.469/	0.249/	4.05%	4 770/	2.070/	0.000/	0.400/	9.409/	0.100/
		10.48%	17.59%	29.46%	0.31%	1.05%	1.77%	2.97%	0.06%	0.16%	0.19%	0.19%
		10.17%	17.10%	28.74%	0.06%	0.19%	0.31%	0.53%	0.01%	0.03%	0.03%	0.04%
		10.32%	17.34%	29.10%	0.19%	0.62%	1.04%	1.75%	0.03%	0.09%	0.11%	0.11%
	3.09% 10.	10.32%	17.34%	29.10%	0.19%	0.62%	1.04%	1.75%	0.03%	0.09%	0.11%	0.11%
Moderate Risk: 6												
		13.75%	22.79%	36.72%	1.81%	6.04%	10.16%	23.16%	1.81%	1.53%	1.81%	2.45%
		6.12%	11.76%	28.21%	0.54%	1.81%	3.04%	10.16%	0.54%	0.46%	0.54%	1.07%
		9.94%	17.27%	32.47%	1.17%	3.92%	6.60%	16.66%	1.17%	0.99%	1.17%	1.76%
	3.74% 9.9	9.94%	17.27%	32.47%	1.17%	3.92%	6.60%	16.66%	1.17%	0.99%	1.17%	1.76%
Moderate-High Risk: 7				7				4				
Going to a hair salon or barbershop	4.72% 11.	11.74%	20.25%	32.93%	2.24%	5.72%	9.62%	19.33%	1.04%	0.96%	1.14%	1.47%
Eating in a restaurant (inside)	4.93% 8.8	8.86%	16.20%	26.69%	2.50%	4.97%	8.36%	14.07%	0.20%	0.33%	0.39%	0.39%
		11.74%	20.25%	32.93%	2.24%	5.72%	9.62%	19.33%	1.04%	0.96%	1.14%	1.47%
		11.74%	20.25%	32.93%	2.24%	5.72%	9.62%	19.33%	1.04%	0.96%	1.14%	1.47%
		11.74%	20.25%	32.93%	2.24%	5.72%	9.62%	19.33%	1.04%	0.96%	1.14%	1.47%
		11.74%	20.25%	32.93%	2.24%	5.72%	9.62%	19.33%	1.04%	0.96%	1.14%	1.47%
		11.74%	20.25%	32.93%	2.24%	5.72%	9.62%	19.33%	1.04%	0.96%	1.14%	1.47%
High Risk: 8					4			4				
	5.05% 12.	12.55%	21.64%	35.20%	2.39%	6.11%	10.28%	20.67%	1.11%	1.03%	1.22%	1.58%
		12.55%	21.64%	35.20%	2.39%	6.11%	10.28%	20.67%	1.11%	1.03%	1.22%	1.58%
		12.55%	21.64%	35.20%	2.39%	6.11%	10.28%	20.67%	1.11%	1.03%	1.22%	1.58%
		12.55%	21.64%	35.20%	2.39%	6.11%	10.28%	20.67%	1.11%	1.03%	1.22%	1.58%
Very High Risk: 9	3.0370	2.00%	ZIIVT/6	JOIL V	2.00,0	0.1176	TOLEO /C	20.01 /0		1.00%	Final /V	1100,0
	5.35% 13.	13.31%	22.96%	37.34%	2.54%	6.49%	10.91%	21.92%	1.18%	1.09%	1.29%	1.67%
		13.31%	22.96%	37.34%	2.54%	6.49%	10.91%	21.92%	1.18%	1.09%	1.29%	1.67%
<u> </u>		13.31%	22.96%	37.34%	2.54%	6.49%	10.91%	21.92%	1.18%	1.09%	1.29%	1.67%
		13.31%	22.96%	37.34%	2.54%	6.49%	10.91%	21.92%	1.18%	1.09%	1.29%	1.67%

Activities - General Risk & Ranking		Madera (No	Mask - No Distance)			Madera (Mas	k - Social Distance)		Madera	(Mask - Social Di	stance - Touchless (Reduce 1	ouches by Factor of 10)
ow Risk: 1	Low/Minimal Crowd	Moderate Crowd	Medium/Substantial Crowd	Highly Crowded	Low/Minimal Crowd	Moderate Crowd	Medium/Substantial Crowd	Highly Crowded	Low/Minimal Crowd	Moderate Crowd	Medium/Substantial Crowd	Highly Crowded
ening the mail	1.07%	7.14%	12.00%	16.27%	0.12%	0.83%	1.40%	1.89%	0.00%	0.01%	0.02%	0.02%
w Risk: 2												
etting restaurant takeout	1.52%	10.09%	16.97%	23.01%	0.18%	1.17%	1.97%	2.68%	0.00%	0.01%	0.02%	0.03%
umping gasoline	1.52%	10.09%	16.97%	23.01%	0.18%	1.17%	1.97%	2.68%	0.00%	0.01%	0.02%	0.03%
laying tennis	1.52%	10.09%	16.97%	23.01%	0.18%	1.17%	1.97%	2.68%	0.00%	0.01%	0.02%	0.03%
oing camping	1.52%	10.09%	16.97%	23.01%	0.18%	1.17%	1.97%	2.68%	0.00%	0.01%	0.02%	0.03%
ow-Moderate Risk: 3	110270	10.0070	10.01 /0	20.0.70	0.1070		1101 //	2.0070	0.007.0	0.0.70	0.0270	0.0070
rocery shopping	4.71%	7.49%	24.57%	46.97%	0.47%	6.34%	21.21%	35.67%	0.08%	1.13%	3.19%	3.77%
ping for a walk, run, or bike ride with others	1.86%	12.36%	20.79%	28.18%	0.22%	1.44%	2.42%	3.28%	0.00%	0.02%	0.03%	0.04%
aying golf	1.86%	12.36%	20.79%	28.18%	0.22%	1.44%	2.42%	3.28%	0.00%	0.02%	0.03%	0.04%
w-Moderate Risk: 4	1.007	12.0070	20.1070	201.070	0.2270			0.2070	0.007	0.0270	0.0070	0.0170
taying at a hotel for two nights	2.15%	14.27%	24.00%	32.54%	0.18%	1.17%	1.97%	2.68%	0.00%	0.00%	0.00%	0.00%
tting in a doctor's waiting room	2.15%	14.27%	24.00%	32.54%	0.18%	1.17%	1.97%	2.68%	0.00%	0.00%	0.00%	0.00%
oing to a library or museum	2.15%	14.27%	24.00%	32.54%	0.18%	1.17%	1.97%	2.68%	0.00%	0.00%	0.00%	0.00%
ating in a restaurant (outside)	2.15%	14.27%	24.00%	32.54%	0.18%	1.17%	1.97%	2.68%	0.00%	0.00%	0.00%	0.00%
alking in a busy downtown	2.15%	14.27%	24.00%	32.54%	0.18%	1.17%	1.97%	2.68%	0.00%	0.00%	0.00%	0.00%
pending an hour at a playground	2.15%	14.27%	24.00%	32.54%	0.18%	1.17%	1.97%	2.68%	0.00%	0.00%	0.00%	0.00%
oderate Risk: 5	2.1070	14.21 /0	24.0070	02.0470	0.1070	111170	1.01 /0	2.0070	0.0070	0.0070	0.0070	0.0070
iving dinner at someone else's house	5.02%	16.74%	28.06%	46.86%	0.50%	1.68%	2.83%	4.75%	0.09%	0.25%	0.30%	0.30%
ending a backvard barbecue	4.87%	16.26%	27.34%	45.95%	0.09%	0.30%	0.50%	0.85%	0.02%	0.05%	0.05%	0.06%
ing to a beach	4.94%	16.50%	27.70%	46.41%	0.30%	0.99%	1.66%	2.80%	0.05%	0.15%	0.18%	0.18%
opping at a mall	4.94%	16.50%	27.70%	46.41%	0.30%	0.99%	1.66%	2.80%	0.05%	0.15%	0.18%	0.18%
oderate Risk: 6	4.34 /0	10.50 /6	21.10/0	40.41/0	0.30 /6	0.55/6	1.00 /0	2.00 /0	0.0376	0.1370	0.10 /0	0.10/0
ending kids to school, camp, or day care	6.65%	21.78%	35.71%	55.88%	2.89%	9.67%	16.26%	37.06%	2.89%	2.45%	2.89%	3.92%
orking a week in an office building	5.31%	9.77%	18.72%	44.10%	0.86%	2.89%	4.86%	16.26%	0.86%	0.73%	0.86%	1.72%
rimming in a public pool	5.98%	15.77%	27.22%	49.99%	1.88%	6.28%	10.56%	26.66%	1.88%	1.59%	1.88%	2.82%
siting an elderly relative or friend in their home	5.98%	15.77%	27.22%	49.99%	1.88%	6.28%	10.56%	26.66%	1.88%	1.59%	1.88%	2.82%
oderate-High Risk: 7	J.30 /6	13.77/0	21.22/0	43.33 /6	1.00 /0	0.2076	10.30 /6	20.00 /6	1.00 /0	1.55/0	1.00 /0	2.02/0
oing to a hair salon or barbershop	7.53%	18.62%	31.82%	50.56%	3.58%	9.15%	15.39%	30.93%	1.66%	1.54%	1.82%	2.36%
iting in a restaurant (inside)	7.86%	14.08%	25.57%	41.49%	4.00%	7.96%	13.38%	22.50%	0.31%	0.53%	0.62%	0.62%
tending a wedding or funeral	7.53%	18.62%	31.82%	50.56%	3.58%	9.15%	15.39%	30.93%	1.66%	1.54%	1.82%	2.36%
	7.53%	18.62%	31.82%	50.56%	3.58%	9.15%	15.39%	30.93%	1.66%	1.54%	1.82%	2.36%
aveling by plane aying basketball	7.53%	18.62%	31.82%	50.56%	3.58%	9.15%	15.39%	30.93%	1.66%	1.54%	1.82%	2.36%
aying football	7.53%	18.62%	31.82%	50.56%	3.58%	9.15%	15.39%	30.93%	1.66%	1.54%	1.82%	2.36%
ugging or shaking hands when greeting a friend	7.53%	18.62%	31.82%	50.56%	3.58%	9.15%	15.39%	30.93%	1.66%	1.54%	1.82%	2.36%
igh Risk: 8	1.33/6	10.02 /0	31.02%	30.30%	3.30%	9.13/6	13.3976	30.93 /6	1.00/0	1.34%	1.0276	2.30/6
ating at a buffet	8.05%	19.91%	34.02%	54.05%	3.83%	9.78%	16.45%	33.06%	1.78%	1.65%	1.95%	2.52%
orking out at a gym	8.05%	19.91%	34.02%	54.05%	3.83%	9.78%	16.45%	33.06%	1.78%	1.65%	1.95%	2.52%
	8.05%	19.91%	34.02%	54.05%	3.83%	9.78%	16.45%	33.06%	1.78%	1.65%	1.95%	2.52%
oing to an amusement park oing to a movie theater	8.05%	19.91%	34.02%	54.05%	3.83%	9.78%	16.45%	33.06%	1.78%	1.65%	1.95%	2.52%
	0.03%	19.91%	34.UZ7 ₀	34.03%	3.03%	9.70%	10.43%	33.00%	1.70%	1.00%	1.90%	2.32%
ry High Risk: 9	8.54%	21.12%	36.08%	57.33%	4.06%	10.38%	17.45%	35.07%	1.89%	1.75%	2.07%	2.67%
tending a large music concert	8.54% 8.54%	21.12%	36.08%	57.33%	4.06%	10.38%	17.45%			1.75%	2.07%	2.67%
oing to a sports stadium								35.07%	1.89%			
tending a religious service with 500-plus worshipers	8.54%	21.12%	36.08%	57.33%	4.06%	10.38%	17.45%	35.07%	1.89%	1.75%	2.07%	2.67%
oing to a bar Fmail: Aillumina	8.54%	21.12%	36.08%	57.33%	4.6%)) 684-41	10.38%	17.45%	35.07%	1.89%	1.75%	2.07%	2.67%

Activities - General Risk & Ranking		Marin (No N	lask - No Distance)			Marin (Mask	- Social Distance)		Marin (Mask - Social Dis	tance - Touchless (Reduce	Touches by Factor of 10)
Low Risk: 1	Low/Minimal Crowd	Moderate Crowd	Medium/Substantial Crowd	Highly Crowded	Low/Minimal Crowd	Moderate Crowd	Medium/Substantial Crowd	Highly Crowded	Low/Minimal Crowd	Moderate Crowd	Medium/Substantial Crowd	Highly Crowded
pening the mail	0.46%	3.09%	5.19%	7.03%	0.05%	0.36%	0.60%	0.82%	0.00%	0.00%	0.01%	0.01%
ow Risk: 2						1000	No.					
Setting restaurant takeout	0.66%	4.36%	7.34%	9.95%	0.08%	0.51%	0.85%	1.16%	0.00%	0.01%	0.01%	0.01%
rumping gasoline	0.66%	4.36%	7.34%	9.95%	0.08%	0.51%	0.85%	1.16%	0.00%	0.01%	0.01%	0.01%
laying tennis	0.66%	4.36%	7.34%	9.95%	0.08%	0.51%	0.85%	1.16%	0.00%	0.01%	0.01%	0.01%
oing camping	0.66%	4.36%	7.34%	9.95%	0.08%	0.51%	0.85%	1.16%	0.00%	0.01%	0.01%	0.01%
ow-Moderate Risk: 3												
rocery shopping	2.04%	3.25%	10.79%	21.62%	0.20%	2.74%	9.17%	15.42%	0.04%	0.49%	1.38%	1.63%
oing for a walk, run, or bike ride with others	0.80%	5.34%	8.99%	12.18%	0.09%	0.62%	1.05%	1.42%	0.00%	0.01%	0.01%	0.02%
aying golf	0.80%	5.34%	8.99%	12.18%	0.09%	0.62%	1.05%	1.42%	0.00%	0.01%	0.01%	0.02%
ow-Moderate Risk: 4												
Staying at a hotel for two nights	0.93%	6.17%	10.38%	14.07%	0.11%	0.72%	1.21%	1.64%	0.00%	0.00%	0.00%	0.00%
itting in a doctor's waiting room	0.93%	6.17%	10.38%	14.07%	0.11%	0.72%	1.21%	1.64%	0.00%	0.00%	0.00%	0.00%
oing to a library or museum	0.93%	6.17%	10.38%	14.07%	0.11%	0.72%	1.21%	1.64%	0.00%	0.00%	0.00%	0.00%
ating in a restaurant (outside)	0.93%	6.17%	10.38%	14.07%	0.11%	0.72%	1.21%	1.64%	0.00%	0.00%	0.00%	0.00%
Valking in a busy downtown	0.93%	6.17%	10.38%	14.07%	0.11%	0.72%	1.21%	1.64%	0.00%	0.00%	0.00%	0.00%
Spending an hour at a playground	0.93%	6.17%	10.38%	14.07%	0.11%	0.72%	1.21%	1.64%	0.00%	0.00%	0.00%	0.00%
Moderate Risk: 5										10		
aving dinner at someone else's house	2.17%	7.25%	12.18%	20,44%	0.22%	0.73%	1,22%	2.05%	0.04%	0.11%	0.13%	0.13%
ttending a backyard barbecue	2.10%	7.03%	11.83%	19.88%	0.04%	0.13%	0.22%	0.37%	0.01%	0.02%	0.02%	0.03%
Going to a beach	2.14%	7.14%	12.00%	20.16%	0.13%	0.43%	0.72%	1.21%	0.02%	0.06%	0.08%	0.08%
hopping at a mall	2.14%	7.14%	12.00%	20.16%	0.13%	0.43%	0.72%	1,21%	0.02%	0.06%	0.08%	0.08%
Moderate Risk: 6	2.1470	111470	12.0070	20.1070	0.1070	0.4070	0.1270	112170	0.0270	0.0076	0.0070	0.5070
ending kids to school, camp, or day care	2.88%	9.57%	15.94%	26.11%	1.25%	4.18%	7.03%	16.02%	1.25%	1.06%	1.25%	1.69%
forking a week in an office building	2.30%	4.24%	8.16%	19.77%	0.37%	1.25%	2.10%	7.03%	0.37%	0.32%	0.37%	0.74%
	2.59%	6.90%	12.05%	22.94%	0.81%	2.71%	4.56%	11.52%	0.81%	0.69%	0.81%	1.22%
isiting an elderly relative or friend in their home	2.59%	6.90%	12.05%	22.94%	0.81%	2.71%	4.56%	11.52%	0.81%	0.69%	0.81%	1.22%
Moderate-High Risk: 7	2.55/0	0.3070	12.03 /0	22.5470	0.0170	2.7170	4.50 /0	11.02 /0	0.0170	0.0376	0.0170	1.22/0
Going to a hair salon or barbershop	3.27%	8.16%	14.15%	23.30%	1.55%	3.96%	6.65%	13.37%	0.72%	0.67%	0.79%	1.02%
ating in a restaurant (inside)	3.41%	6.15%	11.30%	18.76%	1.73%	3.44%	5.78%	9.73%	0.14%	0.23%	0.27%	0.27%
attending a wedding or funeral	3.27%	8.16%	14.15%	23.30%	1.55%	3.44%	6.65%	13.37%	0.72%	0.23%	0.79%	1.02%
Fraveling by plane	3.27%	8.16%	14.15%	23.30%	1.55%	3.96%	6.65%	13.37%	0.72%	0.67%	0.79%	1.02%
Playing basketball	3.27%	8.16%	14.15%	23.30%	1.55%	3.96%	6.65%	13.37%	0.72%	0.67%	0.79%	1.02%
laying football	3.27%	8.16%	14.15%	23.30%	1.55%	3.96%	6.65%	13.37%	0.72%	0.67%	0.79%	1.02%
ugging or shaking hands when greeting a friend	3.27%	8.16%	14.15%	23.30%	1.55%	3.96%	6.65%	13.37%	0.72%	0.67%	0.79%	1.02%
ligh Risk: 8	3.21 /0	0.1078	14.13/0	23.30 /6	1.33 /0	3.30 /6	0.03 /6	13.37 /0	0.12/0	0.07 /0	0.13/0	1.02 /0
ating at a buffet	3.49%	8.72%	15.12%	24.91%	1.65%	4.23%	7.11%	14.29%	0.77%	0.71%	0.84%	1.09%
•	3.49%	8.72%	15.12%	24.91%	1.65%	4.23%	7.11%	14.29%	0.77%	0.71%	0.84%	1.09%
orking out at a gym oing to an amusement park	3.49%	8.72%	15.12%	24.91%	1.65%	4.23%	7.11%	14.29%	0.77%	0.71%	0.84%	1.09%
·	3.49%		15.12%		1.65%					0.71%		1.09%
oing to a movie theater	3.49%	8.72%	13.12%	24.91%	1.03%	4.23%	7.11%	14.29%	0.77%	U./ 1%	0.84%	1.09%
ery High Risk: 9	2.740/	0.050/	40.040/	20 420/	4.750/	4.400/	7 540/	4E 400/	0.000/	0.700/	0.000/	4.400/
ttending a large music concert	3.71%	9.25%	16.04%	26.42%	1.75%	4.49%	7.54%	15.16%	0.82%	0.76%	0.89%	1.16%
ioing to a sports stadium	3.71%	9.25%	16.04%	26.42%	1.75%	4.49%	7.54%	15.16%	0.82%	0.76%	0.89%	1.16%
Attending a religious service with 500-plus worshipers	3.71%	9.25%	16.04%	26.42%	1.75%	4.49%	7.54%	15.16%	0.82%	0.76%	0.89%	1.16%
Going to a bar	3.71%	9.25%	16.04%	26.42%	1.75%	4.49%	7.54%	15.16%	0.82%	0.76%	0.89%	1.16%

Activities - General Risk & Ranking												
ow Risk: 1	Low/Minimal Crowd	Moderate Crowd	Medium/Substantial Crowd	Highly Crowded	Low/Minimal Crowd	Moderate Crowd	Medium/Substantial Crowd	Highly Crowded	Low/Minimal Crowd	Moderate Crowd	Medium/Substantial Crowd	Highly Crowded
ening the mail	0.31%	2.04%	3.43%	4.65%	0.04%	0.24%	0.40%	0.54%	0.00%	0.00%	0.01%	0.01%
w Risk: 2						1000						
etting restaurant takeout	0.43%	2.88%	4.85%	6.57%	0.05%	0.34%	0.56%	0.76%	0.00%	0.00%	0.01%	0.01%
mping gasoline	0.43%	2.88%	4.85%	6.57%	0.05%	0.34%	0.56%	0.76%	0.00%	0.00%	0.01%	0.01%
aying tennis	0.43%	2.88%	4.85%	6.57%	0.05%	0.34%	0.56%	0.76%	0.00%	0.00%	0.01%	0.01%
oing camping	0.43%	2.88%	4.85%	6.57%	0.05%	0.34%	0.56%	0.76%	0.00%	0.00%	0.01%	0.01%
w-Moderate Risk: 3												
ocery shopping	1.35%	2.15%	7.15%	14.45%	0.13%	1.81%	6.06%	10.19%	0.02%	0.32%	0.91%	1.08%
ing for a walk, run, or bike ride with others	0.53%	3.53%	5.94%	8.05%	0.06%	0.41%	0.69%	0.94%	0.00%	0.01%	0.01%	0.01%
aying golf	0.53%	3.53%	5.94%	8.05%	0.06%	0.41%	0.69%	0.94%	0.00%	0.01%	0.01%	0.01%
w-Moderate Risk: 4							100					
aying at a hotel for two nights	0.61%	4.08%	6.86%	9.29%	0.10%	0.67%	1.13%	1.53%	0.00%	0.00%	0.00%	0.00%
tting in a doctor's waiting room	0.61%	4.08%	6.86%	9.29%	0.10%	0.67%	1.13%	1.53%	0.00%	0.00%	0.00%	0.00%
oing to a library or museum	0.61%	4.08%	6.86%	9.29%	0.10%	0.67%	1.13%	1.53%	0.00%	0.00%	0.00%	0.00%
ating in a restaurant (outside)	0.61%	4.08%	6.86%	9.29%	0.10%	0.67%	1.13%	1.53%	0.00%	0.00%	0.00%	0.00%
alking in a busy downtown	0.61%	4.08%	6.86%	9.29%	0.10%	0.67%	1.13%	1.53%	0.00%	0.00%	0.00%	0.00%
pending an hour at a playground	0.61%	4.08%	6.86%	9.29%	0.10%	0.67%	1.13%	1.53%	0.00%	0.00%	0.00%	0.00%
oderate Risk: 5											i.	
ving dinner at someone else's house	1.43%	4.79%	8.06%	13.52%	0.14%	0.48%	0.81%	1.36%	0.03%	0.07%	0.09%	0.09%
tending a backyard barbecue	1.39%	4.65%	7.81%	13.14%	0.03%	0.09%	0.14%	0.24%	0.00%	0.01%	0.02%	0.02%
ping to a beach	1.41%	4.72%	7.93%	13.33%	0.08%	0.28%	0.48%	0.80%	0.02%	0.04%	0.05%	0.05%
opping at a mall	1.41%	4.72%	7.93%	13.33%	0.08%	0.28%	0.48%	0.80%	0.02%	0.04%	0.05%	0.05%
oderate Risk: 6												
ending kids to school, camp, or day care	1.90%	6.34%	10.60%	17.51%	0.83%	2.76%	4.64%	10.58%	0.83%	0.70%	0.83%	1.12%
orking a week in an office building	1.52%	2.80%	5.40%	13.16%	0.25%	0.83%	1.39%	4.64%	0.25%	0.21%	0.25%	0.49%
	1.71%	4.57%	8.00%	15.33%	0.54%	1.79%	3.02%	7.61%	0.54%	0.45%	0.54%	0.81%
siting an elderly relative or friend in their home	1.71%	4.57%	8.00%	15.33%	0.54%	1.79%	3.02%	7.61%	0.54%	0.45%	0.54%	0.81%
oderate-High Risk: 7												
ping to a hair salon or barbershop	2.16%	5.40%	9.40%	15.58%	1.02%	2.61%	4.39%	8.83%	0.47%	0.44%	0.52%	0.67%
ating in a restaurant (inside)	2.26%	4.07%	7.49%	12.50%	1.14%	2.27%	3.82%	6.43%	0.09%	0.15%	0.18%	0.18%
tending a wedding or funeral	2.16%	5.40%	9.40%	15.58%	1.02%	2.61%	4.39%	8.83%	0.47%	0.44%	0.52%	0.67%
raveling by plane	2.16%	5.40%	9.40%	15.58%	1.02%	2.61%	4.39%	8.83%	0.47%	0.44%	0.52%	0.67%
aying basketball	2.16%	5.40%	9.40%	15.58%	1.02%	2.61%	4.39%	8.83%	0.47%	0.44%	0.52%	0.67%
aying football	2.16%	5.40%	9.40%	15.58%	1.02%	2.61%	4.39%	8.83%	0.47%	0.44%	0.52%	0.67%
lugging or shaking hands when greeting a friend	2.16%	5.40%	9.40%	15.58%	1.02%	2.61%	4.39%	8.83%	0.47%	0.44%	0.52%	0.67%
igh Risk: 8												
ting at a buffet	2.31%	5.78%	10.05%	16.66%	1.09%	2.79%	4.70%	9.44%	0.51%	0.47%	0.56%	0.72%
orking out at a gym	2.31%	5.78%	10.05%	16.66%	1.09%	2.79%	4.70%	9.44%	0.51%	0.47%	0.56%	0.72%
ing to an amusement park	2.31%	5.78%	10.05%	16.66%	1.09%	2.79%	4.70%	9.44%	0.51%	0.47%	0.56%	0.72%
ing to a movie theater	2.31%	5.78%	10.05%	16.66%	1.09%	2.79%	4.70%	9.44%	0.51%	0.47%	0.56%	0.72%
ry High Risk: 9												
tending a large music concert	2.45%	6.13%	10.65%	17.67%	1.16%	2.96%	4.98%	10.01%	0.54%	0.50%	0.59%	0.76%
oing to a sports stadium	2.45%	6.13%	10.65%	17.67%	1.16%	2.96%	4.98%	10.01%	0.54%	0.50%	0.59%	0.76%
ttending a religious service with 500-plus worshipers	2.45%	6.13%	10.65%	17.67%	1.16%	2.96%	4.98%	10.01%	0.54%	0.50%	0.59%	0.76%
ioing to a bar	2.45%	6.13%	10.65%	17.67%	1.16%	2.96%	4.98%	10.01%	0.54%	0.50%	0.59%	0.76%

Activities - General Risk & Ranking		Mendocino (N	o Mask - No Distance)			Mendocino (M	ask - Social Distance)		Mendocir	no (Mask - Social I	Distance - Touchless (Redu	ice Touches by Factor of 10)
Low Risk: 1	Low/Minimal Crowd	Moderate Crowd	Medium/Substantial Crowd	Highly Crowded	Low/Minimal Crowd	Moderate Crowd	Medium/Substantial Crowd	Highly Crowded	Low/Minimal Crowd	Moderate Crowd	Medium/Substantial Crowd	Highly Crowded
Opening the mail	0.67%	4.48%	7.53%	10.21%	0.08%	0.52%	0.88%	1.19%	0.00%	0.01%	0.01%	0.01%
Low Risk: 2												
Getting restaurant takeout	0.95%	6.33%	10.65%	14.44%	0.11%	0.74%	1.24%	1.68%	0.00%	0.01%	0.01%	0.02%
Pumping gasoline	0.95%	6.33%	10.65%	14.44%	0.11%	0.74%	1.24%	1.68%	0.00%	0.01%	0.01%	0.02%
Playing tennis	0.95%	6.33%	10.65%	14.44%	0.11%	0.74%	1.24%	1.68%	0.00%	0.01%	0.01%	0.02%
Going camping	0.95%	6.33%	10.65%	14.44%	0.11%	0.74%	1,24%	1.68%	0.00%	0.01%	0.01%	0.02%
Low-Moderate Risk: 3				-								
Grocery shopping	2,96%	4.71%	15.59%	30.80%	0.30%	3.98%	13.31%	22.39%	0.05%	0.71%	2.00%	2.37%
Going for a walk, run, or bike ride with others	1.17%	7.76%	13.05%	17.69%	0.14%	0.90%	1.52%	2.06%	0.00%	0.01%	0.02%	0.02%
Playing golf	1.17%	7.76%	13.05%	17.69%	0.14%	0.90%	1.52%	2.06%	0.00%	0.01%	0.02%	0.02%
Low-Moderate Risk: 4							100					
Staying at a hotel for two nights	1.35%	8.96%	15.07%	20.42%	0.13%	0.85%	1.43%	1.94%	0.00%	0.00%	0.00%	0.00%
Sitting in a doctor's waiting room	1.35%	8.96%	15.07%	20.42%	0.13%	0.85%	1.43%	1.94%	0.00%	0.00%	0.00%	0.00%
Going to a library or museum	1.35%	8.96%	15.07%	20.42%	0.13%	0.85%	1.43%	1.94%	0.00%	0.00%	0.00%	0.00%
Eating in a restaurant (outside)	1.35%	8.96%	15.07%	20.42%	0.13%	0.85%	1.43%	1.94%	0.00%	0.00%	0.00%	0.00%
Walking in a busy downtown	1.35%	8.96%	15.07%	20.42%	0.13%	0.85%	1.43%	1.94%	0.00%	0.00%	0.00%	0.00%
Spending an hour at a playground	1.35%	8.96%	15.07%	20.42%	0.13%	0.85%	1.43%	1.94%	0.00%	0.00%	0.00%	0.00%
Moderate Risk: 5												
Having dinner at someone else's house	3.15%	10.52%	17.66%	29.59%	0.32%	1.05%	1.77%	2.98%	0.06%	0.16%	0.19%	0.19%
Attending a backyard barbecue	3.05%	10.21%	17.17%	28.86%	0.06%	0.19%	0.32%	0.53%	0.01%	0.03%	0.03%	0.04%
Going to a beach	3.10%	10.37%	17.42%	29.23%	0.19%	0.62%	1.04%	1.76%	0.03%	0.09%	0.11%	0.11%
Shopping at a mall	3.10%	10.37%	17.42%	29.23%	0.19%	0.62%	1.04%	1.76%	0.03%	0.09%	0.11%	0.11%
Moderate Risk: 6												
Sending kids to school, camp, or day care	4.18%	13.82%	22.92%	37.03%	1.81%	6.07%	10.20%	23.26%	1.81%	1.54%	1.81%	2.46%
Working a week in an office building	3.34%	6.15%	11.81%	28.39%	0.54%	1.81%	3.05%	10.20%	0.54%	0.46%	0.54%	1.08%
Swimming in a public pool	3.76%	9.98%	17.37%	32.71%	1.18%	3.94%	6.63%	16.73%	1.18%	1.00%	1.18%	1.77%
Visiting an elderly relative or friend in their home	3.76%	9.98%	17.37%	32.71%	1.18%	3.94%	6.63%	16.73%	1.18%	1.00%	1.18%	1.77%
Moderate-High Risk: 7				19								100
Going to a hair salon or barbershop	4.74%	11.80%	20.36%	33.18%	2.25%	5.74%	9.66%	19.41%	1.04%	0.97%	1.14%	1.48%
Eating in a restaurant (inside)	4.95%	8.90%	16.29%	26.87%	2.51%	4.99%	8.40%	14.13%	0.20%	0.33%	0.39%	0.39%
Attending a wedding or funeral	4.74%	11.80%	20.36%	33.18%	2.25%	5.74%	9.66%	19.41%	1.04%	0.97%	1.14%	1.48%
Traveling by plane	4.74%	11.80%	20.36%	33.18%	2.25%	5.74%	9.66%	19.41%	1.04%	0.97%	1.14%	1.48%
Playing basketball	4.74%	11.80%	20.36%	33.18%	2.25%	5.74%	9.66%	19.41%	1.04%	0.97%	1.14%	1.48%
Playing football	4.74%	11.80%	20.36%	33.18%	2.25%	5.74%	9.66%	19.41%	1.04%	0.97%	1.14%	1.48%
Hugging or shaking hands when greeting a friend	4.74%	11.80%	20.36%	33.18%	2.25%	5.74%	9.66%	19.41%	1.04%	0.97%	1.14%	1.48%
High Risk: 8												
Eating at a buffet	5.07%	12.61%	21.77%	35.47%	2.40%	6.14%	10.33%	20.75%	1.12%	1.04%	1.22%	1.58%
Working out at a gym	5.07%	12.61%	21.77%	35.47%	2.40%	6.14%	10.33%	20.75%	1.12%	1.04%	1.22%	1.58%
Going to an amusement park	5.07%	12.61%	21.77%	35.47%	2.40%	6.14%	10.33%	20.75%	1.12%	1.04%	1.22%	1.58%
Going to a movie theater	5.07%	12.61%	21.77%	35.47%	2.40%	6.14%	10.33%	20.75%	1.12%	1.04%	1.22%	1.58%
Very High Risk: 9												
Attending a large music concert	5.37%	13.38%	23.09%	37.62%	2.55%	6.51%	10.95%	22.01%	1.18%	1.10%	1.30%	1.68%
Going to a sports stadium	5.37%	13.38%	23.09%	37.62%	2.55%	6.51%	10.95%	22.01%	1.18%	1.10%	1.30%	1.68%
Attending a religious service with 500-plus worshipers	5.37%	13.38%	23.09%	37.62%	2.55%	6.51%	10.95%	22.01%	1.18%	1.10%	1.30%	1.68%
Going to a bar	5.37%	13.38%	23.09%	37.62%	2.55%	6.51%	10.95%	22.01%	1.18%	1.10%	1.30%	1.68%

tivities - General Risk & Ranking		Merced (No	Mask - No Distance)			Merced (Mas	k - Social Distance)		Merced	l (Mask - Social Di	stance - Touchless (Reduce To	ouches by Factor of 10)
w Risk: 1	Low/Minimal Crowd	Moderate Crowd	Medium/Substantial Crowd	Highly Crowded	Low/Minimal Crowd	Moderate Crowd	Medium/Substantial Crowd	Highly Crowded	Low/Minimal Crowd	Moderate Crowd	Medium/Substantial Crowd	Highly Crowded
ening the mail	1.12%	7.43%	12.49%	16.93%	0.13%	0.86%	1.45%	1.97%	0.00%	0.01%	0.02%	0.02%
/ Risk: 2												
ting restaurant takeout	1.58%	10.51%	17.67%	23.95%	0.18%	1.22%	2.05%	2.79%	0.00%	0.01%	0.02%	0.03%
nping gasoline	1.58%	10.51%	17.67%	23.95%	0.18%	1.22%	2.05%	2.79%	0.00%	0.01%	0.02%	0.03%
ying tennis	1.58%	10.51%	17.67%	23.95%	0.18%	1.22%	2.05%	2.79%	0.00%	0.01%	0.02%	0.03%
ing camping	1.58%	10.51%	17.67%	23.95%	0.18%	1.22%	2.05%	2.79%	0.00%	0.01%	0.02%	0.03%
w-Moderate Risk: 3	1,10070	10.0170	11.01 /0	20.007.0	01.070		2.00 //	2070	0.0070	0.01.70	0.0270	0.0070
ocery shopping	4.90%	7.80%	25.51%	48,35%	0.49%	6.60%	22.07%	37.13%	0.09%	1.17%	3,32%	3,93%
ing for a walk, run, or bike ride with others	1.94%	12.87%	21.64%	29.33%	0.23%	1.50%	2.52%	3.41%	0.00%	0.02%	0.03%	0.04%
rying golf	1.94%	12.87%	21.64%	29.33%	0.23%	1.50%	2.52%	3.41%	0.00%	0.02%	0.03%	0.04%
v-Moderate Risk: 4	110470	12.07 /6	21.0470	20.0070	0.2070	1.0070	2.02 /0	0.4170	0.0070	0.0270	0.0070	0.0470
ying at a hotel for two nights	2.23%	14.86%	24.99%	33.87%	0.21%	1.41%	2.37%	3.22%	0.00%	0.00%	0.00%	0.00%
ring in a doctor's waiting room	2.23%	14.86%	24.99%	33.87%	0.21%	1.41%	2.37%	3.22%	0.00%	0.00%	0.00%	0.00%
ing to a library or museum	2.23%	14.86%	24.99%	33.87%	0.21%	1.41%	2.37%	3.22%	0.00%	0.00%	0.00%	0.00%
ting in a restaurant (outside)	2.23%	14.86%	24.99%	33.87%	0.21%	1.41%	2.37%	3.22%	0.00%	0.00%	0.00%	0.00%
lking in a restaurant (outside)	2.23%	14.86%	24.99%	33.87%	0.21%	1.41%	2.37%	3.22%	0.00%	0.00%	0.00%	0.00%
ending an hour at a playground	2.23%	14.86%	24.99%	33.87%	0.21%	1.41%	2.37%	3.22%	0.00%	0.00%	0.00%	0.00%
oderate Risk: 5	2.2370	14.00%	24.99%	33.01 76	U.Z 1 70	1.4170	2.31 /0	3.2276	0.00%	0.00%	U.UU /6	0.0076
	F 000/	47 400/	00.400/	40.700/	0.500/	4.750/	0.040/	4.050/	0.000/	0.000/	0.040/	0.040/
ving dinner at someone else's house	5.23%	17.42%	29.18%	48.70%	0.52%	1.75%	2.94%	4.95%	0.09%	0.26%	0.31%	0.31%
ending a backyard barbecue	5.06%	16.93%	28.46%	47.83%	0.09%	0.31%	0.52%	0.88%	0.02%	0.05%	0.06%	0.06%
ing to a beach	5.15%	17.17%	28.82%	48.26%	0.31%	1.03%	1.73%	2.91%	0.05%	0.16%	0.18%	0.18%
opping at a mall	5.15%	17.17%	28.82%	48.26%	0.31%	1.03%	1.73%	2.91%	0.05%	0.16%	0.18%	0.18%
derate Risk: 6	0.040/	00.040/	00.000/	F7 070/	0.040/	40.000/	40.000/	00.570/	0.040/	0.550/	0.040/	4.000/
	6.91%	22.61%	36.96%	57.37%	3.01%	10.06%	16.92%	38.57%	3.01%	2.55%	3.01%	4.08%
	5.53%	10.16%	19.46%	45.61%	0.90%	3.01%	5.06%	16.92%	0.90%	0.76%	0.90%	1.79%
	6.22%	16.39%	28.21%	51.49%	1.95%	6.54%	10.99%	27.75%	1.95%	1.65%	1.95%	2.93%
siting an elderly relative or friend in their home	6.22%	16.39%	28.21%	51.49%	1.95%	6.54%	10.99%	27.75%	1.95%	1.65%	1.95%	2.93%
oderate-High Risk: 7												
ing to a hair salon or barbershop	7.84%	19.34%	32.96%	52.04%	3.73%	9.53%	16.02%	32.19%	1.73%	1.61%	1.90%	2.45%
ing in a restaurant (inside)	8.17%	14.63%	26.51%	42.85%	4.17%	8.28%	13.93%	23.43%	0.33%	0.55%	0.65%	0.65%
ending a wedding or funeral	7.84%	19.34%	32.96%	52.04%	3.73%	9.53%	16.02%	32.19%	1.73%	1.61%	1.90%	2.45%
aveling by plane	7.84%	19.34%	32.96%	52.04%	3.73%	9.53%	16.02%	32.19%	1.73%	1.61%	1.90%	2.45%
aying basketball	7.84%	19.34%	32.96%	52.04%	3.73%	9.53%	16.02%	32.19%	1.73%	1.61%	1.90%	2.45%
aying football	7.84%	19.34%	32.96%	52.04%	3.73%	9.53%	16.02%	32.19%	1.73%	1.61%	1.90%	2.45%
gging or shaking hands when greeting a friend	7.84%	19.34%	32.96%	52.04%	3.73%	9.53%	16.02%	32.19%	1.73%	1.61%	1.90%	2.45%
gh Risk: 8												
ing at a buffet	8.38%	20.68%	35.24%	55.63%	3.98%	10.18%	17.13%	34.42%	1.85%	1.72%	2.03%	2.62%
rking out at a gym	8.38%	20.68%	35.24%	55.63%	3.98%	10.18%	17.13%	34.42%	1.85%	1.72%	2.03%	2.62%
ng to an amusement park	8.38%	20.68%	35.24%	55.63%	3.98%	10.18%	17.13%	34.42%	1.85%	1.72%	2.03%	2.62%
ng to a movie theater	8.38%	20.68%	35.24%	55.63%	3.98%	10.18%	17.13%	34.42%	1.85%	1.72%	2.03%	2.62%
y High Risk: 9												
ending a large music concert	8.88%	21.93%	37.38%	59.00%	4.22%	10.80%	18.16%	36.50%	1.96%	1.82%	2.15%	2.78%
ing to a sports stadium	8.88%	21.93%	37.38%	59.00%	4.22%	10.80%	18.16%	36.50%	1.96%	1.82%	2.15%	2.78%
ending a religious service with 500-plus worshipers	8.88%	21.93%	37.38%	59.00%	4.22%	10.80%	18.16%	36.50%	1.96%	1.82%	2.15%	2.78%
ing to a bar	8.88%	21.93%	37.38%	59.00%	4,22%	10.80%	18.16%	36.50%	1.96%	1.82%	2.15%	2.78%

Activities - General Risk & Ranking		Modoc (No	Mask - No Distance)			Modoc (Mas	k - Social Distance)		Modoc	(Mask - Social Di	stance - Touchless (Reduce	Touches by Factor of 10)
Low Risk: 1	Low/Minimal Crowd	Moderate Crowd	Medium/Substantial Crowd	Highly Crowded	Low/Minimal Crowd	Moderate Crowd	Medium/Substantial Crowd	Highly Crowded	Low/Minimal Crowd	Moderate Crowd	Medium/Substantial Crowd	Highly Crowded
Opening the mail	1.90%	12.61%	21.20%	28.74%	0.22%	1.47%	2.47%	3.34%	0.00%	0.01%	0.02%	0.03%
Low Risk: 2						1000	THE CONTRACT					
Getting restaurant takeout	2.68%	17.83%	29.99%	40.64%	0.31%	2.07%	3.49%	4.73%	0.00%	0.02%	0.04%	0.05%
Pumping gasoline	2.68%	17.83%	29.99%	40.64%	0.31%	2.07%	3.49%	4.73%	0.00%	0.02%	0.04%	0.05%
Playing tennis	2.68%	17.83%	29.99%	40.64%	0.31%	2.07%	3.49%	4.73%	0.00%	0.02%	0.04%	0.05%
Going camping	2.68%	17.83%	29.99%	40.64%	0.31%	2.07%	3.49%	4.73%	0.00%	0.02%	0.04%	0.05%
Low-Moderate Risk: 3												
Grocery shopping	8.31%	13.15%	41.92%	70.71%	0.83%	11.21%	37.47%	63.01%	0.15%	1.99%	5.64%	6.66%
Going for a walk, run, or bike ride with others	3.28%	21.84%	36.73%	49.78%	0.38%	2.54%	4.27%	5.79%	0.00%	0.03%	0.04%	0.06%
Playing golf	3.28%	21.84%	36.73%	49.78%	0.38%	2.54%	4.27%	5.79%	0.00%	0.03%	0.04%	0.06%
Low-Moderate Risk: 4							333					
Staying at a hotel for two nights	3,79%	25.22%	42.41%	57.48%	0.44%	2.93%	4.93%	6.68%	0.00%	0.00%	0.00%	0.01%
Sitting in a doctor's waiting room	3.79%	25.22%	42.41%	57.48%	0.44%	2.93%	4.93%	6.68%	0.00%	0.00%	0.00%	0.01%
Going to a library or museum	3.79%	25.22%	42.41%	57.48%	0.44%	2.93%	4.93%	6.68%	0.00%	0.00%	0.00%	0.01%
Eating in a restaurant (outside)	3.79%	25.22%	42.41%	57.48%	0.44%	2.93%	4.93%	6.68%	0.00%	0.00%	0.00%	0.01%
Walking in a restaurant (outside)	3.79%	25.22%	42.41%	57.48%	0.44%	2.93%	4.93%	6.68%	0.00%	0.00%	0.00%	0.01%
Spending an hour at a playground	3.79%	25.22%	42.41%	57.48%	0.44%	2.93%	4.93%	6.68%	0.00%	0.00%	0.00%	0.01%
Moderate Risk: 5	3.13/0	ZJ.ZZ /0	42.41/0	37.40/0	0.4470	2.55 /6	4.33 /0	0.0078	0.00 /0	0.00 /6	0.00 /0	0.0176
Having dinner at someone else's house	8.86%	29.43%	49.09%	81.15%	0.89%	2.97%	4.99%	8.40%	0.16%	0.45%	0.53%	0.53%
Š												
Attending a backyard barbecue	8.60%	28.72%	48.26%	81.02%	0.16%	0.53%	0.89%	1.49%	0.03%	0.08%	0.09%	0.10%
Going to a beach	8.73%	29.08%	48.67%	81.08%	0.52%	1.75%	2.94%	4.94%	0.09%	0.26%	0.31%	0.31%
Shopping at a mall	8.73%	29.08%	48.67%	81.08%	0.52%	1.75%	2.94%	4.94%	0.09%	0.26%	0.31%	0.31%
Moderate Risk: 6												
Sending kids to school, camp, or day care	11.66%	37.12%	58.44%	80.32%	5.11%	17.08%	28.72%	65.47%	5.11%	4.32%	5.11%	6.92%
Working a week in an office building	9.37%	17.11%	32.50%	71.39%	1.53%	5.11%	8.59%	28.72%	1.53%	1.29%	1.53%	3.04%
Swimming in a public pool	10.51%	27.12%	45.47%	75.86%	3.32%	11.09%	18.65%	47.09%	3.32%	2.81%	3.32%	4.98%
Visiting an elderly relative or friend in their home	10.51%	27.12%	45.47%	75.86%	3.32%	11.09%	18.65%	47.09%	3.32%	2.81%	3.32%	4.98%
Moderate-High Risk: 7												
Going to a hair salon or barbershop	13.20%	31.92%	52.64%	75.80%	6.32%	16.17%	27.19%	54.64%	2.94%	2.73%	3.22%	4.16%
Eating in a restaurant (inside)	13.75%	24.34%	42.95%	65.66%	7.07%	14.06%	23.64%	39.76%	0.55%	0.93%	1.10%	1.10%
Attending a wedding or funeral	13.20%	31.92%	52.64%	75.80%	6.32%	16.17%	27.19%	54.64%	2.94%	2.73%	3.22%	4.16%
Traveling by plane	13.20%	31.92%	52.64%	75.80%	6.32%	16.17%	27.19%	54.64%	2.94%	2.73%	3.22%	4.16%
Playing basketball	13.20%	31.92%	52.64%	75.80%	6.32%	16.17%	27.19%	54.64%	2.94%	2.73%	3.22%	4.16%
Playing football	13.20%	31.92%	52.64%	75.80%	6.32%	16.17%	27.19%	54.64%	2.94%	2.73%	3.22%	4.16%
Hugging or shaking hands when greeting a friend	13.20%	31.92%	52.64%	75.80%	6.32%	16.17%	27.19%	54.64%	2.94%	2.73%	3.22%	4.16%
High Risk: 8												
Eating at a buffet	14.11%	34.12%	56.28%	81.04%	6.76%	17.28%	29.07%	58.41%	3.14%	2.91%	3.44%	4.45%
Working out at a gym	14.11%	34.12%	56.28%	81.04%	6.76%	17.28%	29.07%	58.41%	3.14%	2.91%	3.44%	4.45%
Going to an amusement park	14.11%	34.12%	56.28%	81.04%	6.76%	17.28%	29.07%	58.41%	3.14%	2.91%	3.44%	4.45%
Going to a movie theater	14.11%	34.12%	56.28%	81.04%	6.76%	17.28%	29.07%	58.41%	3.14%	2.91%	3.44%	4.45%
Very High Risk: 9												
Attending a large music concert	14.96%	36.19%	59.69%	85.95%	7.17%	18.33%	30.83%	61.96%	3.33%	3.09%	3.65%	4.72%
Going to a sports stadium	14.96%	36.19%	59.69%	85.95%	7.17%	18.33%	30.83%	61.96%	3.33%	3.09%	3.65%	4.72%
Attending a religious service with 500-plus worshipers	14.96%	36.19%	59.69%	85.95%	7.17%	18.33%	30.83%	61.96%	3.33%	3.09%	3.65%	4.72%
Going to a bar	14.96%	36.19%	59.69%	85.95%	7.17%	18.33%	30.83%	61.96%	3.33%	3.09%	3.65%	4.72%

Activities - General Risk & Ranking		Mono (No N	Mask - No Distance)			Mono (Mask	c - Social Distance)		Mono (Mask - Social Distance - Touchless (Reduce Touches by Factor of 10)				
Low Risk: 1	Low/Minimal Crowd	Moderate Crowd	Medium/Substantial Crowd	Highly Crowded	Low/Minimal Crowd	Moderate Crowd	Medium/Substantial Crowd	Highly Crowded	Low/Minimal Crowd	Moderate Crowd	Medium/Substantial Crowd	Highly Crowded	
Opening the mail	3,20%	21.31%	35.83%	45.55%	0.37%	2.48%	4.17%	5.65%	0.00%	0.02%	0.04%	0.06%	
Low Risk: 2													
Getting restaurant takeout	4.53%	30.13%	50.67%	64.41%	0.53%	3.50%	5.89%	7.99%	0.01%	0.03%	0.06%	0.08%	
Pumping gasoline	4.53%	30.13%	50.67%	64.41%	0.53%	3.50%	5.89%	7.99%	0.01%	0.03%	0.06%	0.08%	
Playing tennis	4.53%	30.13%	50.67%	64.41%	0.53%	3.50%	5.89%	7.99%	0.01%	0.03%	0.06%	0.08%	
Going camping	4.53%	30.13%	50.67%	64.41%	0.53%	3.50%	5.89%	7.99%	0.01%	0.03%	0.06%	0.08%	
Low-Moderate Risk: 3	4.5570	30.1370	30.01 /0	04.4170	0.0070	3.3070	3.0370	1.5576	0.0170	0.0370	0.0070	0.0076	
Grocery shopping	14.02%	21.96%	66.39%	78.89%	1.41%	18.94%	63.31%	78.89%	0.25%	3.37%	9.52%	11,26%	
Going for a walk, run, or bike ride with others	5.55%	36.90%	62.06%	78.89%	0.65%	4.29%	7.22%	9.78%	0.01%	0.04%	0.07%	0.10%	
	5.55%	36.90%	62.06%	78.89%	0.65%	4.29%	7.22%	9.78%	0.01%	0.04%	0.07%	0.10%	
Playing golf Low-Moderate Risk: 4	3.33%	30.30%	02.00%	10.0976	0.03%	4.25%	1.2270	9.1076	0.0176	0.0476	0.07 76	0.10%	
Staying at a hotel for two nights	6.41%	42.61%	71.66%	91.09%	0.75%	4.96%	8.33%	11.30%	0.00%	0.01%	0.01%	0.02%	
, ,	6.41%	42.61%	71.66%		0.75%	4.96%	8.33%	11.30%		0.01%	0.01%	0.02%	
Sitting in a doctor's waiting room	_			91.09%					0.00%	 			
Going to a library or museum	6.41%	42.61%	71.66%	91.09%	0.75%	4.96%	8.33%	11.30%	0.00%	0.01%	0.01%	0.02%	
Eating in a restaurant (outside)	6.41%	42.61%	71.66%	91.09%	0.75%	4.96%	8.33%	11.30%	0.00%	0.01%	0.01%	0.02%	
Walking in a busy downtown	6.41%	42.61%	71.66%	91.09%	0.75%	4.96%	8.33%	11.30%	0.00%	0.01%	0.01%	0.02%	
Spending an hour at a playground	6.41%	42.61%	71.66%	91.09%	0.75%	4.96%	8.33%	11.30%	0.00%	0.01%	0.01%	0.02%	
Moderate Risk: 5													
Having dinner at someone else's house	14.95%	49.32%	81.52%	84.09%	1.50%	5.02%	8.44%	14.19%	0.27%	0.75%	0.89%	0.89%	
Attending a backyard barbecue	14.52%	48.49%	81.41%	84.09%	0.27%	0.89%	1.50%	2.52%	0.05%	0.13%	0.16%	0.16%	
Going to a beach	14.74%	48.90%	81.46%	84.09%	0.88%	2.95%	4.97%	8.36%	0.16%	0.44%	0.53%	0.53%	
Shopping at a mall	14.74%	48.90%	81.46%	84.09%	0.88%	2.95%	4.97%	8.36%	0.16%	0.44%	0.53%	0.53%	
Moderate Risk: 6													
Sending kids to school, camp, or day care	19.47%	58.67%	84.56%	74.55%	8.63%	28.86%	48.53%	86.03%	8.63%	7.30%	8.63%	11.70%	
Working a week in an office building	15.78%	28.50%	53.24%	86.03%	2.58%	8.63%	14.51%	48.53%	2.58%	2.18%	2.58%	5.13%	
Swimming in a public pool	17.62%	43.58%	68.90%	80.29%	5.61%	18.74%	31.52%	67.28%	5.61%	4.74%	5.61%	8.42%	
Visiting an elderly relative or friend in their home	17.62%	43.58%	68.90%	80.29%	5.61%	18.74%	31.52%	67.28%	5.61%	4.74%	5.61%	8.42%	
Moderate-High Risk: 7													
Going to a hair salon or barbershop	21.98%	50.99%	78.12%	83.38%	10.69%	27.32%	45.95%	79.56%	4.97%	4.60%	5.44%	7.04%	
Eating in a restaurant (inside)	22.86%	39.53%	65.89%	86.03%	11.95%	23.75%	39.95%	67.19%	0.93%	1.57%	1.85%	1.85%	
Attending a wedding or funeral	21.98%	50.99%	78.12%	83.38%	10.69%	27.32%	45.95%	79.56%	4.97%	4.60%	5.44%	7.04%	
Traveling by plane	21.98%	50.99%	78.12%	83.38%	10.69%	27.32%	45.95%	79.56%	4.97%	4.60%	5.44%	7.04%	
Playing basketball	21.98%	50.99%	78.12%	83.38%	10.69%	27.32%	45.95%	79.56%	4.97%	4.60%	5.44%	7.04%	
Playing football	21.98%	50.99%	78.12%	83.38%	10.69%	27.32%	45.95%	79.56%	4.97%	4.60%	5.44%	7.04%	
Hugging or shaking hands when greeting a friend	21.98%	50.99%	78.12%	83.38%	10.69%	27.32%	45.95%	79.56%	4.97%	4.60%	5.44%	7.04%	
High Risk: 8													
Eating at a buffet	23.49%	54.51%	83.52%	89.14%	11.42%	29.21%	49.12%	85.05%	5.31%	4.92%	5.82%	7.52%	
Working out at a gym	23.49%	54.51%	83.52%	89.14%	11.42%	29.21%	49.12%	85.05%	5.31%	4.92%	5.82%	7.52%	
Going to an amusement park	23.49%	54.51%	83.52%	89.14%	11.42%	29.21%	49.12%	85.05%	5.31%	4.92%	5.82%	7.52%	
Going to a movie theater	23.49%	54.51%	83.52%	89.14%	11.42%	29.21%	49.12%	85.05%	5.31%	4.92%	5.82%	7.52%	
Very High Risk: 9													
Attending a large music concert	24.92%	57.82%	88.58%	94.55%	12.12%	30.98%	52.10%	90.21%	5.63%	5.22%	6.17%	7.98%	
Going to a sports stadium	24.92%	57.82%	88.58%	94.55%	12.12%	30.98%	52.10%	90.21%	5.63%	5.22%	6.17%	7.98%	
Attending a religious service with 500-plus worshipers	24.92%	57.82%	88.58%	94.55%	12.12%	30.98%	52.10%	90.21%	5.63%	5.22%	6.17%	7.98%	
Going to a bar	24.92%	57.82%	88.58%	94.55%	12.12%	30.98%	52.10%	90.21%	5.63%	5.22%	6.17%	7.98%	
oomig to a nar	24.32 /0	J1.02/0	00.0070	J7.5576	12.12/0	30.30 /0	J2.10/0	JU.Z 1 /0	3.0370	J.LL /0	U.11 /U	1.50/0	

tivities - General Risk & Ranking		Monterey (No	Mask - No Distance)			Monterey (Ma	sk - Social Distance)		Montere	Monterey (Mask - Social Distance - Touchless (Reduce Touches by Factor of 10)			
v Risk: 1	LowMinimal Crowd	Moderate Crowd	Medium/Substantial Crowd	Highly Crowded	Low/Minimal Crowd	Moderate Crowd	Medium/Substantial Crowd	Highly Crowded	Low/Minimal Crowd	Moderate Crowd	Medium/Substantial Crowd	Highly Crowded	
ening the mail	1.18%	7.84%	13.19%	17.88%	0.14%	0.91%	1.53%	2.08%	0.00%	0.01%	0.02%	0.02%	
/ Risk: 2	11.070	110170	1011070	1110070	011.70	0.0170	110070	2.0070	0.0070	0.0170	0.0270	0.02,0	
ting restaurant takeout	1.67%	11.09%	18.66%	25.29%	0.19%	1.29%	2.17%	2.94%	0.00%	0.01%	0.02%	0.03%	
nping gasoline	1.67%	11.09%	18.66%	25.29%	0.19%	1.29%	2.17%	2.94%	0.00%	0.01%	0.02%	0.03%	
ying tennis	1.67%	11.09%	18.66%	25.29%	0.19%	1.29%	2.17%	2.94%	0.00%	0.01%	0.02%	0.03%	
ing camping	1.67%	11.09%	18.66%	25.29%	0.19%	1.29%	2.17%	2.94%	0.00%	0.01%	0.02%	0.03%	
v-Moderate Risk: 3	1.07 /0	11.0370	10.00 /0	23.2370	0.1370	1.2370	2.11 /0	2.5470	0.0070	0.0170	0.0270	0.0070	
ocery shopping	5,18%	8.23%	26.92%	50.91%	0.52%	6.97%	23.31%	39.20%	0.09%	1.24%	3.51%	4.15%	
ing for a walk, run, or bike ride with others	2.04%	13.59%	22.85%	30.97%	0.24%	1.58%	2.66%	3.60%	0.00%	0.02%	0.03%	0.04%	
ying golf	2.04%	13.59%	22.85%	30.97%	0.24%	1.58%	2.66%	3.60%	0.00%	0.02%	0.03%	0.04%	
v-Moderate Risk: 4	2.04 /0	13.3370	ZZ.0J /0	30.31 /6	0.24 /0	1.30 /0	2.00 /6	3.00 /6	0.0076	0.02 /0	0.03 /6	0.04/0	
ying at a hotel for two nights	2.36%	15.69%	26.38%	35.76%	0.19%	1.29%	2.17%	2.94%	0.00%	0.00%	0.00%	0.00%	
ting in a doctor's waiting room	2.36%	15.69%	26.38%	35.76%	0.19%	1.29%	2.17%	2.94%	0.00%	0.00%	0.00%	0.00%	
ing to a library or museum	2.36%	15.69%	26.38%	35.76%	0.19%	1.29%	2.17%	2.94%	0.00%	0.00%	0.00%	0.00%	
	2.36%	15.69%	26.38%	35.76%	0.19%	1.29%	2.17%	2.94%	0.00%	0.00%	0.00%	0.00%	
ing in a restaurant (outside) Iking in a busy downtown	2.36%	15.69%	26.38%	35.76%	0.19%	1.29%	2.17%	2.94%	0.00%	0.00%	0.00%	0.00%	
	2.36%	15.69%	26.38%	35.76%	0.19%	1.29%	2.17%	2.94%	0.00%	0.00%	0.00%	0.00%	
ending an hour at a playground	2.30%	13.09%	20.30%	33./0%	0.19%	1.29%	2.17%	2.94%	0.00%	0.00%	0.00%	0.00%	
derate Risk: 5	F F00/	40.000/	00.040/	F4 440/	0.550/	4.050/	0.440/	F 000/	0.400/	0.000/	0.000/	0.000/	
ring dinner at someone else's house	5.52%	18.39%	30.81%	51.41%	0.55%	1.85%	3.11%	5.22%	0.10%	0.28%	0.33%	0.33%	
ending a backyard barbecue	5.35%	17.88%	30.05%	50.50%	0.10%	0.33%	0.55%	0.93%	0.02%	0.05%	0.06%	0.06%	
ing to a beach	5.43%	18.13%	30.43%	50.95%	0.33%	1.09%	1.83%	3.08%	0.06%	0.16%	0.19%	0.19%	
opping at a mall	5.43%	18.13%	30.43%	50.95%	0.33%	1.09%	1.83%	3.08%	0.06%	0.16%	0.19%	0.19%	
derate Risk: 6	7.000/	00.000/	00.000/	00.050/	0.400/	40.000/	47.070/	40 700/	0.400/	0.000/	0.400/	4.040/	
	7.30%	23.86%	38.98%	60.35%	3.18%	10.62%	17.87%	40.73%	3.18%	2.69%	3.18%	4.31%	
orking a week in an office building	5.84%	10.72%	20.54%	48.09%	0.95%	3.18%	5.34%	17.87%	0.95%	0.80%	0.95%	1.89%	
	6.57%	17.29%	29.76%	54.22%	2.06%	6.90%	11.61%	29.30%	2.06%	1.75%	2.06%	3.10%	
siting an elderly relative or friend in their home	6.57%	17.29%	29.76%	54.22%	2.06%	6.90%	11.61%	29.30%	2.06%	1.75%	2.06%	3.10%	
oderate-High Risk: 7	0.070/	00.440/	0.4.700/	E4 700/	0.000/	40.000/	40.000/	00 000/	4 000/	4 700/	0.000/	0.500/	
ing to a hair salon or barbershop	8.27%	20.41%	34.76%	54.79%	3.93%	10.06%	16.92%	33.99%	1.83%	1.70%	2.00%	2.59%	
ting in a restaurant (inside)	8.63%	15.45%	27.97%	45.15%	4.40%	8.75%	14.71%	24.74%	0.34%	0.58%	0.68%	0.68%	
ending a wedding or funeral	8.27%	20.41%	34.76%	54.79%	3.93%	10.06%	16.92%	33.99%	1.83%	1.70%	2.00%	2.59%	
aveling by plane	8.27%	20.41%	34.76%	54.79%	3.93%	10.06%	16.92%	33.99%	1.83%	1.70%	2.00%	2.59%	
aying basketball	8.27%	20.41%	34.76%	54.79%	3.93%	10.06%	16.92%	33.99%	1.83%	1.70%	2.00%	2.59%	
ying football	8.27%	20.41%	34.76%	54.79%	3.93%	10.06%	16.92%	33.99%	1.83%	1.70%	2.00%	2.59%	
gging or shaking hands when greeting a friend	8.27%	20.41%	34.76%	54.79%	3.93%	10.06%	16.92%	33.99%	1.83%	1.70%	2.00%	2.59%	
gh Risk: 8													
ting at a buffet	8.84%	21.82%	37.16%	58.57%	4.21%	10.75%	18.08%	36.34%	1.95%	1.81%	2.14%	2.77%	
rking out at a gym	8.84%	21.82%	37.16%	58.57%	4.21%	10.75%	18.08%	36.34%	1.95%	1.81%	2.14%	2.77%	
ng to an amusement park	8.84%	21.82%	37.16%	58.57%	4.21%	10.75%	18.08%	36.34%	1.95%	1.81%	2.14%	2.77%	
ng to a movie theater	8.84%	21.82%	37.16%	58.57%	4.21%	10.75%	18.08%	36.34%	1.95%	1.81%	2.14%	2.77%	
y High Risk: 9		New											
ending a large music concert	9.38%	23.14%	39.42%	62.12%	4.46%	11.40%	19.18%	38.54%	2.07%	1.92%	2.27%	2.94%	
ing to a sports stadium	9.38%	23.14%	39.42%	62.12%	4.46%	11.40%	19.18%	38.54%	2.07%	1.92%	2.27%	2.94%	
ending a religious service with 500-plus worshipers	9.38%	23.14%	39.42%	62.12%	4.46%	11.40%	19.18%	38.54%	2.07%	1.92%	2.27%	2.94%	
ing to a bar	9.38%	23.14%	39.42%	62.12%	4.46%	11.40%	19.18%	38.54%	2.07%	1.92%	2.27%	2.94%	

Activities - General Risk & Ranking		Napa (No N	Mask - No Distance)			Napa (Mask	sk - Social Distance)		Napa	Napa (Mask - Social Distance - Touchless (Reduce Touches by Factor of 10)				
v Risk: 1	Low/Minimal Crowd	d Moderate Crowd	Medium/Substantial Crowd	Highly Crowded	Low/Minimal Crowd	Moderate Crowd	Medium/Substantial Crowd	Highly Crowded	Low/Minimal Crowd	Moderate Crowd	Medium/Substantial Crowd	Highly Crowded		
ening the mail	1.10%	7.30%	12.28%	16.64%	0.13%	0.85%	1.43%	1.94%	0.00%	0.01%	0.02%	0.02%		
r Risk: 2		· '				The second	The same of			'				
tting restaurant takeout	1.55%	10.32%	17.36%	23.53%	0.18%	1.20%	2.02%	2.74%	0.00%	0.01%	0.02%	0.03%		
mping gasoline	1.55%	10.32%	17.36%	23.53%	0.18%	1.20%	2.02%	2.74%	0.00%	0.01%	0.02%	0.03%		
aying tennis	1.55%	10.32%	17.36%	23.53%	0.18%	1.20%	2.02%	2.74%	0.00%	0.01%	0.02%	0.03%		
ing camping	1.55%	10.32%	17.36%	23.53%	0.18%	1.20%	2.02%	2.74%	0.00%	0.01%	0.02%	0.03%		
v-Moderate Risk: 3														
ocery shopping	4.82%	7.66%	25.04%	47.27%	0.48%	6.49%	21.69%	36.49%	0.09%	1.15%	3.26%	3.86%		
ing for a walk, run, or bike ride with others	1.90%	12.64%	21.27%	28.82%	0.22%	1.47%	2.47%	3.35%	0.00%	0.02%	0.03%	0.04%		
aying golf	1.90%	12.64%	21.27%	28.82%	0.22%	1.47%	2.47%	3,35%	0.00%	0.02%	0.03%	0.04%		
w-Moderate Risk: 4		12.00					1000	0.0070				-		
aying at a hotel for two nights	2,20%	14.60%	24.56%	33,28%	0.26%	1.70%	2.86%	3.87%	0.00%	0.00%	0.00%	0.00%		
ting in a doctor's waiting room	2.20%	14.60%	24.56%	33.28%	0.26%	1.70%	2.86%	3.87%	0.00%	0.00%	0.00%	0.00%		
ing to a library or museum	2.20%	14.60%	24.56%	33.28%	0.26%	1.70%	2.86%	3.87%	0.00%	0.00%	0.00%	0.00%		
ting in a restaurant (outside)	2.20%	14.60%	24.56%	33.28%	0.26%	1.70%	2.86%	3.87%	0.00%	0.00%	0.00%	0.00%		
, ,	2.20%	14.60%	24.56%	33.28%	0.26%	1.70%	2.86%	3.87%	0.00%	0.00%	0.00%	0.00%		
alking in a busy downtown	2.20%	14.60%	24.56%	33.28%	0.26%	1.70%	2.86%	3.87%	0.00%	0.00%	0.00%	0.00%		
pending an hour at a playground	2.2070	14.00%	24.30%	33.20%	0.20%	1.70%	2.00%	3.01%	0.00%	0.00%	0.00%	U.UU /6		
oderate Risk: 5	E 4.40/	47.400/	20.670/	47.030/	0.510/	4.700/	0.000/	4.000/	0.000/	0.000/	0.240/	0.240/		
aving dinner at someone else's house	5.14%	17.12%	28.67%	47.83%	0.51%	1.72%	2.89%	4.86%	0.09%	0.26%	0.31%	0.31%		
tending a backyard barbecue	4.98%	16.64%	27.97%	47.00%	0.09%	0.31%	0.51%	0.87%	0.02%	0.05%	0.06%	0.06%		
oing to a beach	5.06%	16.88%	28.32%	47.41%	0.30%	1.01%	1.70%	2.86%	0.05%	0.15%	0.18%	0.18%		
hopping at a mall	5.06%	16.88%	28.32%	47.41%	0.30%	1.01%	1.70%	2.86%	0.05%	0.15%	0.18%	0.18%		
					A = 1									
	6.79%	22.20%	36.23%	56.00%	2.96%	9.89%	16.63%	37.91%	2.96%	2.50%	2.96%	4.01%		
	5.43%	9.98%	19.11%	44.69%	0.88%	2.96%	4.97%	16.63%	0.88%	0.75%	0.88%	1.76%		
	6.11%	16.09%	27.67%	50.35%	1.92%	6.42%	10.80%	27.27%	1.92%	1.62%	1.92%	2.88%		
siting an elderly relative or friend in their home	6.11%	16.09%	27.67%	50.35%	1.92%	6.42%	10.80%	27.27%	1.92%	1.62%	1.92%	2.88%		
oderate-High Risk: 7														
oing to a hair salon or barbershop	7.70%	18.99%	32.32%	50.86%	3.66%	9.36%	15.74%	31.64%	1.70%	1.58%	1.87%	2.41%		
ating in a restaurant (inside)	8.03%	14.37%	26.01%	41.95%	4.09%	8.14%	13.69%	23.02%	0.32%	0.54%	0.64%	0.64%		
ttending a wedding or funeral	7.70%	18.99%	32.32%	50.86%	3.66%	9.36%	15.74%	31.64%	1.70%	1.58%	1.87%	2.41%		
raveling by plane	7.70%	18.99%	32.32%	50.86%	3.66%	9.36%	15.74%	31.64%	1.70%	1.58%	1.87%	2.41%		
Playing basketball	7.70%	18.99%	32.32%	50.86%	3.66%	9.36%	15.74%	31.64%	1.70%	1.58%	1.87%	2.41%		
laying football	7.70%	18.99%	32.32%	50.86%	3.66%	9.36%	15.74%	31.64%	1.70%	1.58%	1.87%	2.41%		
lugging or shaking hands when greeting a friend	7.70%	18.99%	32.32%	50.86%	3.66%	9.36%	15.74%	31.64%	1.70%	1.58%	1.87%	2.41%		
ligh Risk: 8					4									
Cating at a buffet	8,23%	20,30%	34.55%	54.38%	3,91%	10.01%	16.83%	33.82%	1.82%	1.69%	1.99%	2.58%		
Vorking out at a gym	8,23%	20.30%	34.55%	54.38%	3.91%	10.01%	16.83%	33.82%	1.82%	1.69%	1.99%	2.58%		
oing to an amusement park	8.23%	20.30%	34.55%	54.38%	3.91%	10.01%	16.83%	33.82%	1.82%	1.69%	1.99%	2.58%		
oing to an amusement park	8.23%	20.30%	34.55%	54.38%	3.91%	10.01%	16.83%	33.82%	1.82%	1.69%	1.99%	2.58%		
<u> </u>	0.23/0	20.3070	34.33 %	34.30 %	3.9170	10.0176	10.03 /6	33.0270	1.02/0	1.09%	1.5570	Z.JU /0		
ery High Risk: 9	0.730/	04 500/	00.050/	F7.000/	4.450/	40.040/	47.050/	05.070/	4.000/	4.700/	0.400/	0.700/		
ttending a large music concert	8.73%	21.53%	36.65%	57.68%	4.15%	10.61%	17.85%	35.87%	1.93%	1.79%	2.12%	2.73%		
Soing to a sports stadium	8.73%	21.53%	36.65%	57.68%	4.15%	10.61%	17.85%	35.87%	1.93%	1.79%	2.12%	2.73%		
attending a religious service with 500-plus worshipers	8.73%	21.53%	36.65%	57.68%	4.15%	10.61%	17.85%	35.87%	1.93%	1.79%	2.12%	2.73%		
oing to a bar	8.73%	21.53%	36.65%	57.68%	4.15%	10.61%	17.85%	35.87%	1.93%	1.79%	2.12%	2.73%		

Activities - General Risk & Ranking Low Risk: 1		Nevada (No Mask - No Distance)				Nevada (Mas	sk - Social Distance)		Nevada (Mask - Social Distance - Touchless (Reduce Touches by Factor of 10)				
	Low/Minimal Crowd	Moderate Crowd	Medium/Substantial Crowd	Highly Crowded	Low/Minimal Crowd	Moderate Crowd	Medium/Substantial Crowd	Highly Crowded	Low/Minimal Crowd	Moderate Crowd	Medium/Substantial Crowd	Highly Crowded	
pening the mail	0.61%	4.02%	6.77%	9.17%	0.07%	0.47%	0.79%	1.07%	0.00%	0.01%	0.01%	0.01%	
ow Risk: 2					- 1	1000	The same of						
etting restaurant takeout	0.86%	5.69%	9.57%	12.97%	0.10%	0.66%	1.11%	1.51%	0.00%	0.01%	0.01%	0.02%	
umping gasoline	0.86%	5.69%	9.57%	12.97%	0.10%	0.66%	1.11%	1.51%	0.00%	0.01%	0.01%	0.02%	
laying tennis	0.86%	5.69%	9.57%	12.97%	0.10%	0.66%	1.11%	1.51%	0.00%	0.01%	0.01%	0.02%	
oing camping	0.86%	5.69%	9.57%	12.97%	0.10%	0.66%	1.11%	1.51%	0.00%	0.01%	0.01%	0.02%	
ow-Moderate Risk: 3													
rocery shopping	2.66%	4.24%	14.02%	27.78%	0.27%	3.58%	11.96%	20,11%	0.05%	0.64%	1.80%	2.13%	
oing for a walk, run, or bike ride with others	1.05%	6.97%	11.72%	15.89%	0.12%	0.81%	1.36%	1.85%	0.00%	0.01%	0.02%	0.02%	
aying golf	1.05%	6.97%	11.72%	15.89%	0.12%	0.81%	1.36%	1.85%	0.00%	0.01%	0.02%	0.02%	
ow-Moderate Risk: 4	110070	0.0.70	12/0	10.00 //	0.1270	0.0170	100,0	1.0070	0.0070	0.0175	5.0270	0.0270	
aying at a hotel for two nights	1,21%	8.05%	13.54%	18.35%	0.14%	0.94%	1.57%	2.13%	0.00%	0.00%	0.00%	0.00%	
itting in a doctor's waiting room	1.21%	8.05%	13.54%	18.35%	0.14%	0.94%	1.57%	2.13%	0.00%	0.00%	0.00%	0.00%	
oing to a library or museum	1.21%	8.05%	13.54%	18.35%	0.14%	0.94%	1.57%	2.13%	0.00%	0.00%	0.00%	0.00%	
ating in a restaurant (outside)	1.21%	8.05%	13.54%	18.35%	0.14%	0.94%	1.57%	2.13%	0.00%	0.00%	0.00%	0.00%	
alking in a busy downtown	1.21%	8.05%	13.54%	18.35%	0.14%	0.94%	1.57%	2.13%	0.00%	0.00%	0.00%	0.00%	
pending an hour at a playground	1.21%	8.05%	13.54%	18.35%	0.14%	0.94%	1.57%	2.13%	0.00%	0.00%	0.00%	0.00%	
oderate Risk: 5	1.2170	0.0376	13.3476	10.33%	0.1476	0.3476	1.0776	2.1370	0.0076	0.00%	0.00 /6	U.UU78	
	2.83%	9.46%	15.88%	26.60%	0.28%	0.95%	1.59%	2.68%	0.05%	0.14%	0.17%	0.17%	
aving dinner at someone else's house													
tending a backyard barbecue	2.74%	9.17%	15.43%	25.93%	0.05%	0.17%	0.28%	0.48%	0.01%	0.03%	0.03%	0.03%	
oing to a beach	2.79%	9.32%	15.65%	26.27%	0.17%	0.56%	0.94%	1.58%	0.03%	0.08%	0.10%	0.10%	
nopping at a mall	2.79%	9.32%	15.65%	26.27%	0.17%	0.56%	0.94%	1.58%	0.03%	0.08%	0.10%	0.10%	
oderate Risk: 6	0.700/	40.400/	00.040/	00.140/	4.000/	E 450/	0.470/	00.000/	4.000/	4 000/	4.000/	0.040/	
	3.76%	12.43%	20.64%	33.44%	1.63%	5.45%	9.17%	20.90%	1.63%	1.38%	1.63%	2.21%	
orking a week in an office building	3.00%	5.52%	10.62%	25.57%	0.49%	1.63%	2.74%	9.17%	0.49%	0.41%	0.49%	0.97%	
	3.38%	8.98%	15.63%	29.50%	1.06%	3.54%	5.95%	15.03%	1.06%	0.90%	1.06%	1.59%	
siting an elderly relative or friend in their home	3.38%	8.98%	15.63%	29.50%	1.06%	3.54%	5.95%	15.03%	1.06%	0.90%	1.06%	1.59%	
oderate-High Risk: 7													
oing to a hair salon or barbershop	4.26%	10.61%	18.33%	29.93%	2.02%	5.16%	8.68%	17.44%	0.94%	0.87%	1.03%	1.33%	
ating in a restaurant (inside)	4.45%	8.00%	14.66%	24.21%	2.26%	4.49%	7.55%	12.69%	0.18%	0.30%	0.35%	0.35%	
ttending a wedding or funeral	4.26%	10.61%	18.33%	29.93%	2.02%	5.16%	8.68%	17.44%	0.94%	0.87%	1.03%	1.33%	
aveling by plane	4.26%	10.61%	18.33%	29.93%	2.02%	5.16%	8.68%	17.44%	0.94%	0.87%	1.03%	1.33%	
aying basketball	4.26%	10.61%	18.33%	29.93%	2.02%	5.16%	8.68%	17.44%	0.94%	0.87%	1.03%	1.33%	
aying football	4.26%	10.61%	18.33%	29.93%	2.02%	5.16%	8.68%	17.44%	0.94%	0.87%	1.03%	1.33%	
ugging or shaking hands when greeting a friend	4.26%	10.61%	18.33%	29.93%	2.02%	5.16%	8.68%	17.44%	0.94%	0.87%	1.03%	1.33%	
igh Risk: 8													
ting at a buffet	4.55%	11.34%	19.59%	32.00%	2.16%	5.52%	9.28%	18.65%	1.00%	0.93%	1.10%	1.42%	
orking out at a gym	4.55%	11.34%	19.59%	32.00%	2.16%	5.52%	9.28%	18.65%	1.00%	0.93%	1.10%	1.42%	
ing to an amusement park	4.55%	11.34%	19.59%	32.00%	2.16%	5.52%	9.28%	18.65%	1.00%	0.93%	1.10%	1.42%	
ing to a movie theater	4.55%	11.34%	19.59%	32.00%	2.16%	5.52%	9.28%	18.65%	1.00%	0.93%	1.10%	1.42%	
ry High Risk: 9													
tending a large music concert	4.83%	12.03%	20.78%	33.94%	2.29%	5.85%	9.84%	19.78%	1.06%	0.99%	1.17%	1.51%	
oing to a sports stadium	4.83%	12.03%	20.78%	33.94%	2.29%	5.85%	9.84%	19.78%	1.06%	0.99%	1.17%	1.51%	
tending a religious service with 500-plus worshipers	4.83%	12.03%	20.78%	33.94%	2.29%	5.85%	9.84%	19.78%	1.06%	0.99%	1.17%	1.51%	
oing to a bar	4.83%	12.03%	20.78%	33,94%	2,29%	5.85%	9.84%	19.78%	1.06%	0.99%	1.17%	1.51%	

Activities - General Risk & Ranking		Mask - No Distance)			Orange (Mas	k - Social Distance)		Orange (Mask - Social Distance - Touchless (Reduce Touches by Factor of 10)				
Low Risk: 1	Low/Minimal Crowd	Moderate Crowd	Medium/Substantial Crowd	Highly Crowded	Low/Minimal Crowd	Moderate Crowd	Medium/Substantial Crowd	Highly Crowded	Low/Minimal Crowd	Moderate Crowd	Medium/Substantial Crowd	Highly Crowded
Opening the mail	0.76%	5.08%	8.54%	11.57%	0.09%	0.59%	0.99%	1.35%	0.00%	0.01%	0.01%	0.02%
Low Risk: 2					- 1	10000	The same of					
Getting restaurant takeout	1.08%	7.18%	12.07%	16.36%	0.13%	0.84%	1.40%	1.90%	0.00%	0.01%	0.02%	0.02%
Pumping gasoline	1.08%	7.18%	12.07%	16.36%	0.13%	0.84%	1.40%	1.90%	0.00%	0.01%	0.02%	0.02%
Playing tennis	1.08%	7.18%	12.07%	16.36%	0.13%	0.84%	1.40%	1.90%	0.00%	0.01%	0.02%	0.02%
Going camping	1.08%	7.18%	12.07%	16.36%	0.13%	0.84%	1.40%	1.90%	0.00%	0.01%	0.02%	0.02%
Low-Moderate Risk: 3												
Grocery shopping	3.35%	5.34%	17.62%	34.55%	0.34%	4.51%	15.08%	25.37%	0.06%	0.80%	2.27%	2.68%
Going for a walk, run, or bike ride with others	1.32%	8.79%	14.79%	20.04%	0.15%	1.02%	1.72%	2.33%	0.00%	0.01%	0.02%	0.03%
Playing golf	1.32%	8.79%	14.79%	20.04%	0.15%	1.02%	1.72%	2.33%	0.00%	0.01%	0.02%	0.03%
Low-Moderate Risk: 4				- 4								
Staying at a hotel for two nights	1.53%	10.15%	17.07%	23.14%	0.15%	0.96%	1.62%	2,20%	0.00%	0.00%	0.00%	0.00%
Sitting in a doctor's waiting room	1.53%	10.15%	17.07%	23.14%	0.15%	0.96%	1.62%	2.20%	0.00%	0.00%	0.00%	0.00%
Going to a library or museum	1.53%	10.15%	17.07%	23.14%	0.15%	0.96%	1.62%	2.20%	0.00%	0.00%	0.00%	0.00%
Eating in a restaurant (outside)	1.53%	10.15%	17.07%	23.14%	0.15%	0.96%	1.62%	2.20%	0.00%	0.00%	0.00%	0.00%
Walking in a busy downtown	1.53%	10.15%	17.07%	23.14%	0.15%	0.96%	1.62%	2.20%	0.00%	0.00%	0.00%	0.00%
Spending an hour at a playground	1.53%	10.15%	17.07%	23.14%	0.15%	0.96%	1.62%	2.20%	0.00%	0.00%	0.00%	0.00%
Moderate Risk: 5	1.00 /0	10.1070	11.01 /0	20.1470	0.1070	0.0070	11.0270	2.2070	0.0070	0.0070	0.0070	0.0070
Having dinner at someone else's house	3.57%	11.92%	20.00%	33.49%	0.36%	1.20%	2.01%	3,38%	0.06%	0.18%	0.21%	0.21%
Attending a backyard barbecue	3.46%	11.57%	19.45%	32.70%	0.06%	0.21%	0.36%	0.60%	0.01%	0.03%	0.04%	0.04%
Going to a beach	3.52%	11.75%	19.73%	33.09%	0.21%	0.70%	1.18%	1.99%	0.04%	0.11%	0.13%	0.13%
Shopping at a mall	3.52%	11.75%	19.73%	33.09%	0.21%	0.70%	1.18%	1.99%	0.04%	0.11%	0.13%	0.13%
Moderate Risk: 6	J.J2 /0	11.73/0	13.13/0	33.0376	0.21/0	0.1076	1.1070	1.33/0	0.0470	U.11/0	0.13/0	0.1376
Sending kids to school, camp, or day care	4.73%	15.63%	25.84%	41.45%	2.06%	6.88%	11.56%	26.36%	2.06%	1.74%	2.06%	2.79%
Working a week in an office building	3.78%	6.96%	13.37%	31.98%	0.61%	2.06%	3.46%	11.56%	0.61%	0.52%	0.62%	1.22%
	4.26%	11.29%	19.61%	36.72%	1.34%	4.47%	7.51%	18.96%	1.34%	1.13%	1.34%	2.01%
Swimming in a public pool Visiting an elderly relative or friend in their home	4.26%	11.29%	19.61%	36.72%	1.34%	4.47%	7.51%	18.96%	1.34%	1.13%	1.34%	2.01%
	4.20%	11.29%	19.01%	30.72%	1.34%	4.41%	7.01%	10.90%	1.34%	1.13%	1.34%	2.01%
Moderate-High Risk: 7 Going to a hair salon or barbershop	5.37%	13.34%	22.97%	37.22%	2.55%	6.51%	10.95%	22.00%	4 400/	1.10%	1.30%	1.68%
·									1.18%			
Eating in a restaurant (inside)	5.60%	10.07%	18.40%	30.23%	2.85%	5.66% 6.51%	9.52%	16.01%	0.22%	0.37%	0.44% 1.30%	0.44%
Attending a wedding or funeral	5.37% 5.37%	13.34% 13.34%	22.97% 22.97%	37.22% 37.22%	2.55% 2.55%	6.51%	10.95% 10.95%	22.00% 22.00%	1.18% 1.18%	1.10% 1.10%	1.30%	1.68% 1.68%
Traveling by plane	5.37%				2.55%							1.68%
Playing basketball Playing football	5.37%	13.34%	22.97%	37.22%	2.55%	6.51%	10.95%	22.00%	1.18%	1.10% 1.10%	1.30%	1.68%
		13.34%	22.97%	37.22%		6.51%	10.95%	22.00%	1.18%		1.30%	
Hugging or shaking hands when greeting a friend	5.37%	13.34%	22.97%	37.22%	2.55%	6.51%	10.95%	22.00%	1.18%	1.10%	1.30%	1.68%
High Risk: 8	F 740/	44.000/	04.500/	20.700/	0.700/	0.000/	44 700/	00 500/	4.000/	4.470/	4.000/	4 700/
Eating at a buffet	5.74%	14.26%	24.56%	39.79%	2.72%	6.96%	11.70%	23.52%	1.26%	1.17%	1.39%	1.79%
Working out at a gym	5.74%	14.26%	24.56%	39.79%	2.72%	6.96%	11.70%	23.52%	1.26%	1.17%	1.39%	1.79%
Going to an amusement park	5.74%	14.26%	24.56%	39.79%	2.72%	6.96%	11.70%	23.52%	1.26%	1.17%	1.39%	1.79%
Going to a movie theater	5.74%	14.26%	24.56%	39.79%	2.72%	6.96%	11.70%	23.52%	1.26%	1.17%	1.39%	1.79%
Very High Risk: 9												
Attending a large music concert	6.09%	15.13%	26.05%	42.20%	2.89%	7.38%	12.41%	24.94%	1.34%	1.24%	1.47%	1.90%
Going to a sports stadium	6.09%	15.13%	26.05%	42.20%	2.89%	7.38%	12.41%	24.94%	1.34%	1.24%	1.47%	1.90%
Attending a religious service with 500-plus worshipers	6.09%	15.13%	26.05%	42.20%	2.89%	7.38%	12.41%	24.94%	1.34%	1.24%	1.47%	1.90%
Going to a bar	6.09%	15.13%	26.05%	42.20%	2.89%	7.38%	12.41%	24.94%	1.34%	1.24%	1.47%	1.90%

Activities - General Risk & Ranking		Placer (No I	Mask - No Distance)			Placer (Mas	k - Social Distance)		Placer	(Mask - Social Dis	tance - Touchless (Reduce	Touches by Factor of 10)
Low Risk: 1	Low/Minimal Crowd	Moderate Crowd	Medium/Substantial Crowd	Highly Crowded	Low/Minimal Crowd	Moderate Crowd	Medium/Substantial Crowd	Highly Crowded	Low/Minimal Crowd	Moderate Crowd	Medium/Substantial Crowd	Highly Crowded
Opening the mail	0.93%	6.15%	10,34%	14.02%	0.11%	0.72%	1.20%	1.63%	0.00%	0.01%	0.01%	0.02%
Low Risk: 2						,.					******	
Getting restaurant takeout	1.31%	8.70%	14.63%	19.83%	0.15%	1.01%	1.70%	2.31%	0.00%	0.01%	0.02%	0.03%
Pumping gasoline	1.31%	8.70%	14.63%	19.83%	0.15%	1.01%	1.70%	2.31%	0.00%	0.01%	0.02%	0.03%
Playing tennis	1.31%	8.70%	14.63%	19.83%	0.15%	1.01%	1.70%	2.31%	0.00%	0.01%	0.02%	0.03%
	1.31%	8.70%	14.63%	19.83%	0.15%	1.01%	1.70%	2.31%	0.00%	0.01%	0.02%	0.03%
Going camping Low-Moderate Risk: 3	1.31%	0.7076	14.03 //	19.03 /6	0.13%	1.0176	1.7076	2.31%	0.00%	0.0176	0.0276	0.0376
	4.000/	C 4C0/	21.25%	44.000/	0.41%	5.47%	18.28%	20.740/	0.07%	0.97%	2.75%	3.25%
Grocery shopping	4.06%	6.46%		41.06%				30.74%				
Going for a walk, run, or bike ride with others	1.60%	10.65%	17.92%	24.29%	0.19%	1.24%	2.08%	2.82%	0.00%	0.01%	0.02%	0.03%
Playing golf	1.60%	10.65%	17.92%	24.29%	0.19%	1.24%	2.08%	2.82%	0.00%	0.01%	0.02%	0.03%
Low-Moderate Risk: 4							170					
Staying at a hotel for two nights	1.85%	12.30%	20.69%	28.04%	0.18%	1.17%	1.96%	2.66%	0.00%	0.00%	0.00%	0.00%
Sitting in a doctor's waiting room	1.85%	12.30%	20.69%	28.04%	0.18%	1.17%	1.96%	2.66%	0.00%	0.00%	0.00%	0.00%
Going to a library or museum	1.85%	12.30%	20.69%	28.04%	0.18%	1.17%	1.96%	2.66%	0.00%	0.00%	0.00%	0.00%
Eating in a restaurant (outside)	1.85%	12.30%	20.69%	28.04%	0.18%	1.17%	1.96%	2.66%	0.00%	0.00%	0.00%	0.00%
Walking in a busy downtown	1.85%	12.30%	20.69%	28.04%	0.18%	1.17%	1.96%	2.66%	0.00%	0.00%	0.00%	0.00%
Spending an hour at a playground	1.85%	12.30%	20.69%	28.04%	0.18%	1.17%	1.96%	2.66%	0.00%	0.00%	0.00%	0.00%
Moderate Risk: 5												
Having dinner at someone else's house	4.33%	14.44%	24.21%	40.47%	0.43%	1.45%	2.44%	4.10%	0.08%	0.22%	0.26%	0.26%
Attending a backyard barbecue	4.19%	14.02%	23.57%	39.62%	0.08%	0.26%	0.43%	0.73%	0.01%	0.04%	0.05%	0.05%
Going to a beach	4.26%	14.23%	23.89%	40.04%	0.26%	0.85%	1.43%	2.41%	0.05%	0.13%	0.15%	0.15%
Shopping at a mall	4.26%	14.23%	23.89%	40.04%	0.26%	0.85%	1.43%	2.41%	0.05%	0.13%	0.15%	0.15%
Moderate Risk: 6												
Sending kids to school, camp, or day care	5.73%	18.84%	31.00%	49.03%	2,49%	8.33%	14.01%	31.94%	2,49%	2.11%	2.49%	3.38%
Working a week in an office building	4.58%	8.42%	16.16%	38.32%	0.75%	2.49%	4.19%	14.01%	0.75%	0.63%	0.75%	1.48%
Swimming in a public pool	5.16%	13.63%	23.58%	43.68%	1.62%	5.41%	9.10%	22.98%	1.62%	1.37%	1.62%	2.43%
Visiting an elderly relative or friend in their home	5.16%	13.63%	23.58%	43.68%	1.62%	5.41%	9.10%	22.98%	1.62%	1.37%	1.62%	2.43%
Moderate-High Risk: 7	3.1070	13.0370	23.30 /0	43.0070	1.02/0	3.4170	3.10 /0	22.3070	1.02 /0	1.57 /0	1.02 /0	2.40/0
Going to a hair salon or barbershop	6.50%	16.10%	27.60%	44.22%	3.08%	7.89%	13.26%	26.66%	1.43%	1.33%	1.57%	2.03%
Eating in a restaurant (inside)	6.78%	12.16%	22.14%	36.12%	3.45%	6.86%	11.53%	19.40%	0.27%	0.45%	0.54%	0.54%
Attending a wedding or funeral	6.50%	16.10%	27.60%	44.22%	3.08%	7.89%	13.26%	26.66%	1.43%	1.33%	1.57%	2.03%
-	6.50%	16.10%	27.60%	44.22%	3.08%	7.89%	13.26%	26.66%	1.43%	1.33%	1.57%	2.03%
Traveling by plane	6.50%											2.03%
Playing basketball		16.10%	27.60%	44.22%	3.08%	7.89%	13.26%	26.66%	1.43%	1.33%	1.57%	
Playing football	6.50%	16.10%	27.60%	44.22%	3.08%	7.89%	13.26%	26.66%	1.43%	1.33%	1.57%	2.03%
Hugging or shaking hands when greeting a friend	6.50%	16.10%	27.60%	44.22%	3.08%	7.89%	13.26%	26.66%	1.43%	1.33%	1.57%	2.03%
High Risk: 8												2.1-1
Eating at a buffet	6.95%	17.21%	29.50%	47.27%	3.30%	8.43%	14.18%	28.50%	1.53%	1.42%	1.68%	2.17%
Working out at a gym	6.95%	17.21%	29.50%	47.27%	3.30%	8.43%	14.18%	28.50%	1.53%	1.42%	1.68%	2.17%
Going to an amusement park	6.95%	17.21%	29.50%	47.27%	3.30%	8.43%	14.18%	28.50%	1.53%	1.42%	1.68%	2.17%
Going to a movie theater	6.95%	17.21%	29.50%	47.27%	3.30%	8.43%	14.18%	28.50%	1.53%	1.42%	1.68%	2.17%
Very High Risk: 9												
Attending a large music concert	7.37%	18.26%	31.29%	50.14%	3.50%	8.94%	15.04%	30.23%	1.63%	1.51%	1.78%	2.30%
Going to a sports stadium	7.37%	18.26%	31.29%	50.14%	3.50%	8.94%	15.04%	30.23%	1.63%	1.51%	1.78%	2.30%
Attending a religious service with 500-plus worshipers	7.37%	18.26%	31.29%	50.14%	3.50%	8.94%	15.04%	30.23%	1.63%	1.51%	1.78%	2.30%
Going to a bar	7.37%	18.26%	31.29%	50.14%	3.50%	8.94%	15.04%	30.23%	1.63%	1.51%	1.78%	2.30%

Activities - General Risk & Ranking		Plumas (No I	Mask - No Distance)			Plumas (Mas	k - Social Distance)		Plumas	(Mask - Social Dis	stance - Touchless (Reduc	e Touches by Factor of 10)
Low Risk: 1	Low/Minimal Crowd	Moderate Crowd	Medium/Substantial Crowd	Highly Crowded	Low/Minimal Crowd	Moderate Crowd	Medium/Substantial Crowd	Highly Crowded	Low/Minimal Crowd	Moderate Crowd	Medium/Substantial Crowd	Highly Crowded
Opening the mail	0.88%	5.88%	9.89%	13.40%	0.10%	0.68%	1.15%	1.56%	0.00%	0.01%	0.01%	0.02%
Low Risk: 2												
Getting restaurant takeout	1.25%	8.31%	13.98%	18.95%	0.15%	0.97%	1.63%	2.20%	0.00%	0.01%	0.02%	0.02%
Pumping gasoline	1.25%	8.31%	13.98%	18.95%	0.15%	0.97%	1.63%	2.20%	0.00%	0.01%	0.02%	0.02%
Playing tennis	1.25%	8.31%	13.98%	18.95%	0.15%	0.97%	1.63%	2.20%	0.00%	0.01%	0.02%	0.02%
Going camping	1.25%	8.31%	13.98%	18.95%	0.15%	0.97%	1.63%	2.20%	0.00%	0.01%	0.02%	0.02%
Low-Moderate Risk: 3	11.2070	0.0170	10.0070	10.0070	0.1070	0.01 /0	1.0070	2.2070	0.0070	0.0170	0.0270	0.0276
Grocery shopping	3.88%	6.18%	20.31%	39.22%	0.39%	5,23%	17.47%	29.38%	0.07%	0.93%	2.63%	3.11%
Going for a walk, run, or bike ride with others	1.53%	10.18%	17.13%	23.21%	0.18%	1.18%	1.99%	2.70%	0.00%	0.01%	0.02%	0.03%
Playing golf	1.53%	10.18%	17.13%	23.21%	0.18%	1.18%	1.99%	2.70%	0.00%	0.01%	0.02%	0.03%
Low-Moderate Risk: 4	1.55 /6	10.1070	17.10/0	20.2170	0.1070	1.1070	1.5570	2.1070	0.0070	0.0170	0.0270	0.0376
Staying at a hotel for two nights	1.77%	11.76%	19.78%	26.80%	0.21%	1.37%	2.30%	3.12%	0.00%	0.00%	0.00%	0.00%
Sitting in a doctor's waiting room	1.77%	11.76%	19.78%	26.80%	0.21%	1.37%	2.30%	3.12%	0.00%	0.00%	0.00%	0.00%
0	1.77%	11.76%	19.78%	26.80%	0.21%	1.37%	2.30%	3.12%	0.00%	0.00%	0.00%	0.00%
Going to a library or museum Eating in a restaurant (outside)	1.77%	11.76%	19.78%	26.80%	0.21%	1.37%	2.30%	3.12%	0.00%	0.00%	0.00%	0.00%
									_			
Walking in a busy downtown Spending an hour at a playground	1.77% 1.77%	11.76% 11.76%	19.78%	26.80%	0.21% 0.21%	1.37%	2.30%	3.12% 3.12%	0.00%	0.00% 0.00%	0.00% 0.00%	0.00% 0.00%
	1.77%	11.70%	19.78%	26.80%	0.21%	1.37%	2.30%	3.12%	0.00%	0.00%	0.00%	0.00%
Moderate Risk: 5	4.440/	40.000/	00.440/	00.000/	0.440/	4.000/	0.000/	0.000/	0.070/	0.040/	0.050/	0.050/
Having dinner at someone else's house	4.14%	13.80%	23.14%	38.68%	0.41%	1.38%	2.33%	3.92%	0.07%	0.21%	0.25%	0.25%
Attending a backyard barbecue	4.01%	13.40%	22.53%	37.86%	0.07%	0.25%	0.41%	0.70%	0.01%	0.04%	0.04%	0.05%
Going to a beach	4.07%	13.60%	22.83%	38.27%	0.24%	0.82%	1.37%	2.31%	0.04%	0.12%	0.15%	0.15%
Shopping at a mall	4.07%	13.60%	22.83%	38.27%	0.24%	0.82%	1.37%	2.31%	0.04%	0.12%	0.15%	0.15%
Moderate Risk: 6												
Sending kids to school, camp, or day care	5.48%	18.01%	29.62%	46.83%	2.38%	7.96%	13.39%	30.53%	2.38%	2.01%	2.38%	3.23%
Working a week in an office building	4.38%	8.05%	15.45%	36.62%	0.71%	2.38%	4.01%	13.39%	0.71%	0.60%	0.71%	1.42%
Swimming in a public pool	4.93%	13.03%	22.54%	41.72%	1.55%	5.17%	8.70%	21.96%	1.55%	1.31%	1.55%	2.32%
Visiting an elderly relative or friend in their home	4.93%	13.03%	22.54%	41.72%	1.55%	5.17%	8.70%	21.96%	1.55%	1.31%	1.55%	2.32%
Moderate-High Risk: 7												
Going to a hair salon or barbershop	6.21%	15.39%	26.37%	42.24%	2.95%	7.54%	12.68%	25.48%	1.37%	1.27%	1.50%	1.94%
Eating in a restaurant (inside)	6.48%	11.63%	21.16%	34.51%	3.30%	6.55%	11.02%	18.54%	0.26%	0.43%	0.51%	0.51%
Attending a wedding or funeral	6.21%	15.39%	26.37%	42.24%	2.95%	7.54%	12.68%	25.48%	1.37%	1.27%	1.50%	1.94%
Traveling by plane	6.21%	15.39%	26.37%	42.24%	2.95%	7.54%	12.68%	25.48%	1.37%	1.27%	1.50%	1.94%
Playing basketball	6.21%	15.39%	26.37%	42.24%	2.95%	7.54%	12.68%	25.48%	1.37%	1.27%	1.50%	1.94%
Playing football	6.21%	15.39%	26.37%	42.24%	2.95%	7.54%	12.68%	25.48%	1.37%	1.27%	1.50%	1.94%
Hugging or shaking hands when greeting a friend	6.21%	15.39%	26.37%	42.24%	2.95%	7.54%	12.68%	25.48%	1.37%	1.27%	1.50%	1.94%
High Risk: 8												
Eating at a buffet	6.64%	16.45%	28.19%	45.15%	3.15%	8.06%	13.55%	27.24%	1.46%	1.36%	1.61%	2.08%
Working out at a gym	6.64%	16.45%	28.19%	45.15%	3.15%	8.06%	13.55%	27.24%	1.46%	1.36%	1.61%	2.08%
Going to an amusement park	6.64%	16.45%	28.19%	45.15%	3.15%	8.06%	13.55%	27.24%	1.46%	1.36%	1.61%	2.08%
Going to a movie theater	6.64%	16.45%	28.19%	45.15%	3.15%	8.06%	13.55%	27.24%	1.46%	1.36%	1.61%	2.08%
Very High Risk: 9												
Attending a large music concert	7.04%	17.45%	29.90%	47.89%	3.34%	8.55%	14.38%	28.89%	1.55%	1.44%	1.70%	2.20%
Going to a sports stadium	7.04%	17.45%	29.90%	47.89%	3.34%	8.55%	14.38%	28.89%	1.55%	1.44%	1.70%	2.20%
Attending a religious service with 500-plus worshipers	7.04%	17.45%	29.90%	47.89%	3.34%	8.55%	14.38%	28.89%	1.55%	1.44%	1.70%	2.20%
Going to a bar	7.04%	17.45%	29.90%	47.89%	3.34%	8.55%	14.38%	28.89%	1.55%	1.44%	1.70%	2.20%

			sk - Social Distance)					Touches by Factor of 10)
n/Substantial Crowd Highly Crowded	Low/Minimal Crowd	Moderate Crowd	Medium/Substantial Crowd	Highly Crowded	Low/Minimal Crowd	Moderate Crowd	Medium/Substantial Crowd	Highly Crowded
13.30% 18.03%	0.14%	0.92%	1.55%	2.10%	0.00%	0.01%	0.02%	0.02%
	- 4	1000	The same of					
18.81% 25.50%	0.20%	1.30%	2.19%	2.97%	0.00%	0.01%	0.02%	0.03%
18.81% 25.50%	0.20%	1.30%	2.19%	2.97%	0.00%	0.01%	0.02%	0.03%
18.81% 25.50%	0.20%	1.30%	2.19%	2.97%	0.00%	0.01%	0.02%	0.03%
18.81% 25.50%	0.20%	1.30%	2.19%	2.97%	0.00%	0.01%	0.02%	0.03%
27.14% 51.26%	0.52%	7.03%	23.50%	39.53%	0.09%	1.25%	3.54%	4.18%
23.04% 31.23%	0.24%	1.59%	2.68%	3.63%	0.00%	0.02%	0.03%	0.04%
23.04% 31.23%	0.24%	1.59%	2.68%	3.63%	0.00%	0.02%	0.03%	0.04%
26.60% 36.06%	0.20%	1.30%	2.19%	2.97%	0.00%	0.00%	0.00%	0.00%
26.60% 36.06%	0.20%	1.30%	2.19%	2.97%	0.00%	0.00%	0.00%	0.00%
26.60% 36.06%	0.20%	1.30%	2.19%	2.97%	0.00%	0.00%	0.00%	0.00%
26.60% 36.06%	0.20%	1.30%	2.19%	2.97%	0.00%	0.00%	0.00%	0.00%
26.60% 36.06%	0.20%	1.30%	2.19%	2.97%	0.00%	0.00%	0.00%	0.00%
26.60% 36.06%	0.20%	1.30%	2.19%	2.97%	0.00%	0.00%	0.00%	0.00%
31.06% 51.82%	0.56%	1.86%	3.13%	5.27%	0.10%	0.28%	0.33%	0.33%
30.30% 50.92%	0.10%	0.33%	0.56%	0.94%	0.02%	0.05%	0.06%	0.06%
30.68% 51.37%	0.33%	1.10%	1.84%	3.10%	0.06%	0.17%	0.20%	0.20%
30.68% 51.37%	0.33%	1.10%	1.84%	3.10%	0.06%	0.17%	0.20%	0.20%
39.27% 60.76%	3.20%	10.71%	18.02%	41.07%	3.20%	2.71%	3.20%	4.34%
20.71% 48.45%	0.96%	3.20%	5.39%	18.02%	0.96%	0.81%	0.96%	1.91%
29.99% 54.60%	2.08%	6.96%	11.70%	29.54%	2.08%	1.76%	2.08%	3.12%
29.99% 54.60%	2.08%	6.96%	11.70%	29.54%	2.08%	1.76%	2.08%	3.12%
35.03% 55.17%	3.97%	10.14%	17.06%	34.28%	1.84%	1.71%	2.02%	2.61%
28.19% 45.49%	4.44%	8.82%	14.83%	24.94%	0.35%	0.58%	0.69%	0.69%
35.03% 55.17%	3.97%	10.14%	17.06%	34.28%	1.84%	1.71%	2.02%	2.61%
35.03% 55.17%	3.97%	10.14%	17.06%	34.28%	1.84%	1.71%	2.02%	2.61%
35.03% 55.17%	3.97%	10.14%	17.06%	34.28%	1.84%	1.71%	2.02%	2.61%
35.03% 55.17%	3.97%	10.14%	17.06%	34.28%	1.84%	1.71%	2.02%	2.61%
35.03% 55.17%	3.97%	10.14%	17.06%	34.28%	1.84%	1.71%	2.02%	2.61%
37.45% 58.98%	4.24%	10.84%	18.23%	36.64%	1.97%	1.83%	2.16%	2.79%
37.45% 58.98%	4.24%	10.84%	18.23%	36.64%	1.97%	1.83%	2.16%	2.79%
37.45% 58.98%	4.24%	10.84%	18.23%	36.64%	1.97%	1.83%	2.16%	2.79%
37.45% 58.98%	4.24%	10.84%	18.23%	36.64%	1.97%	1.83%	2.16%	2.79%
39.72% 62.55%	4.50%	11.50%	19.34%	38.87%	2.09%	1.94%	2.29%	2.96%
39.72% 62.55%	4.50%	11.50%	19.34%	38.87%	2.09%	1.94%	2.29%	2.96%
39.72% 62.55%	4.50%	11.50%	19.34%	38.87%	2.09%	1.94%	2.29%	2.96%
39.72% 62.55%	4.50%	11.50%	19.34%	38.87%	2.09%	1.94%	2.29%	2.96%
	39.72% 62.55% 39.72% 62.55% 39.72% 62.55%	39.72% 62.55% 4.50% 39.72% 62.55% 4.50% 39.72% 62.55% 4.50%	39.72% 62.55% 4.50% 11.50% 39.72% 62.55% 4.50% 11.50%	39.72% 62.55% 4.50% 11.50% 19.34% 39.72% 62.55% 4.50% 11.50% 19.34% 39.72% 62.55% 4.50% 11.50% 19.34%	39.72% 62.55% 4.50% 11.50% 19.34% 38.87% 39.72% 62.55% 4.50% 11.50% 19.34% 38.87% 39.72% 62.55% 4.50% 11.50% 19.34% 38.87%	39.72% 62.55% 4.50% 11.50% 19.34% 38.87% 2.09% 39.72% 62.55% 4.50% 11.50% 19.34% 38.87% 2.09% 39.72% 62.55% 4.50% 11.50% 19.34% 38.87% 2.09%	39.72% 62.55% 4.50% 11.50% 19.34% 38.87% 2.09% 1.94% 39.72% 62.55% 4.50% 11.50% 19.34% 38.87% 2.09% 1.94% 39.72% 62.55% 4.50% 11.50% 19.34% 38.87% 2.09% 1.94%	39.72% 62.55% 4.50% 11.50% 19.34% 38.87% 2.09% 1.94% 2.29% 39.72% 62.55% 4.50% 11.50% 19.34% 38.87% 2.09% 1.94% 2.29% 39.72% 62.55% 4.50% 11.50% 19.34% 38.87% 2.09% 1.94% 2.29%

Activities - General Risk & Ranking		Sacramento ()	(No Mask - No Distance)			Sacramento (M	Mask - Social Distance)		Sacrame	nto (Mask - Social	al Distance - Touchless (Reduce	ce Touches by Factor of 10)
w Risk: 1	LowMinimal Crowd	Moderate Crowd	Medium/Substantial Crowd	Highly Crowded	LowMinimal Crowd	Moderate Crowd	Medium/Substantial Crowd	Highly Crowded	Low/Minimal Crowd	Moderate Crowd	Medium/Substantial Crowd	Highly Crowded
ening the mail	0.99%	6.59%	11.09%	15.03%	0.12%	0.77%	1.29%	1.75%	0.00%	0.01%	0.01%	0.02%
w Risk: 2		1				The second	Talk	/				
etting restaurant takeout	1.40%	9.32%	15.68%	21.25%	0.16%	1.08%	1.82%	2.47%	0.00%	0.01%	0.02%	0.03%
Imping gasoline	1.40%	9.32%	15.68%	21.25%	0.16%	1.08%	1.82%	2.47%	0.00%	0.01%	0.02%	0.03%
aying tennis	1.40%	9.32%	15.68%	21.25%	0.16%	1.08%	1.82%	2.47%	0.00%	0.01%	0.02%	0.03%
oing camping	1.40%	9.32%	15.68%	21.25%	0.16%	1.08%	1.82%	2.47%	0.00%	0.01%	0.02%	0.03%
ow-Moderate Risk: 3		0.02,		-		11111		-				-
rocery shopping	4.35%	6.92%	22.76%	43.84%	0.44%	5.86%	19.59%	32.95%	0.08%	1.04%	2.95%	3.48%
ping for a walk, run, or bike ride with others	1.72%	11.42%	19.20%	26.03%	0.20%	1,33%	2.23%	3.03%	0.00%	0.01%	0.02%	0.03%
aying golf	1.72%	11.42%	19.20%	26.03%	0.20%	1.33%	2.23%	3.03%	0.00%	0.01%	0.02%	0.03%
pw-Moderate Risk: 4		There, w	10.20 /	20.007.5	-	1.00/.		0.0070	0.00	0.017	U.U.Z./U	VIEC.,
taying at a hotel for two nights	1.98%	13.19%	22.18%	30.06%	0.16%	1.08%	1.82%	2.47%	0.00%	0.00%	0.00%	0.00%
tting in a doctor's waiting room	1.98%	13.19%	22.18%	30.06%	0.16%	1.08%	1.82%	2.47%	0.00%	0.00%	0.00%	0.00%
ping to a library or museum	1.98%	13.19%	22.18%	30.06%	0.16%	1.08%	1.82%	2.47%	0.00%	0.00%	0.00%	0.00%
ating in a restaurant (outside)	1.98%	13.19%	22.18%	30.06%	0.16%	1.08%	1.82%	2.47%	0.00%	0.00%	0.00%	0.00%
alking in a festatrant (outside)	1.98%	13.19%	22.18%	30.06%	0.16%	1.08%	1.82%	2.47%	0.00%	0.00%	0.00%	0.00%
	1.98%			30.06%	0.16%			2.47%			0.00%	0.00%
pending an hour at a playground	1.90%	13.19%	22.18%	30.00%	0.10%	1.08%	1.82%	2.41%	0.00%	0.00%	0.00%	U.UU /6
oderate Risk: 5	4.040/	45 470/	07.040/	40.050/	0.400/	4.550/	0.049/	4.000/	0.000/	0.020/	0.000/	2 200/
aving dinner at someone else's house	4.64%	15.47%	25.94%	43.35%	0.46%	1.55%	2.61%	4.39%	0.08%	0.23%	0.28%	0.28%
tending a backyard barbecue	4.49%	15.03%	25.26%	42.46%	0.08%	0.28%	0.46%	0.78%	0.01%	0.04%	0.05%	0.05%
oing to a beach	4.57%	15.25%	25.60%	42.90%	0.27%	0.91%	1.54%	2.59%	0.05%	0.14%	0.16%	0.16%
hopping at a mall	4.57%	15.25%	25.60%	42.90%	0.27%	0.91%	1.54%	2.59%	0.05%	0.14%	0.16%	0.16%
Moderate Risk: 6												
	6.14%	20.18%	33.16%	52.29%	2.67%	8.93%	15.02%	34.23%	2.67%	2.26%	2.67%	3.62%
	4.91%	9.03%	17.32%	40.98%	0.80%	2.67%	4.49%	15.02%	0.80%	0.68%	0.80%	1.59%
	5.52%	14.60%	25.24%	46.64%	1.73%	5.80%	9.75%	24.62%	1.73%	1.47%	1.73%	2.60%
isiting an elderly relative or friend in their home	5.52%	14.60%	25.24%	46.64%	1.73%	5.80%	9.75%	24.62%	1.73%	1.47%	1.73%	2.60%
loderate-High Risk: 7				7								
Going to a hair salon or barbershop	6.96%	17.24%	29.53%	47.20%	3.31%	8.45%	14.22%	28.57%	1.54%	1.42%	1.68%	2.18%
Eating in a restaurant (inside)	7.27%	13.03%	23.70%	38.61%	3.70%	7.35%	12.36%	20.79%	0.29%	0.49%	0.57%	0.57%
Attending a wedding or funeral	6.96%	17.24%	29.53%	47.20%	3.31%	8.45%	14.22%	28.57%	1.54%	1.42%	1.68%	2.18%
Traveling by plane	6.96%	17.24%	29.53%	47.20%	3.31%	8.45%	14.22%	28.57%	1.54%	1.42%	1.68%	2.18%
Playing basketball	6.96%	17.24%	29.53%	47.20%	3.31%	8.45%	14.22%	28.57%	1.54%	1.42%	1.68%	2.18%
laying football	6.96%	17.24%	29.53%	47.20%	3.31%	8.45%	14.22%	28.57%	1.54%	1.42%	1.68%	2.18%
lugging or shaking hands when greeting a friend	6.96%	17.24%	29.53%	47.20%	3.31%	8.45%	14.22%	28.57%	1.54%	1.42%	1.68%	2.18%
figh Risk: 8								4				
Eating at a buffet	7.44%	18.43%	31.57%	50.46%	3.53%	9.04%	15.20%	30.54%	1.64%	1.52%	1.80%	2.33%
/orking out at a gym	7.44%	18.43%	31.57%	50.46%	3.53%	9.04%	15.20%	30.54%	1.64%	1.52%	1.80%	2.33%
oing to an amusement park	7.44%	18.43%	31.57%	50.46%	3.53%	9.04%	15.20%	30.54%	1.64%	1.52%	1.80%	2.33%
oing to a movie theater	7.44%	18.43%	31.57%	50.46%	3.53%	9.04%	15.20%	30.54%	1.64%	1.52%	1.80%	2.33%
ery High Risk: 9		10		Vi. Vi.	4	0.0.7.		William T				
Attending a large music concert	7.89%	19.55%	33.48%	53.52%	3.75%	9.59%	16.12%	32.40%	1.74%	1.62%	1.91%	2.47%
Soing to a sports stadium	7.89%	19.55%	33.48%	53.52%	3.75%	9.59%	16.12%	32.40%	1.74%	1.62%	1.91%	2.47%
Attending a religious service with 500-plus worshipers	7.89%	19.55%	33.48%	53.52%	3.75%	9.59%	16.12%	32.40%	1.74%	1.62%	1.91%	2.47%
dending a religious service with 300-pius worshipers	7.89%	19.55%	33.48%	53.52%	3.75%	9.59%	16.12%	32.40%	1.74%	1.62%	1.91%	2.47%

Activities - General Risk & Ranking		San Benito (N	o Mask - No Distance)			San Benito (M	ask - Social Distance)		San Benit	o (Mask - Social D	Distance - Touchless (Redu	uce Touches by Factor of 10)
Low Risk: 1	Low/Minimal Crowd	Moderate Crowd	Medium/Substantial Crowd	Highly Crowded	Low/Minimal Crowd	Moderate Crowd	Medium/Substantial Crowd	Highly Crowded	Low/Minimal Crowd	Moderate Crowd	Medium/Substantial Crowd	Highly Crowded
Opening the mail	0.80%	5.35%	8.99%	12.19%	0.09%	0.62%	1.05%	1.42%	0.00%	0.01%	0.01%	0.02%
Low Risk: 2										2.2.7.2	******	
Getting restaurant takeout	1.14%	7.56%	12.72%	17.24%	0.13%	0.88%	1.48%	2.00%	0.00%	0.01%	0.02%	0.02%
Pumping gasoline	1.14%	7.56%	12.72%	17.24%	0.13%	0.88%	1.48%	2.00%	0.00%	0.01%	0.02%	0.02%
Playing tennis	1.14%	7.56%	12.72%	17.24%	0.13%	0.88%	1.48%	2.00%	0.00%	0.01%	0.02%	0.02%
Going camping	1.14%	7.56%	12.72%	17.24%	0.13%	0.88%	1.48%	2.00%	0.00%	0.01%	0.02%	0.02%
Low-Moderate Risk: 3	1.14/0	7.50/6	12.12/0	11.24/0	0.1370	0.0076	1.40 /0	2.00 /0	0.0076	0.0176	0.02 /0	0.0276
Grocery shopping	3.53%	5.62%	18.54%	36,22%	0.35%	4.75%	15.89%	26.72%	0.06%	0.84%	2.39%	2.83%
Going for a walk, run, or bike ride with others	1.39%	9.26%	15.57%	21.11%	0.16%	1.08%	1.81%	2.46%	0.00%	0.01%	0.02%	0.03%
Playing golf	1.39%	9.26%	15.57%	21.11%	0.16%	1.08%	1.81%	2.46%	0.00%	0.01%	0.02%	0.03%
Low-Moderate Risk: 4	1.39/0	9.20%	13.37 %	21.1170	0.10%	1.00%	1.0176	2.40 %	0.0076	0.0176	0.0276	0.03%
Staying at a hotel for two nights	4 640/	10.69%	17.98%	24.270/	0.15%	1.02%	1.71%	2.32%	0.00%	0.00%	0.00%	0.009/
Sitting in a doctor's waiting room	1.61% 1.61%	10.69%	17.98%	24.37% 24.37%	0.15%	1.02%	1.71%	2.32%	0.00%	0.00%	0.00%	0.00% 0.00%
5		10.69%	17.98%		0.15%	1.02%		2.32%		0.00%		
Going to a library or museum	1.61%			24.37%	0.15%		1.71%		0.00%	0.00%	0.00% 0.00%	0.00%
Eating in a restaurant (outside)	1.61%	10.69%	17.98%	24.37%	1 111	1.02%	1.71%	2.32%	0.00%			0.00%
Walking in a busy downtown	1.61%	10.69%	17.98%	24.37%	0.15%	1.02%	1.71%	2.32%	0.00%	0.00%	0.00%	0.00%
Spending an hour at a playground	1.61%	10.69%	17.98%	24.37%	0.15%	1.02%	1.71%	2.32%	0.00%	0.00%	0.00%	0.00%
Moderate Risk: 5	0.700/	40 550/	04 000/	05.050/	0.000/	4.000/	0.400/	0.500/	0.070/	0.400/	0.000/	0.000/
Having dinner at someone else's house	3.76%	12.55%	21.06%	35.25%	0.38%	1.26%	2.12%	3.56%	0.07%	0.19%	0.22%	0.22%
Attending a backyard barbecue	3.65%	12.19%	20.49%	34.44%	0.07%	0.22%	0.38%	0.63%	0.01%	0.03%	0.04%	0.04%
Going to a beach	3.70%	12.37%	20.78%	34.84%	0.22%	0.74%	1.25%	2.10%	0.04%	0.11%	0.13%	0.13%
Shopping at a mall	3.70%	12.37%	20.78%	34.84%	0.22%	0.74%	1.25%	2.10%	0.04%	0.11%	0.13%	0.13%
Moderate Risk: 6												
Sending kids to school, camp, or day care	4.99%	16.44%	27.15%	43.40%	2.17%	7.24%	12.18%	27.76%	2.17%	1.83%	2.17%	2.94%
Working a week in an office building	3.98%	7.33%	14.08%	33.59%	0.65%	2.17%	3.64%	12.18%	0.65%	0.55%	0.65%	1.29%
Swimming in a public pool	4.48%	11.88%	20.61%	38.50%	1.41%	4.70%	7.91%	19.97%	1.41%	1.19%	1.41%	2.11%
Visiting an elderly relative or friend in their home	4.48%	11.88%	20.61%	38.50%	1.41%	4.70%	7.91%	19.97%	1.41%	1.19%	1.41%	2.11%
Moderate-High Risk: 7												
Going to a hair salon or barbershop	5.65%	14.04%	24.14%	39.01%	2.68%	6.86%	11.53%	23.17%	1.25%	1.16%	1.37%	1.77%
Eating in a restaurant (inside)	5.90%	10.60%	19.35%	31.73%	3.00%	5.96%	10.02%	16.86%	0.23%	0.39%	0.47%	0.47%
Attending a wedding or funeral	5.65%	14.04%	24.14%	39.01%	2.68%	6.86%	11.53%	23.17%	1.25%	1.16%	1.37%	1.77%
Traveling by plane	5.65%	14.04%	24.14%	39.01%	2.68%	6.86%	11.53%	23.17%	1.25%	1.16%	1.37%	1.77%
Playing basketball	5.65%	14.04%	24.14%	39.01%	2.68%	6.86%	11.53%	23.17%	1.25%	1.16%	1.37%	1.77%
Playing football	5.65%	14.04%	24.14%	39.01%	2.68%	6.86%	11.53%	23.17%	1.25%	1.16%	1.37%	1.77%
Hugging or shaking hands when greeting a friend	5.65%	14.04%	24.14%	39.01%	2.68%	6.86%	11.53%	23.17%	1.25%	1.16%	1.37%	1.77%
High Risk: 8												
Eating at a buffet	6.04%	15.01%	25.81%	41.71%	2.87%	7.33%	12.33%	24.77%	1.33%	1.24%	1.46%	1.89%
Working out at a gym	6.04%	15.01%	25.81%	41.71%	2.87%	7.33%	12.33%	24.77%	1.33%	1.24%	1.46%	1.89%
Going to an amusement park	6.04%	15.01%	25.81%	41.71%	2.87%	7.33%	12.33%	24.77%	1.33%	1.24%	1.46%	1.89%
Going to a movie theater	6.04%	15.01%	25.81%	41.71%	2.87%	7.33%	12.33%	24.77%	1.33%	1.24%	1.46%	1.89%
Very High Risk: 9												
Attending a large music concert	6.41%	15.92%	27.38%	44.24%	3.04%	7.77%	13.07%	26.27%	1.41%	1.31%	1.55%	2.00%
Going to a sports stadium	6.41%	15.92%	27.38%	44.24%	3.04%	7.77%	13.07%	26.27%	1.41%	1.31%	1.55%	2.00%
Attending a religious service with 500-plus worshipers	6.41%	15.92%	27.38%	44.24%	3.04%	7.77%	13.07%	26.27%	1.41%	1.31%	1.55%	2.00%
Going to a bar	6.41%	15.92%	27.38%	44.24%	3.04%	7.77%	13.07%	26.27%	1.41%	1.31%	1.55%	2.00%
Frank Atl attack					N 40 4 41							1 0000

Activities - General Risk & Ranking		San Bernardino	(No Mask - No Distance)			San Bernardino (Mask - Social Distance)		San Bernard	dino (Mask - Socia	Il Distance - Touchless (Redu	ce Touches by Factor of 10
w Risk: 1	Low/Minimal Crowd	Moderate Crowd	Medium/Substantial Crowd	Highly Crowded	Low/Minimal Crowd	Moderate Crowd	Medium/Substantial Crowd	Highly Crowded	Low/Minimal Crowd	Moderate Crowd	Medium/Substantial Crowd	Highly Crowded
ening the mail	1.50%	9.98%	16.79%	22.76%	0.17%	1.16%	1.95%	2.65%	0.00%	0.01%	0.02%	0.03%
w Risk: 2												
tting restaurant takeout	2.12%	14.12%	23.75%	32.19%	0.25%	1.64%	2.76%	3,74%	0.00%	0.02%	0.03%	0.04%
Imping gasoline	2.12%	14.12%	23.75%	32.19%	0.25%	1.64%	2.76%	3.74%	0.00%	0.02%	0.03%	0.04%
aying tennis	2.12%	14.12%	23.75%	32.19%	0.25%	1.64%	2.76%	3.74%	0.00%	0.02%	0.03%	0.04%
oing camping	2.12%	14.12%	23.75%	32.19%	0.25%	1.64%	2.76%	3.74%	0.00%	0.02%	0.03%	0.04%
ow-Moderate Risk: 3	2.1270	14.1270	20.1070	02.1070	0.2070	1.0470	2.11 0 / 0	0.1 470	0.0070	0.0270	0.0070	0.0470
rocery shopping	6.59%	10.45%	33.91%	61.85%	0.66%	8.87%	29.67%	49.90%	0.12%	1.58%	4.46%	5.28%
oing for a walk, run, or bike ride with others	2.60%	17.29%	29.09%	39.42%	0.30%	2.01%	3.38%	4.58%	0.00%	0.02%	0.04%	0.05%
laying golf	2.60%	17.29%	29.09%	39.42%	0.30%	2.01%	3.38%	4.58%	0.00%	0.02%	0.04%	0.05%
pw-Moderate Risk: 4	2.00%	17.25%	29.09%	39.42%	0.30%	2.0176	3.30 /0	4.30%	0.0076	0.0276	U.U4 70	0.03%
	2.000/	40.070/	22 E00/	AE E00/	0.250/	1.64%	2.769/	2.740/	0.000/	0.000/	0.000/	0.000/
taying at a hotel for two nights	3.00% 3.00%	19.97% 19.97%	33.58% 33.58%	45.52% 45.52%	0.25% 0.25%	1.64%	2.76% 2.76%	3.74% 3.74%	0.00% 0.00%	0.00%	0.00% 0.00%	0.00% 0.00%
tting in a doctor's waiting room												
oing to a library or museum	3.00%	19.97%	33.58%	45.52%	0.25%	1.64%	2.76%	3.74%	0.00%	0.00%	0.00%	0.00%
ating in a restaurant (outside)	3.00%	19.97%	33.58%	45.52%	0.25%	1.64%	2.76%	3.74%	0.00%	0.00%	0.00%	0.00%
alking in a busy downtown	3.00%	19.97%	33.58%	45.52%	0.25%	1.64%	2.76%	3.74%	0.00%	0.00%	0.00%	0.00%
pending an hour at a playground	3.00%	19.97%	33.58%	45.52%	0.25%	1.64%	2.76%	3.74%	0.00%	0.00%	0.00%	0.00%
oderate Risk: 5												
aving dinner at someone else's house	7.02%	23.38%	39.10%	65.04%	0.70%	2.35%	3.95%	6.65%	0.13%	0.35%	0.42%	0.42%
tending a backyard barbecue	6.81%	22.75%	38.24%	64.24%	0.13%	0.42%	0.70%	1.18%	0.02%	0.06%	0.08%	0.08%
oing to a beach	6.91%	23.06%	38.67%	64.64%	0.41%	1.38%	2.33%	3.92%	0.07%	0.21%	0.25%	0.25%
hopping at a mall	6.91%	23.06%	38.67%	64.64%	0.41%	1.38%	2.33%	3.92%	0.07%	0.21%	0.25%	0.25%
oderate Risk: 6												
	9.27%	30.04%	48.48%	72.41%	4.04%	13.52%	22.74%	51.85%	4.04%	3.42%	4.04%	5.48%
orking a week in an office building	7.43%	13.62%	26.01%	59.63%	1.21%	4.04%	6.80%	22.74%	1.21%	1.02%	1.21%	2.41%
	8.35%	21.83%	37.25%	66.02%	2.63%	8.78%	14.77%	37.30%	2.63%	2.22%	2.63%	3.94%
siting an elderly relative or friend in their home	8.35%	21.83%	37.25%	66.02%	2.63%	8.78%	14.77%	37.30%	2.63%	2.22%	2.63%	3.94%
oderate-High Risk: 7												
oing to a hair salon or barbershop	10,50%	25.74%	43.38%	66.49%	5.01%	12.80%	21.53%	43.27%	2.33%	2.16%	2.55%	3.30%
ating in a restaurant (inside)	10.95%	19.53%	35.06%	55.63%	5.60%	11.13%	18.72%	31.49%	0.44%	0.73%	0.87%	0.87%
ttending a wedding or funeral	10.50%	25.74%	43.38%	66.49%	5.01%	12.80%	21.53%	43.27%	2.33%	2.16%	2.55%	3.30%
raveling by plane	10.50%	25.74%	43.38%	66.49%	5.01%	12.80%	21.53%	43,27%	2.33%	2.16%	2.55%	3.30%
laying basketball	10.50%	25.74%	43.38%	66.49%	5.01%	12.80%	21.53%	43.27%	2.33%	2.16%	2.55%	3.30%
aying football	10.50%	25.74%	43.38%	66.49%	5.01%	12.80%	21.53%	43.27%	2.33%	2.16%	2.55%	3.30%
ugging or shaking hands when greeting a friend	10.50%	25.74%	43.38%	66.49%	5.01%	12.80%	21.53%	43.27%	2.33%	2.16%	2.55%	3.30%
igh Risk: 8	10.0070	23.14/0	70.0070	30.4370	3.0170	12.0070	21.00/0	75.21 /0	2.00/0	2.1070	2.00/0	3,3070
ating at a buffet	11.23%	27.52%	46.38%	71.08%	5.35%	13.69%	23.02%	46.26%	2.49%	2.31%	2.73%	3.53%
	11.23%	27.52%	46.38%		5.35%						2.73%	3.53%
orking out at a gym				71.08%	5.35%	13.69%	23.02%	46.26%	2.49%	2.31%		3.53%
ing to an amusement park	11.23%	27.52%	46.38%	71.08%	5.35%	13.69%	23.02%	46.26%	2.49%	2.31%	2.73%	3.53%
oing to a movie theater	11.23%	27.52%	46.38%	71.08%	5.35%	13.69%	23.02%	46.26%	2.49%	2.31%	2.73%	3.53%
ery High Risk: 9	44.0404	00.400/	10.100/	77.000/	E 000/	4.4 500/	04.440/	10.000/	0.0404	0.450/	0.000/	0.740/
tending a large music concert	11.91%	29.19%	49.19%	75.39%	5.68%	14.52%	24.41%	49.06%	2.64%	2.45%	2.89%	3.74%
oing to a sports stadium	11.91%	29.19%	49.19%	75.39%	5.68%	14.52%	24.41%	49.06%	2.64%	2.45%	2.89%	3.74%
ttending a religious service with 500-plus worshipers	11.91%	29.19%	49.19%	75.39%	5.68%	14.52%	24.41%	49.06%	2.64%	2.45%	2.89%	3.74%
oing to a bar	11.91%	29.19%	49.19%	75.39%	5.68%	14.52%	24.41%	49.06%	2.64%	2.45%	2.89%	3.74%

Activities - General Risk & Ranking		San Diego (N	o Mask - No Distance)			San Diego (Ma	isk - Social Distance)		San Dieg	jo (Mask - Social C	Distance - Touchless (Redu	ce Touches by Factor of 10)
ow Risk: 1	Low/Minimal Crowd	Moderate Crowd	Medium/Substantial Crowd	Highly Crowded	Low/Minimal Crowd	Moderate Crowd	Medium/Substantial Crowd	Highly Crowded	Low/Minimal Crowd	Moderate Crowd	Medium/Substantial Crowd	Highly Crowded
ening the mail	1.01%	6.73%	11.31%	15.33%	0.12%	0.78%	1.32%	1.78%	0.00%	0.01%	0.01%	0.02%
w Risk: 2						1000						
tting restaurant takeout	1.43%	9.51%	16.00%	21.69%	0.17%	1.11%	1.86%	2.52%	0.00%	0.01%	0.02%	0.03%
mping gasoline	1.43%	9.51%	16.00%	21.69%	0.17%	1,11%	1.86%	2.52%	0.00%	0.01%	0.02%	0.03%
aying tennis	1.43%	9.51%	16.00%	21.69%	0.17%	1.11%	1.86%	2.52%	0.00%	0.01%	0.02%	0.03%
ing camping	1.43%	9.51%	16.00%	21.69%	0.17%	1.11%	1.86%	2.52%	0.00%	0.01%	0.02%	0.03%
w-Moderate Risk: 3	1.40 /0	3.3170	10.00 /0	21.03/0	0.1170	1.1170	1.0070	2.32/0	0.0070	0.0170	0.02 /0	0.0070
ocery shopping	4.44%	7.07%	23.21%	44.62%	0.44%	5.98%	19.99%	33.62%	0.08%	1.06%	3.01%	3.56%
ing for a walk, run, or bike ride with others	1.75%	11.65%	19.60%	26.56%	0.20%	1.36%	2.28%	3.09%	0.00%	0.01%	0.02%	0.03%
aying golf	1.75%	11.65%	19.60%	26.56%	0.20%	1.36%	2.28%	3.09%	0.00%	0.01%	0.02%	0.03%
w-Moderate Risk: 4	1.7370	11.0376	13.00%	20.30%	0.20%	1.30%	2.2070	3.0976	0.00%	0.0176	0.0276	0.03 //
aying at a hotel for two nights	2.02%	13.45%	22.63%	30.67%	0.17%	1.11%	1.86%	2.52%	0.00%	0.00%	0.00%	0.00%
, ,	2.02%	13.45%	22.63%	30.67%	0.17%	1.11%	1.86%	2.52%	0.00%	0.00%	0.00%	0.00%
tting in a doctor's waiting room					_							
ping to a library or museum	2.02%	13.45%	22.63%	30.67%	0.17%	1.11%	1.86%	2.52%	0.00%	0.00%	0.00%	0.00%
tting in a restaurant (outside)	2.02%	13.45%	22.63%	30.67%	0.17%	1.11%	1.86%	2.52%	0.00%	0.00%	0.00%	0.00%
alking in a busy downtown	2.02%	13.45%	22.63%	30.67%	0.17%	1.11%	1.86%	2.52%	0.00%	0.00%	0.00%	0.00%
pending an hour at a playground	2.02%	13.45%	22.63%	30.67%	0.17%	1.11%	1.86%	2.52%	0.00%	0.00%	0.00%	0.00%
oderate Risk: 5												
ving dinner at someone else's house	4.73%	15.78%	26.46%	44.22%	0.47%	1.58%	2.66%	4.48%	0.08%	0.24%	0.28%	0.28%
ending a backyard barbecue	4.59%	15.33%	25.78%	43.32%	0.08%	0.28%	0.47%	0.80%	0.02%	0.04%	0.05%	0.05%
ping to a beach	4.66%	15.56%	26.12%	43.77%	0.28%	0.93%	1.57%	2.64%	0.05%	0.14%	0.17%	0.17%
opping at a mall	4.66%	15.56%	26.12%	43.77%	0.28%	0.93%	1.57%	2.64%	0.05%	0.14%	0.17%	0.17%
oderate Risk: 6												
	6.27%	20.57%	33.79%	53.19%	2.72%	9.11%	15.32%	34.93%	2.72%	2.31%	2.73%	3.69%
	5.01%	9.21%	17.66%	41.76%	0.81%	2.73%	4.58%	15.32%	0.81%	0.69%	0.82%	1.62%
rimming in a public pool	5.64%	14.89%	25.73%	47.47%	1.77%	5.92%	9.95%	25.13%	1.77%	1.50%	1.77%	2.66%
	5.64%	14.89%	25.73%	47.47%	1.77%	5.92%	9.95%	25.13%	1.77%	1.50%	1.77%	2.66%
derate-High Risk: 7												
ping to a hair salon or barbershop	7.10%	17.58%	30.10%	48.04%	3.37%	8.63%	14.51%	29.15%	1.57%	1.45%	1.72%	2.22%
ting in a restaurant (inside)	7.41%	13.29%	24.16%	39.32%	3.77%	7.50%	12.61%	21.21%	0.29%	0.50%	0.59%	0.59%
tending a wedding or funeral	7.10%	17.58%	30.10%	48.04%	3.37%	8.63%	14.51%	29.15%	1.57%	1.45%	1.72%	2.22%
aveling by plane	7.10%	17.58%	30.10%	48.04%	3.37%	8.63%	14.51%	29.15%	1.57%	1.45%	1.72%	2.22%
aying basketball	7.10%	17.58%	30.10%	48.04%	3.37%	8.63%	14.51%	29.15%	1.57%	1.45%	1.72%	2.22%
aying football	7.10%	17.58%	30.10%	48.04%	3.37%	8.63%	14.51%	29.15%	1.57%	1.45%	1.72%	2.22%
ugging or shaking hands when greeting a friend	7.10%	17.58%	30.10%	48.04%	3.37%	8.63%	14.51%	29.15%	1.57%	1.45%	1.72%	2.22%
gh Risk: 8												
ting at a buffet	7.59%	18.80%	32.17%	51.36%	3.61%	9.22%	15.51%	31.17%	1.68%	1.55%	1.84%	2.38%
rking out at a gym	7.59%	18.80%	32.17%	51.36%	3.61%	9.22%	15.51%	31.17%	1.68%	1.55%	1.84%	2,38%
ing to an amusement park	7.59%	18.80%	32.17%	51.36%	3.61%	9.22%	15.51%	31.17%	1.68%	1.55%	1.84%	2.38%
ng to a movie theater	7.59%	18.80%	32.17%	51.36%	3.61%	9.22%	15.51%	31.17%	1.68%	1.55%	1.84%	2.38%
ry High Risk: 9	1.0070	10.0070	V2111/0	0110070	0.0170	0.22/0	10.01/0	V1117/0	1.0070	1.0070	110-170	2100/0
ending a large music concert	8.05%	19.94%	34.13%	54.47%	3.83%	9.78%	16.45%	33.06%	1.78%	1.65%	1.95%	2.52%
ing to a sports stadium	8.05%	19.94%	34.13%	54.47%	3.83%	9.78%	16.45%	33.06%	1.78%	1.65%	1.95%	2.52%
ending a religious service with 500-plus worshipers	8.05%	19.94%	34.13%	54.47%	3.83%	9.78%	16.45%	33.06%	1.78%	1.65%	1.95%	2.52%
• • •				54.47%						1.65%		
oing to a bar	8.05%	19.94%	34.13%	34.47%	3.83%	9.78%	16.45%	33.06%	1.78%	1.00%	1.95%	2.52%

Activities - General Risk & Ranking											Distance - Touchless (Red	duce Touches by Factor of 10)
Low Risk: 1	Low/Minimal Crowd	Moderate Crowd	Medium/Substantial Crowd	Highly Crowded	Low/Minimal Crowd	Moderate Crowd	Medium/Substantial Crowd	Highly Crowded	Low/Minimal Crowd	Moderate Crowd	Medium/Substantial Crowd	Highly Crowded
Opening the mail	0.56%	3.72%	6.26%	8.48%	0.07%	0.43%	0.73%	0.99%	0.00%	0.01%	0.01%	0.01%
Low Risk: 2												
Getting restaurant takeout	0.79%	5.26%	8.85%	12.00%	0.09%	0.61%	1.03%	1.40%	0.00%	0.01%	0.01%	0.02%
Pumping gasoline	0.79%	5.26%	8.85%	12.00%	0.09%	0.61%	1.03%	1.40%	0.00%	0.01%	0.01%	0.02%
Playing tennis	0.79%	5.26%	8.85%	12.00%	0.09%	0.61%	1.03%	1.40%	0.00%	0.01%	0.01%	0.02%
Going camping	0.79%	5.26%	8.85%	12.00%	0.09%	0.61%	1.03%	1.40%	0.00%	0.01%	0.01%	0.02%
Low-Moderate Risk: 3	0.7 9 /6	3.20 /6	0.05 /0	12.00/6	0.0376	0.01/6	1.03 /0	1.40 /6	0.00 /6	0.0176	0.01/0	0.0276
Grocery shopping	2,46%	3.92%	12.96%	25.68%	0.25%	3.31%	11.06%	18.60%	0.04%	0.59%	1.66%	1.97%
Going for a walk, run, or bike ride with others	0.97%	6.45%	10.84%	14.70%	0.11%	0.75%	1.26%	1.71%	0.00%	0.01%	0.02%	0.02%
0	0.97%	6.45%	10.84%	14.70%	0.11%	0.75%	1.26%	1.71%	0.00%	0.01%	0.02%	0.02%
Playing golf Low-Moderate Risk: 4	0.97%	0.43%	10.04%	14.70%	0.11%	0.75%	1.20%	1.71%	0.00%	0.01%	0.02%	0.02%
	4.400/	7.440/	40 500/	40.070/	0.400/	4.000/	0.000/	0.700/	0.000/	0.000/	0.000/	0.000/
Staying at a hotel for two nights	1.12%	7.44% 7.44%	12.52% 12.52%	16.97%	0.18%	1.22%	2.06% 2.06%	2.79% 2.79%	0.00%	0.00%	0.00%	0.00%
Sitting in a doctor's waiting room	1.12%			16.97%	0.18%	1.22%			0.00%	0.00%	0.00%	0.00%
Going to a library or museum	1.12%	7.44%	12.52%	16.97%	0.18%	1.22%	2.06%	2.79%	0.00%	0.00%	0.00%	0.00%
Eating in a restaurant (outside)	1.12%	7.44%	12.52%	16.97%	0.18%	1.22%	2.06%	2.79%	0.00%	0.00%	0.00%	0.00%
Walking in a busy downtown	1.12%	7.44%	12.52%	16.97%	0.18%	1.22%	2.06%	2.79%	0.00%	0.00%	0.00%	0.00%
Spending an hour at a playground	1.12%	7.44%	12.52%	16.97%	0.18%	1.22%	2.06%	2.79%	0.00%	0.00%	0.00%	0.00%
Moderate Risk: 5												
Having dinner at someone else's house	2.62%	8.75%	14.68%	24.60%	0.26%	0.88%	1.47%	2.48%	0.05%	0.13%	0.16%	0.16%
Attending a backyard barbecue	2.54%	8.48%	14.27%	23.98%	0.05%	0.16%	0.26%	0.44%	0.01%	0.02%	0.03%	0.03%
Going to a beach	2.58%	8.61%	14.47%	24.29%	0.15%	0.52%	0.87%	1.46%	0.03%	0.08%	0.09%	0.09%
Shopping at a mall	2.58%	8.61%	14.47%	24.29%	0.15%	0.52%	0.87%	1.46%	0.03%	0.08%	0.09%	0.09%
Moderate Risk: 6												
Sending kids to school, camp, or day care	3.47%	11.50%	19.08%	30.90%	1.51%	5.04%	8.48%	19.33%	1.51%	1.28%	1.51%	2.04%
Working a week in an office building	2.77%	5.11%	9.82%	23.64%	0.45%	1.51%	2.54%	8.48%	0.45%	0.38%	0.45%	0.90%
Swimming in a public pool	3.12%	8.30%	14.45%	27.27%	0.98%	3.27%	5.51%	13.90%	0.98%	0.83%	0.98%	1.47%
Visiting an elderly relative or friend in their home	3.12%	8.30%	14.45%	27.27%	0.98%	3.27%	5.51%	13.90%	0.98%	0.83%	0.98%	1.47%
Moderate-High Risk: 7												
Going to a hair salon or barbershop	3.94%	9.81%	16.95%	27.67%	1.87%	4.77%	8.03%	16.13%	0.87%	0.80%	0.95%	1.23%
Eating in a restaurant (inside)	4.11%	7.40%	13.55%	22.38%	2.09%	4.15%	6.98%	11.74%	0.16%	0.27%	0.32%	0.32%
Attending a wedding or funeral	3.94%	9.81%	16.95%	27.67%	1.87%	4.77%	8.03%	16.13%	0.87%	0.80%	0.95%	1.23%
Traveling by plane	3.94%	9.81%	16.95%	27.67%	1.87%	4.77%	8.03%	16.13%	0.87%	0.80%	0.95%	1.23%
Playing basketball	3.94%	9.81%	16.95%	27.67%	1.87%	4.77%	8.03%	16.13%	0.87%	0.80%	0.95%	1.23%
Playing football	3.94%	9.81%	16.95%	27.67%	1.87%	4.77%	8.03%	16.13%	0.87%	0.80%	0.95%	1.23%
Hugging or shaking hands when greeting a friend	3.94%	9.81%	16.95%	27.67%	1.87%	4.77%	8.03%	16.13%	0.87%	0.80%	0.95%	1.23%
High Risk: 8												
Eating at a buffet	4.21%	10.49%	18.12%	29.58%	2.00%	5.10%	8.58%	17.24%	0.93%	0.86%	1.02%	1.31%
Working out at a gym	4.21%	10.49%	18.12%	29.58%	2.00%	5.10%	8.58%	17.24%	0.93%	0.86%	1.02%	1.31%
Going to an amusement park	4.21%	10.49%	18.12%	29.58%	2.00%	5.10%	8.58%	17.24%	0.93%	0.86%	1.02%	1.31%
Going to a movie theater	4.21%	10.49%	18.12%	29.58%	2.00%	5.10%	8.58%	17.24%	0.93%	0.86%	1.02%	1.31%
Very High Risk: 9	7.21/0	10.7370	10.12/0	23.3070	2.0078	3.1070	0.0070	11.27/0	0.0070	0.0070	1102/0	1.0170
Attending a large music concert	4.47%	11.12%	19.21%	31.37%	2.12%	5.41%	9.10%	18.29%	0.98%	0.91%	1.08%	1.39%
	4.47%		19.21%	31.37%		5.41%		18.29%	0.98%	0.91%	1.08%	1.39%
Going to a sports stadium		11.12%			2.12%		9.10%					
Attending a religious service with 500-plus worshipers	4.47%	11.12%	19.21%	31.37%	2.12%	5.41%	9.10%	18.29%	0.98%	0.91%	1.08%	1.39%
Going to a bar	4.47%	11.12%	19.21%	31.37%	2.12%	5.41%	9.10%	18.29%	0.98%	0.91%	1.08%	1.39%

ities - General Risk & Ranking		San Joaquin (N	lo Mask - No Distance)			San Joaquin (N	Mask - Social Distance)		San Joaq	uin (Mask - Social	Distance - Touchless (Reduce	Touches by Factor of 10
Risk: 1	Low/Minimal Crowd	Moderate Crowd	Medium/Substantial Crowd	Highly Crowded	Low/Minimal Crowd	Moderate Crowd	Medium/Substantial Crowd	Highly Crowded	Low/Minimal Crowd	Moderate Crowd	Medium/Substantial Crowd	Highly Crowded
ing the mail	0.79%	5.25%	8.84%	11.98%	0.09%	0.61%	1.03%	1.39%	0.00%	0.01%	0.01%	0.02%
Risk: 2												
ng restaurant takeout	1.12%	7.43%	12.50%	16.94%	0.13%	0.86%	1.45%	1.97%	0.00%	0.01%	0.02%	0.02%
ping gasoline	1.12%	7.43%	12.50%	16.94%	0.13%	0.86%	1.45%	1.97%	0.00%	0.01%	0.02%	0.02%
ring tennis	1.12%	7.43%	12.50%	16.94%	0.13%	0.86%	1.45%	1.97%	0.00%	0.01%	0.02%	0.02%
ng camping	1.12%	7.43%	12.50%	16.94%	0.13%	0.86%	1.45%	1.97%	0.00%	0.01%	0.02%	0.02%
-Moderate Risk: 3				-								
cery shopping	3.47%	5.52%	18.22%	35.65%	0.35%	4.67%	15.61%	26.26%	0.06%	0.83%	2.35%	2.78%
ng for a walk, run, or bike ride with others	1.37%	9.10%	15.30%	20.74%	0.16%	1.06%	1.78%	2.41%	0.00%	0.01%	0.02%	0.03%
ying golf	1.37%	9.10%	15.30%	20.74%	0.16%	1.06%	1.78%	2.41%	0.00%	0.01%	0.02%	0.03%
v-Moderate Risk: 4							700					
ring at a hotel for two nights	1.58%	10.51%	17.67%	23.95%	0.15%	1.00%	1.68%	2.27%	0.00%	0.00%	0.00%	0.00%
ng in a doctor's waiting room	1.58%	10.51%	17.67%	23.95%	0.15%	1.00%	1.68%	2.27%	0.00%	0.00%	0.00%	0.00%
ng to a library or museum	1.58%	10.51%	17.67%	23.95%	0.15%	1.00%	1.68%	2.27%	0.00%	0.00%	0.00%	0.00%
ing in a restaurant (outside)	1.58%	10.51%	17.67%	23.95%	0.15%	1.00%	1.68%	2.27%	0.00%	0.00%	0.00%	0.00%
king in a busy downtown	1.58%	10.51%	17.67%	23.95%	0.15%	1.00%	1.68%	2.27%	0.00%	0.00%	0.00%	0.00%
ending an hour at a playground	1.58%	10.51%	17.67%	23.95%	0.15%	1.00%	1.68%	2.27%	0.00%	0.00%	0.00%	0.00%
derate Risk: 5												
ving dinner at someone else's house	3.70%	12.34%	20,70%	34.64%	0.37%	1.24%	2.08%	3.50%	0.07%	0.19%	0.22%	0.22%
ending a backyard barbecue	3.58%	11.97%	20.13%	33.84%	0.07%	0.22%	0.37%	0.62%	0.01%	0.03%	0.04%	0.04%
ng to a beach	3.64%	12.16%	20.42%	34.24%	0.22%	0.73%	1.23%	2.06%	0.04%	0.11%	0.13%	0.13%
opping at a mall	3.64%	12.16%	20.42%	34.24%	0.22%	0.73%	1.23%	2.06%	0.04%	0.11%	0.13%	0.13%
derate Risk: 6	0.0476	12.1070	E0.4E /0	O4.2470	U.LL /0	0.1070	1.2070	2.00%	0.0476	0.1170	0.1070	0.1070
nding kids to school, camp, or day care	4.90%	16.16%	26,70%	42.74%	2.13%	7.12%	11.97%	27.28%	2.13%	1.80%	2.13%	2.88%
rking a week in an office building	3.91%	7.20%	13.83%	33.04%	0.64%	2.13%	3.58%	11.97%	0.64%	0.54%	0.64%	1.27%
	4.41%	11.68%	20.27%	37.89%	1.38%	4.62%	7.77%	19.62%	1.38%	1.17%	1.38%	2.08%
iting an elderly relative or friend in their home	4.41%	11.68%	20.27%	37.89%	1.38%	4.62%	7.77%	19.62%	1.38%	1.17%	1.38%	2.08%
derate-High Risk: 7		1110070	20:2: 70	0110070			,	1010270			110070	2.0070
ng to a hair salon or barbershop	5.55%	13.80%	23.74%	38.40%	2.63%	6.74%	11.33%	22.77%	1.22%	1.14%	1.34%	1.74%
ng in a restaurant (inside)	5.80%	10.42%	19.02%	31.22%	2.95%	5.86%	9.85%	16.57%	0.23%	0.39%	0.46%	0.46%
ending a wedding or funeral	5.55%	13.80%	23.74%	38.40%	2.63%	6.74%	11,33%	22.77%	1.22%	1.14%	1.34%	1.74%
veling by plane	5.55%	13.80%	23.74%	38.40%	2.63%	6.74%	11.33%	22.77%	1.22%	1.14%	1.34%	1.74%
ying basketball	5.55%	13.80%	23.74%	38.40%	2.63%	6.74%	11.33%	22.77%	1.22%	1.14%	1.34%	1.74%
ying football	5.55%	13.80%	23.74%	38.40%	2.63%	6.74%	11.33%	22.77%	1.22%	1.14%	1.34%	1.74%
gging or shaking hands when greeting a friend	5.55%	13.80%	23.74%	38.40%	2.63%	6.74%	11.33%	22.77%	1.22%	1.14%	1.34%	1.74%
h Risk: 8	0.0070	10.0070	20.1 470	00.4070	2.0070	0.1470	11.0070	22.1170	112270	111470	110470	111470
ing at a buffet	5.94%	14.75%	25.38%	41.05%	2.82%	7.20%	12.11%	24.34%	1.31%	1.21%	1.44%	1.86%
rking out at a gym	5.94%	14.75%	25.38%	41.05%	2.82%	7.20%	12.11%	24.34%	1.31%	1.21%	1.44%	1.86%
ng to an amusement park	5.94%	14.75%	25.38%	41.05%	2.82%	7.20%	12.11%	24.34%	1.31%	1.21%	1.44%	1.86%
ng to a movie theater	5.94%	14.75%	25.38%	41.05%	2.82%	7.20%	12.11%	24.34%	1.31%	1.21%	1.44%	1.86%
High Risk: 9	J.J4 /J	17.13/0	25.50 /0	71.0370	2.02 /0	1.20/0	12.11/0	ZT.JT/0	1.0170	1.21/0	1.77/0	1.00/0
ending a large music concert	6.30%	15.65%	26.92%	43.54%	2.99%	7.64%	12.85%	25.82%	1.39%	1.29%	1.52%	1.97%
nding a large music concert ng to a sports stadium	6.30%	15.65%	26.92%	43.54%	2.99%	7.64%	12.85%	25.82%	1.39%	1.29%	1.52%	1.97%
nding a religious service with 500-plus worshipers	6.30%	15.65%	26.92%	43.54%	2.99%	7.64%	12.85%	25.82%	1.39%	1.29%	1.52%	1.97%
	6.30%	15.65%		43.54%				25.82%		1.29%		
g to a bar	ıteX@aillu		26.92%	ne: (510)	2.99%	7.64%	12.85%	25.82%	1.39%	1.29%	1.52%	1.97%

Activities - General Risk & Ranking		San Luis Obispo	(No Mask - No Distance)			San Luis Obispo	Mask - Social Distance)		San Luis Ob	oispo (Mask - <mark>Soci</mark>	al Distance - Touchless (Redu	uce Touches by Factor of 10
ow Risk: 1	Low/Minimal Crowd	Moderate Crowd	Medium/Substantial Crowd	Highly Crowded	Low/Minimal Crowd	Moderate Crowd	Medium/Substantial Crowd	Highly Crowded	Low/Minimal Crowd	Moderate Crowd	Medium/Substantial Crowd	Highly Crowded
pening the mail	1.06%	7.03%	11.82%	16.02%	0.12%	0.82%	1.37%	1.86%	0.00%	0.01%	0.01%	0.02%
w Risk: 2							100					
etting restaurant takeout	1.50%	9.94%	16.72%	22.66%	0.17%	1.16%	1.94%	2.64%	0.00%	0.01%	0.02%	0.03%
umping gasoline	1.50%	9.94%	16.72%	22.66%	0.17%	1.16%	1.94%	2.64%	0.00%	0.01%	0.02%	0.03%
aying tennis	1.50%	9.94%	16.72%	22.66%	0.17%	1.16%	1.94%	2.64%	0.00%	0.01%	0.02%	0.03%
oing camping	1.50%	9.94%	16.72%	22.66%	0.17%	1.16%	1.94%	2.64%	0.00%	0.01%	0.02%	0.03%
ow-Moderate Risk: 3	1.5070	3.3470	10.7 2 /0	22.0070	0.1170	1.1070	1.0470	2.0470	0.0070	0.0170	0.02 /0	0.0370
rocery shopping	4.64%	7.38%	24.18%	46.12%	0.46%	6.25%	20.89%	35.12%	0.08%	1.11%	3,14%	3.71%
oing for a walk, run, or bike ride with others	1.83%	12.17%	20.47%	27.75%	0.40 %	1.42%	2.38%	3.23%	0.00%	0.02%	0.03%	0.03%
<u> </u>	1.83%	12.17%	20.47%	27.75%	0.21%	1.42%	2.38%	3.23%	0.00%	0.02%	0.03%	0.03%
aying golf	1.03/0	12.17/0	20.41 70	21.13%	0.2170	1.4270	2.30%	3.2370	0.00 /6	0.0276	0.0376	0.03/6
ow-Moderate Risk: 4	0.440/	44.000/	00.040/	20.040/	0.000/	4.000/	0.050/	0.040/	0.000/	0.000/	0.000/	0.000/
aying at a hotel for two nights	2.11%	14.06%	23.64%	32.04%	0.20%	1.33%	2.25%	3.04%	0.00%	0.00%	0.00%	0.00%
tting in a doctor's waiting room	2.11%	14.06%	23.64%	32.04%	0.20%	1.33%	2.25%	3.04%	0.00%	0.00%	0.00%	0.00%
oing to a library or museum	2.11%	14.06%	23.64%	32.04%	0.20%	1.33%	2.25%	3.04%	0.00%	0.00%	0.00%	0.00%
ating in a restaurant (outside)	2.11%	14.06%	23.64%	32.04%	0.20%	1.33%	2.25%	3.04%	0.00%	0.00%	0.00%	0.00%
alking in a busy downtown	2.11%	14.06%	23.64%	32.04%	0.20%	1.33%	2.25%	3.04%	0.00%	0.00%	0.00%	0.00%
pending an hour at a playground	2.11%	14.06%	23.64%	32.04%	0.20%	1.33%	2.25%	3.04%	0.00%	0.00%	0.00%	0.00%
											i.	
	4.94%	16.49%	27.63%	46.13%	0.49%	1.65%	2.78%	4.68%	0.09%	0.25%	0.29%	0.30%
	4.79%	16.02%	26.93%	45.25%	0.09%	0.29%	0.50%	0.83%	0.02%	0.04%	0.05%	0.05%
ping to a beach	4.87%	16.25%	27.28%	45.69%	0.29%	0.97%	1.64%	2.76%	0.05%	0.15%	0.17%	0.17%
	4.87%	16.25%	27.28%	45.69%	0.29%	0.97%	1.64%	2.76%	0.05%	0.15%	0.17%	0.17%
oderate Risk: 6												
nding kids to school, camp, or day care	6.54%	21.44%	35.12%	54.84%	2.85%	9.52%	16.01%	36.49%	2.85%	2.41%	2.85%	3.86%
orking a week in an office building	5.23%	9.62%	18.43%	43.36%	0.85%	2.85%	4.79%	16.01%	0.85%	0.72%	0.85%	1.69%
vimming in a public pool	5.89%	15.53%	26.77%	49.10%	1.85%	6,18%	10.40%	26.25%	1.85%	1.56%	1.85%	2.78%
siting an elderly relative or friend in their home	5.89%	15.53%	26.77%	49.10%	1.85%	6.18%	10.40%	26.25%	1.85%	1.56%	1.85%	2.78%
oderate-High Risk: 7												
oing to a hair salon or barbershop	7.42%	18.33%	31.30%	49.65%	3.52%	9.01%	15.16%	30.46%	1.64%	1.52%	1.80%	2.32%
ating in a restaurant (inside)	7.74%	13.86%	25.15%	40.77%	3.94%	7.84%	13.18%	22.16%	0.31%	0.52%	0.61%	0.61%
tending a wedding or funeral	7.42%	18.33%	31.30%	49.65%	3.52%	9.01%	15.16%	30.46%	1.64%	1.52%	1.80%	2.32%
aveling by plane	7.42%	18.33%	31.30%	49.65%	3.52%	9.01%	15.16%	30.46%	1.64%	1.52%	1.80%	2.32%
laying basketball	7.42%	18.33%	31.30%	49.65%	3.52%	9.01%	15.16%	30.46%	1.64%	1.52%	1.80%	2.32%
· ·	7.42%	18.33%	31.30%	49.65%	3.52%	9.01%	15.16%	30.46%	1.64%	1.52%	1.80%	2.32%
aying football ugging or shaking hands when greeting a friend												2.32%
	7.42%	18.33%	31.30%	49.65%	3.52%	9.01%	15.16%	30.46%	1.64%	1.52%	1.80%	2.32%
gh Risk: 8	7.000/	40.000/	00.400/	F0.070/	0.770/	0.000/	40.000/	00.500/	4.750/	4.000/	4.000/	0.400/
ting at a buffet	7.93%	19.60%	33.46%	53.07%	3.77%	9.63%	16.20%	32.56%	1.75%	1.62%	1.92%	2.48%
rking out at a gym	7.93%	19.60%	33.46%	53.07%	3.77%	9.63%	16.20%	32.56%	1.75%	1.62%	1.92%	2.48%
ing to an amusement park	7.93%	19.60%	33.46%	53.07%	3.77%	9.63%	16.20%	32.56%	1.75%	1.62%	1.92%	2.48%
ing to a movie theater	7.93%	19.60%	33.46%	53.07%	3.77%	9.63%	16.20%	32.56%	1.75%	1.62%	1.92%	2.48%
ry High Risk: 9												
tending a large music concert	8.41%	20.78%	35.49%	56.29%	4.00%	10.22%	17.19%	34.54%	1.86%	1.72%	2.04%	2.63%
oing to a sports stadium	8.41%	20.78%	35.49%	56.29%	4.00%	10.22%	17.19%	34.54%	1.86%	1.72%	2.04%	2.63%
tending a religious service with 500-plus worshipers	8.41%	20.78%	35.49%	56.29%	4.00%	10.22%	17.19%	34.54%	1.86%	1.72%	2.04%	2.63%
oing to a bar	8.41%	20.78%	35.49%	56.29%	4.00%	10.22%	17.19%	34.54%	1.86%	1.72%	2.04%	2.63%

Activities - General Risk & Ranking		San Mateo (N	Mask - No Distance)			San Mateo (Ma	sk - Social Distance)		San Mate	o (Mask - Social D	istance - Touchless (Reduc	Touches by Factor of 10)
Low Risk: 1	Low/Minimal Crowd	Moderate Crowd	Medium/Substantial Crowd	Highly Crowded	Low/Minimal Crowd	Moderate Crowd	Medium/Substantial Crowd	Highly Crowded	Low/Minimal Crowd	Moderate Crowd	Medium/Substantial Crowd	Highly Crowded
Opening the mail	0.63%	4.22%	7.10%	9.62%	0.07%	0.49%	0.83%	1.12%	0.00%	0.01%	0.01%	0.01%
ow Risk: 2					- 1		T					
Setting restaurant takeout	0.90%	5.97%	10.04%	13.61%	0.10%	0.69%	1.17%	1.58%	0.00%	0.01%	0.01%	0.02%
Pumping gasoline	0.90%	5.97%	10.04%	13.61%	0.10%	0.69%	1.17%	1.58%	0.00%	0.01%	0.01%	0.02%
Playing tennis	0.90%	5.97%	10.04%	13.61%	0.10%	0.69%	1.17%	1.58%	0.00%	0.01%	0.01%	0.02%
Going camping	0.90%	5.97%	10.04%	13.61%	0.10%	0.69%	1.17%	1.58%	0.00%	0.01%	0.01%	0.02%
ow-Moderate Risk: 3				-								
rocery shopping	2.79%	4.44%	14.69%	29.04%	0.28%	3.75%	12.54%	21.09%	0.05%	0.67%	1.89%	2.23%
oing for a walk, run, or bike ride with others	1.10%	7.31%	12.29%	16.66%	0.13%	0.85%	1.43%	1.94%	0.00%	0.01%	0.02%	0.02%
laying golf	1.10%	7.31%	12.29%	16.66%	0.13%	0.85%	1.43%	1.94%	0.00%	0.01%	0.02%	0.02%
ow-Moderate Risk: 4												
taying at a hotel for two nights	1.27%	8.44%	14.20%	19.24%	0.15%	0.98%	1.65%	2.24%	0.00%	0.00%	0.00%	0.00%
itting in a doctor's waiting room	1.27%	8.44%	14.20%	19.24%	0.15%	0.98%	1.65%	2.24%	0.00%	0.00%	0.00%	0.00%
oing to a library or museum	1.27%	8.44%	14.20%	19.24%	0.15%	0.98%	1.65%	2.24%	0.00%	0.00%	0.00%	0.00%
ating in a restaurant (outside)	1.27%	8.44%	14.20%	19.24%	0.15%	0.98%	1.65%	2.24%	0.00%	0.00%	0.00%	0.00%
Valking in a busy downtown	1.27%	8.44%	14.20%	19.24%	0.15%	0.98%	1.65%	2.24%	0.00%	0.00%	0.00%	0.00%
pending an hour at a playground	1,27%	8.44%	14.20%	19.24%	0.15%	0.98%	1.65%	2.24%	0.00%	0.00%	0.00%	0.00%
Moderate Risk: 5												
laving dinner at someone else's house	2.97%	9.92%	16.65%	27.89%	0.30%	0.99%	1.67%	2.81%	0.05%	0.15%	0.18%	0.18%
ttending a backyard barbecue	2.88%	9.62%	16.18%	27.19%	0.05%	0.18%	0.30%	0.50%	0.01%	0.03%	0.03%	0.03%
ioing to a beach	2,92%	9.77%	16,41%	27.54%	0.18%	0.59%	0.98%	1.66%	0.03%	0.09%	0.10%	0.11%
Shopping at a mall	2.92%	9.77%	16.41%	27.54%	0.18%	0.59%	0.98%	1.66%	0.03%	0.09%	0.10%	0.11%
Moderate Risk: 6		3.1.7 0		2110170	0.1070	0.00%	0.0070	110070	0.007	0.007.0	511070	, 0.11.70
ending kids to school, camp, or day care	3,94%	13.03%	21.61%	34.92%	1.71%	5.72%	9.61%	21.92%	1.71%	1.45%	1.71%	2.32%
Vorking a week in an office building	3,14%	5.79%	11.13%	26.76%	0.51%	1.71%	2.88%	9.61%	0.51%	0.43%	0.51%	1.02%
	3,54%	9.41%	16.37%	30.84%	1.11%	3.71%	6.24%	15.77%	1.11%	0.94%	1.11%	1.67%
/isiting an elderly relative or friend in their home	3,54%	9.41%	16.37%	30.84%	1.11%	3.71%	6.24%	15.77%	1.11%	0.94%	1.11%	1.67%
loderate-High Risk: 7	0.0.70	011170	10.01 //	00.0170		5.1.170	0.2170	1011170	11170	0.0170		
loing to a hair salon or barbershop	4,47%	11.12%	19.19%	31.29%	2.12%	5.41%	9.10%	18.29%	0.98%	0.91%	1.08%	1.39%
ating in a restaurant (inside)	4.66%	8.39%	15.35%	25.33%	2.37%	4.71%	7.91%	13.31%	0.18%	0.31%	0.37%	0.37%
attending a wedding or funeral	4.47%	11.12%	19.19%	31.29%	2.12%	5.41%	9.10%	18.29%	0.98%	0.91%	1.08%	1.39%
raveling by plane	4,47%	11.12%	19.19%	31.29%	2.12%	5.41%	9.10%	18.29%	0.98%	0.91%	1.08%	1.39%
Playing basketball	4.47%	11.12%	19.19%	31.29%	2.12%	5.41%	9.10%	18.29%	0.98%	0.91%	1.08%	1.39%
Playing football	4.47%	11.12%	19.19%	31.29%	2.12%	5.41%	9.10%	18.29%	0.98%	0.91%	1.08%	1.39%
lugging or shaking hands when greeting a friend	4,47%	11.12%	19.19%	31.29%	2,12%	5.41%	9.10%	18.29%	0.98%	0.91%	1.08%	1.39%
High Risk: 8												
Eating at a buffet	4.77%	11.89%	20,52%	33.45%	2,26%	5.79%	9.73%	19.55%	1.05%	0.98%	1.15%	1.49%
Vorking out at a gym	4.77%	11.89%	20,52%	33.45%	2,26%	5.79%	9.73%	19.55%	1.05%	0.98%	1.15%	1.49%
Soing to an amusement park	4.77%	11.89%	20.52%	33.45%	2,26%	5.79%	9.73%	19.55%	1.05%	0.98%	1.15%	1.49%
oing to a movie theater	4.77%	11.89%	20.52%	33.45%	2.26%	5.79%	9.73%	19.55%	1.05%	0.98%	1.15%	1.49%
ery High Risk: 9	,0			001.070		0070	00,0			3.337.		
Attending a large music concert	5.06%	12.61%	21.76%	35.47%	2,40%	6.14%	10.32%	20.74%	1.12%	1.03%	1.22%	1.58%
Going to a sports stadium	5.06%	12.61%	21.76%	35.47%	2.40%	6.14%	10.32%	20.74%	1.12%	1.03%	1.22%	1.58%
Attending a religious service with 500-plus worshipers	5.06%	12.61%	21.76%	35.47%	2.40%	6.14%	10.32%	20.74%	1.12%	1.03%	1.22%	1.58%
Going to a bar	5.06%	12.61%	21.76%	35.47%	2.40%	6.14%	10.32%	20.74%	1.12%	1.03%	1.22%	1.58%
Email: Aillumina					0) 684-41		10.02 /0	ZV.1 7 /0			ıll right reserve	

Activities - General Risk & Ranking		Santa Barbara ((No Mask - No Distance)			Santa Barbara (I	Mask - Social Distance)		Santa Bart	oara (Mask - Socia	I Distance - Touchless (Red	luce Touches by Factor of 10)
Low Risk: 1	Low/Minimal Crowd	Moderate Crowd	Medium/Substantial Crowd	Highly Crowded	Low/Minimal Crowd	Moderate Crowd	Medium/Substantial Crowd	Highly Crowded	Low/Minimal Crowd	Moderate Crowd	Medium/Substantial Crowd	Highly Crowded
Opening the mail	0.63%	4.16%	6.99%	9.47%	0.07%	0.48%	0.81%	1.10%	0.00%	0.01%	0.01%	0.01%
Low Risk: 2					- 4	10000	The same of					
Getting restaurant takeout	0.88%	5.88%	9.89%	13.40%	0.10%	0.68%	1.15%	1.56%	0.00%	0.01%	0.01%	0.02%
Pumping gasoline	0.88%	5.88%	9.89%	13.40%	0.10%	0.68%	1.15%	1.56%	0.00%	0.01%	0.01%	0.02%
Playing tennis	0.88%	5.88%	9.89%	13.40%	0.10%	0.68%	1.15%	1.56%	0.00%	0.01%	0.01%	0.02%
Going camping	0.88%	5.88%	9.89%	13.40%	0.10%	0.68%	1.15%	1.56%	0.00%	0.01%	0.01%	0.02%
Low-Moderate Risk: 3												
Grocery shopping	2.74%	4.37%	14.48%	28.73%	0.27%	3.69%	12.35%	20.77%	0.05%	0.66%	1.86%	2.20%
Going for a walk, run, or bike ride with others	1.08%	7.20%	12.11%	16.41%	0.13%	0.84%	1.41%	1.91%	0.00%	0.01%	0.02%	0.02%
Playing golf	1.08%	7.20%	12.11%	16.41%	0.13%	0.84%	1.41%	1.91%	0.00%	0.01%	0.02%	0.02%
Low-Moderate Risk: 4				- 4			333.					
Staying at a hotel for two nights	1.25%	8.31%	13.98%	18.95%	0.12%	0.79%	1.33%	1.80%	0.00%	0.00%	0.00%	0.00%
Sitting in a doctor's waiting room	1.25%	8,31%	13.98%	18.95%	0.12%	0.79%	1.33%	1.80%	0.00%	0.00%	0.00%	0.00%
Going to a library or museum	1.25%	8.31%	13.98%	18.95%	0.12%	0.79%	1.33%	1.80%	0.00%	0.00%	0.00%	0.00%
Eating in a restaurant (outside)	1.25%	8.31%	13.98%	18.95%	0.12%	0.79%	1.33%	1.80%	0.00%	0.00%	0.00%	0.00%
Walking in a busy downtown	1.25%	8.31%	13.98%	18.95%	0.12%	0.79%	1.33%	1.80%	0.00%	0.00%	0.00%	0.00%
Spending an hour at a playground	1.25%	8.31%	13.98%	18.95%	0.12%	0.79%	1.33%	1.80%	0.00%	0.00%	0.00%	0.00%
Moderate Risk: 5	1.20/0	0.0170	10.00 /0	10.0070	0.12/0	0.1370	1.00 /0	1.0070	0.0078	0.0070	0.0070	0.0076
Having dinner at someone else's house	2.93%	9.77%	16.40%	27.48%	0.29%	0.98%	1.65%	2.77%	0.05%	0.15%	0.17%	0.18%
Attending a backyard barbecue	2.83%	9.47%	15.93%	26.78%	0.05%	0.17%	0.29%	0.49%	0.01%	0.03%	0.03%	0.03%
Going to a beach	2.88%	9.62%	16.16%	27.13%	0.17%	0.17 %	0.97%	1.63%	0.03%	0.09%	0.10%	0.10%
Shopping at a mall	2.88%	9.62%	16.16%	27.13%	0.17%	0.58%	0.97%	1.63%	0.03%	0.09%	0.10%	0.10%
Moderate Risk: 6	2.00 /6	3.02 /6	10.1076	21.13/0	U.17 /0	0.50 /6	0.31 /0	1.03/6	0.03 /6	0.0376	0.10 /0	0.1076
Sending kids to school, camp, or day care	3.88%	12.84%	21.33%	34.58%	1.68%	5.63%	9.47%	21.58%	1.68%	1.42%	1.68%	2.28%
Working a week in an office building	3.10%	5.70%	10.97%	26.42%	0.50%	1.68%	2.83%	9.47%	0.50%	0.43%	0.50%	1.00%
Swimming in a public pool	3.49%	9.27%	16.15%	30.50%	1.09%	3.66%	6.15%	15.53%	1.09%	0.43%	1.09%	1.64%
Visiting an elderly relative or friend in their home	3.49%	9.27%	16.15%	30.50%	1.09%	3.66%	6.15%	15.53%	1.09%	0.93%	1.09%	1.64%
Moderate-High Risk: 7	3.43/0	9.21 70	10.1376	30.30%	1.05%	3.00%	0.13%	13.3376	1.0970	0.93%	1.0376	1.04 /6
Going to a hair salon or barbershop	4.400/	40.000/	18.94%	20.050/	2.000/	E 220/	0.000/	40.040/	0.070/	0.90%	4.000/	4 270/
Eating in a restaurant (inside)	4.40% 4.59%	10.96% 8.26%	15.15%	30.95% 25.03%	2.08%	5.33% 4.63%	8.96% 7.79%	18.01% 13.11%	0.97% 0.18%	0.31%	1.06% 0.36%	1.37% 0.36%
Attending a wedding or funeral	4.40%	10.96%	18.94%	30.95%	2.08%	5.33%	8.96%	18.01%	0.97%	0.90%	1.06%	1.37%
Traveling by plane	4.40%	10.96%	18.94%	30.95%	2.08%	5.33%	8.96%	18.01%	0.97%	0.90%	1.06%	1.37%
Playing basketball	4.40%	10.96%	18.94%	30.95%	2.08%	5.33%	8.96%	18.01%	0.97%	0.90%	1.06%	1.37%
Playing football	4.40%	10.96%	18.94%	30.95%	2.08%	5.33%	8.96%	18.01%	0.97%	0.90%	1.06%	1.37%
Hugging or shaking hands when greeting a friend	4.40%	10.96%	18.94%	30.95%	2.08%	5.33%	8.96%	18.01%	0.97%	0.90%	1.06%	1.37%
High Risk: 8	4.700/	44 700/	20.259/	22.000/	0.000/	E 700/	0.500/	40.000/	4.049/	0.000/	4 4 4 9 /	4.479/
Eating at a buffet	4.70%	11.72%	20.25%	33.09%	2.23%	5.70%	9.58%	19.26%	1.04%	0.96%	1.14%	1.47%
Working out at a gym	4.70%	11.72%	20.25%	33.09%	2.23%	5.70%	9.58%	19.26%	1.04%	0.96%	1.14%	1.47%
Going to an amusement park	4.70%	11.72%	20.25%	33.09%	2.23%	5.70%	9.58%	19.26%	1.04%	0.96%	1.14%	1.47%
Going to a movie theater	4.70%	11.72%	20.25%	33.09%	2.23%	5.70%	9.58%	19.26%	1.04%	0.96%	1.14%	1.47%
Very High Risk: 9												
Attending a large music concert	4.99%	12.43%	21.47%	35.10%	2.36%	6.04%	10.16%	20.42%	1.10%	1.02%	1.20%	1.56%
Going to a sports stadium	4.99%	12.43%	21.47%	35.10%	2.36%	6.04%	10.16%	20.42%	1.10%	1.02%	1.20%	1.56%
Attending a religious service with 500-plus worshipers	4.99%	12.43%	21.47%	35.10%	2.36%	6.04%	10.16%	20.42%	1.10%	1.02%	1.20%	1.56%
Going to a bar	4.99%	12.43%	21.47%	35.10%	2.36%	6.04%	10.16%	20.42%	1.10%	1.02%	1.20%	1.56%
Fmail: Ailluminat	aXMaill	uminate	com Ph	na. (510	0 684-41	40			Co	nyriaht a	Il right recerve	~4 3030 €

Activities - General Risk & Ranking		Santa Clara (N	o Mask - No Distance)			Santa Clara (Ma	ask - Social Distance)		Santa Cla	ra (Mask - Social I	Distance - Touchless (Redu	ce Touches by Factor of 10)
Low Risk: 1	Low/Minimal Crowd	Moderate Crowd	Medium/Substantial Crowd	Highly Crowded	Low/Minimal Crowd	Moderate Crowd	Medium/Substantial Crowd	Highly Crowded	Low/Minimal Crowd	Moderate Crowd	Medium/Substantial Crowd	Highly Crowded
Opening the mail	0.75%	4.98%	8.38%	11.36%	0.09%	0.58%	0.97%	1.32%	0.00%	0.01%	0.01%	0.02%
Low Risk: 2					- 1		No. of Contract of					
Getting restaurant takeout	1.06%	7.05%	11.85%	16.06%	0.12%	0.82%	1.38%	1.87%	0.00%	0.01%	0.02%	0.02%
Pumping gasoline	1.06%	7.05%	11.85%	16.06%	0.12%	0.82%	1.38%	1.87%	0.00%	0.01%	0.02%	0.02%
Playing tennis	1.06%	7.05%	11.85%	16.06%	0.12%	0.82%	1.38%	1.87%	0.00%	0.01%	0.02%	0.02%
Going camping	1.06%	7.05%	11.85%	16.06%	0.12%	0.82%	1.38%	1.87%	0.00%	0.01%	0.02%	0.02%
Low-Moderate Risk: 3												
Grocery shopping	3.29%	5.24%	17.29%	33.82%	0.33%	4.43%	14.81%	24.90%	0.06%	0.79%	2.23%	2.63%
Going for a walk, run, or bike ride with others	1.30%	8.63%	14.52%	19.68%	0.15%	1.00%	1.69%	2.29%	0.00%	0.01%	0.02%	0.03%
Playing golf	1.30%	8.63%	14.52%	19.68%	0.15%	1.00%	1.69%	2.29%	0.00%	0.01%	0.02%	0.03%
Low-Moderate Risk: 4												
Staying at a hotel for two nights	1.50%	9.97%	16.76%	22.72%	0.17%	1.16%	1.95%	2.64%	0.00%	0.00%	0.00%	0.00%
Sitting in a doctor's waiting room	1.50%	9.97%	16.76%	22.72%	0.17%	1.16%	1.95%	2.64%	0.00%	0.00%	0.00%	0.00%
Going to a library or museum	1.50%	9.97%	16.76%	22.72%	0.17%	1.16%	1.95%	2.64%	0.00%	0.00%	0.00%	0.00%
Eating in a restaurant (outside)	1.50%	9.97%	16.76%	22.72%	0.17%	1.16%	1.95%	2.64%	0.00%	0.00%	0.00%	0.00%
Walking in a busy downtown	1.50%	9.97%	16.76%	22.72%	0.17%	1.16%	1.95%	2.64%	0.00%	0.00%	0.00%	0.00%
Spending an hour at a playground	1.50%	9.97%	16.76%	22.72%	0.17%	1.16%	1.95%	2.64%	0.00%	0.00%	0.00%	0.00%
Moderate Risk: 5												
Having dinner at someone else's house	3.51%	11.70%	19.63%	32.86%	0.35%	1.17%	1.97%	3.32%	0.06%	0.18%	0.21%	0.21%
Attending a backyard barbecue	3.40%	11.36%	19.10%	32.10%	0.06%	0.21%	0.35%	0.59%	0.01%	0.03%	0.04%	0.04%
Going to a beach	3.45%	11.53%	19.37%	32.48%	0.21%	0.69%	1.16%	1.95%	0.04%	0.10%	0.12%	0.12%
Shopping at a mall	3.45%	11.53%	19.37%	32.48%	0.21%	0.69%	1.16%	1.95%	0.04%	0.10%	0.12%	0.12%
Moderate Risk: 6												
Sending kids to school, camp, or day care	4.65%	15.33%	25.33%	40.55%	2.02%	6.75%	11.35%	25.88%	2.02%	1.71%	2.02%	2.74%
Working a week in an office building	3.71%	6.83%	13.12%	31.35%	0.60%	2.02%	3.39%	11.35%	0.60%	0.51%	0.60%	1.20%
Swimming in a public pool	4.18%	11.08%	19.23%	35.95%	1.31%	4.38%	7.37%	18.61%	1.31%	1.11%	1.31%	1.97%
Visiting an elderly relative or friend in their home	4.18%	11.08%	19.23%	35.95%	1.31%	4.38%	7.37%	18.61%	1.31%	1.11%	1.31%	1.97%
Moderate-High Risk: 7												
Going to a hair salon or barbershop	5.27%	13.09%	22.52%	36.43%	2.50%	6.39%	10.75%	21.60%	1.16%	1.08%	1.27%	1.65%
Eating in a restaurant (inside)	5.50%	9.88%	18.04%	29.61%	2.79%	5.56%	9.34%	15.71%	0.22%	0.37%	0.43%	0.43%
Attending a wedding or funeral	5.27%	13.09%	22.52%	36.43%	2.50%	6.39%	10.75%	21.60%	1.16%	1.08%	1.27%	1.65%
Traveling by plane	5.27%	13.09%	22.52%	36.43%	2.50%	6.39%	10.75%	21.60%	1.16%	1.08%	1.27%	1.65%
Playing basketball	5.27%	13.09%	22.52%	36.43%	2.50%	6.39%	10.75%	21.60%	1.16%	1.08%	1.27%	1.65%
Playing football	5.27%	13.09%	22.52%	36.43%	2.50%	6.39%	10.75%	21.60%	1.16%	1.08%	1.27%	1.65%
Hugging or shaking hands when greeting a friend	5.27%	13.09%	22.52%	36.43%	2.50%	6.39%	10.75%	21.60%	1.16%	1.08%	1.27%	1.65%
High Risk: 8												
Eating at a buffet	5.63%	13.99%	24.08%	38.95%	2.67%	6.83%	11.49%	23.09%	1.24%	1.15%	1.36%	1.76%
Working out at a gym	5.63%	13.99%	24.08%	38.95%	2.67%	6.83%	11.49%	23.09%	1.24%	1.15%	1.36%	1.76%
Going to an amusement park	5.63%	13.99%	24.08%	38.95%	2.67%	6.83%	11.49%	23.09%	1.24%	1.15%	1.36%	1.76%
Going to a movie theater	5.63%	13.99%	24.08%	38.95%	2.67%	6.83%	11.49%	23.09%	1.24%	1.15%	1.36%	1.76%
Very High Risk: 9	E 0770/	44.040/	OF F 10/	14.040/	0.000/	7.050/	40.400/	04 400/	4.000/	4.000/	4.440/	4.070/
Attending a large music concert	5.97%	14.84%	25.54%	41.31%	2.83%	7.25%	12.19%	24.49%	1.32%	1.22%	1.44%	1.87%
Going to a sports stadium	5.97%	14.84%	25.54%	41.31%	2.83%	7.25%	12.19%	24.49%	1.32%	1.22%	1.44%	1.87%
Attending a religious service with 500-plus worshipers	5.97%	14.84%	25.54%	41.31%	2.83%	7.25%	12.19%	24.49%	1.32%	1.22%	1.44%	1.87%
Going to a bar	5.97%	14.84%	25.54%	41.31%	2.83%	7.25%	12.19%	24.49%	1.32%	1.22%	1.44%	1.87%

(1.0.	1107 2020	<u>'</u>		103./ / W W	w.amomma	ic.com		711	ioiiiiiaiexa	amomina	10.00111	
Activities - General Risk & Ranking		Santa Cruz (N	lo Mask - No Distance)			Santa Cruz (Ma	ask - Social Distance)		Santa Cr	uz (Mask - Social I	Distance - Touchless (Redu	ce Touches by Factor of 10)
ow Risk: 1	Low/Minimal Crowd	Moderate Crowd	Medium/Substantial Crowd	Highly Crowded	Low/Minimal Crowd	Moderate Crowd	Medium/Substantial Crowd	Highly Crowded	Low/Minimal Crowd	Moderate Crowd	Medium/Substantial Crowd	Highly Crowded
pening the mail	0.83%	5.49%	9.24%	12.52%	0.10%	0.64%	1.07%	1.46%	0.00%	0.01%	0.01%	0.02%
ow Risk: 2							The second					
etting restaurant takeout	1.17%	7.77%	13.06%	17.71%	0.14%	0.90%	1.52%	2.06%	0.00%	0.01%	0.02%	0.02%
umping gasoline	1.17%	7.77%	13.06%	17.71%	0.14%	0.90%	1.52%	2.06%	0.00%	0.01%	0.02%	0.02%
Playing tennis	1.17%	7.77%	13.06%	17.71%	0.14%	0.90%	1.52%	2.06%	0.00%	0.01%	0.02%	0.02%
Soing camping	1.17%	7.77%	13.06%	17.71%	0.14%	0.90%	1.52%	2.06%	0.00%	0.01%	0.02%	0.02%
ow-Moderate Risk: 3												
rocery shopping	3.63%	5.77%	19.03%	37.11%	0.36%	4.88%	16.32%	27.45%	0.06%	0.87%	2.46%	2.90%
oing for a walk, run, or bike ride with others	1.43%	9.51%	16.00%	21.69%	0.17%	1.11%	1.86%	2.52%	0.00%	0.01%	0.02%	0.03%
laying golf	1.43%	9.51%	16.00%	21.69%	0.17%	1.11%	1.86%	2.52%	0.00%	0.01%	0.02%	0.03%
ow-Moderate Risk: 4					e e							
taying at a hotel for two nights	1.65%	10.99%	18.47%	25.04%	0.16%	1.04%	1.75%	2.38%	0.00%	0.00%	0.00%	0.00%
itting in a doctor's waiting room	1.65%	10.99%	18.47%	25.04%	0.16%	1.04%	1.75%	2.38%	0.00%	0.00%	0.00%	0.00%
oing to a library or museum	1.65%	10.99%	18.47%	25.04%	0.16%	1.04%	1.75%	2.38%	0.00%	0.00%	0.00%	0.00%
ating in a restaurant (outside)	1.65%	10.99%	18.47%	25.04%	0.16%	1.04%	1.75%	2.38%	0.00%	0.00%	0.00%	0.00%
/alking in a busy downtown	1.65%	10.99%	18.47%	25.04%	0.16%	1.04%	1.75%	2.38%	0.00%	0.00%	0.00%	0.00%
pending an hour at a playground	1.65%	10.99%	18.47%	25.04%	0.16%	1.04%	1.75%	2.38%	0.00%	0.00%	0.00%	0.00%
oderate Risk: 5												
aving dinner at someone else's house	3.86%	12.90%	21.63%	36.20%	0.39%	1.29%	2.17%	3.66%	0.07%	0.19%	0.23%	0.23%
ttending a backyard barbecue	3.74%	12.52%	21.05%	35.38%	0.07%	0.23%	0.39%	0.65%	0.01%	0.04%	0.04%	0.04%
oing to a beach	3.80%	12.71%	21.34%	35.79%	0.23%	0.76%	1.28%	2.15%	0.04%	0.11%	0.14%	0.14%
hopping at a mall	3.80%	12.71%	21.34%	35.79%	0.23%	0.76%	1.28%	2.15%	0.04%	0.11%	0.14%	0.14%
oderate Risk: 6												
ending kids to school, camp, or day care	5.12%	16.88%	27.86%	44.45%	2.22%	7.44%	12.51%	28.52%	2.22%	1.88%	2.23%	3.02%
	4.09%	7.53%	14.46%	34.46%	0.67%	2.22%	3.74%	12.51%	0.67%	0.56%	0.67%	1.32%
	4.61%	12.20%	21.16%	39.45%	1.45%	4.83%	8.13%	20.52%	1.45%	1.22%	1.45%	2.17%
	4.61%	12.20%	21.16%	39.45%	1.45%	4.83%	8.13%	20.52%	1.45%	1.22%	1.45%	2.17%
oderate-High Risk: 7												
oing to a hair salon or barbershop	5.81%	14.41%	24.77%	39.97%	2.75%	7.04%	11.84%	23.80%	1.28%	1.19%	1.40%	1.81%
ating in a restaurant (inside)	6.06%	10.88%	19.86%	32.54%	3.08%	6.12%	10.30%	17.32%	0.24%	0.40%	0.48%	0.48%
ttending a wedding or funeral	5.81%	14.41%	24.77%	39.97%	2.75%	7.04%	11.84%	23.80%	1.28%	1.19%	1.40%	1.81%
raveling by plane	5.81%	14.41%	24.77%	39.97%	2.75%	7.04%	11.84%	23.80%	1.28%	1.19%	1.40%	1.81%
laying basketball	5.81%	14.41%	24.77%	39.97%	2.75%	7.04%	11.84%	23.80%	1.28%	1.19%	1.40%	1.81%
aying football	5.81%	14.41%	24.77%	39.97%	2.75%	7.04%	11.84%	23.80%	1.28%	1.19%	1.40%	1.81%
ugging or shaking hands when greeting a friend	5.81%	14.41%	24.77%	39.97%	2.75%	7.04%	11.84%	23.80%	1.28%	1.19%	1.40%	1.81%
igh Risk: 8											100	
ating at a buffet	6.21%	15.41%	26.49%	42.73%	2.94%	7.53%	12.66%	25.45%	1.37%	1.27%	1.50%	1.94%
orking out at a gym	6.21%	15.41%	26.49%	42.73%	2.94%	7.53%	12.66%	25.45%	1.37%	1.27%	1.50%	1.94%
oing to an amusement park	6.21%	15.41%	26.49%	42.73%	2.94%	7.53%	12.66%	25.45%	1.37%	1.27%	1.50%	1.94%
oing to a movie theater	6.21%	15.41%	26.49%	42.73%	2.94%	7.53%	12.66%	25.45%	1.37%	1.27%	1.50%	1.94%
ery High Risk: 9												
ttending a large music concert	6.58%	16.34%	28.09%	45.33%	3.12%	7.99%	13.43%	26.99%	1.45%	1.35%	1.59%	2.06%
oing to a sports stadium	6.58%	16.34%	28.09%	45.33%	3.12%	7.99%	13.43%	26.99%	1.45%	1.35%	1.59%	2.06%
ttending a religious service with 500-plus worshipers	6.58%	16.34%	28.09%	45.33%	3.12%	7.99%	13.43%	26.99%	1.45%	1.35%	1.59%	2.06%
oing to a bar	6.58%	16.34%	28.09%	45.33%	3.12%	7.99%	13.43%	26.99%	1.45%	1.35%	1.59%	2.06%

(1 01	1404 2020	,	<u></u>	iips://www	· · · · · · · · · · · · · · · · · · ·	re.com		, ,	iiuiiiiaiexu	, a momma		
ctivities - General Risk & Ranking		Shasta (No	Mask - No Distance)			Shasta (Mas	k - Social Distance)		Shasta	(Mask - Social Di	stance - Touchless (Reduce 1	ouches by Factor of 10)
ow Risk: 1	Low/Minimal Crowd	Moderate Crowd	Medium/Substantial Crowd	Highly Crowded	Low/Minimal Crowd	Moderate Crowd	Medium/Substantial Crowd	Highly Crowded	Low/Minimal Crowd	Moderate Crowd	Medium/Substantial Crowd	Highly Crowded
ening the mail	1.74%	11.60%	19.50%	26.43%	0.20%	1.35%	2.27%	3.07%	0.00%	0.01%	0.02%	0.03%
w Risk: 2						1000						
tting restaurant takeout	2,47%	16.40%	27.58%	37.38%	0.29%	1.91%	3,21%	4.35%	0.00%	0.02%	0.03%	0.04%
mping gasoline	2.47%	16.40%	27.58%	37.38%	0.29%	1.91%	3.21%	4.35%	0.00%	0.02%	0.03%	0.04%
ying tennis	2.47%	16.40%	27.58%	37.38%	0.29%	1.91%	3.21%	4.35%	0.00%	0.02%	0.03%	0.04%
ing camping	2,47%	16.40%	27.58%	37.38%	0.29%	1.91%	3.21%	4.35%	0.00%	0.02%	0.03%	0.04%
w-Moderate Risk: 3												
ocery shopping	7.65%	12.12%	39.04%	69.04%	0.77%	10.31%	34.46%	57.95%	0.14%	1.83%	5.18%	6.13%
oing for a walk, run, or bike ride with others	3.02%	20.08%	33.78%	45.78%	0.35%	2.34%	3,93%	5.32%	0.00%	0.02%	0.04%	0.05%
aying golf	3.02%	20.08%	33.78%	45.78%	0.35%	2.34%	3.93%	5.32%	0.00%	0.02%	0.04%	0.05%
w-Moderate Risk: 4				- 1			7 30.					
aying at a hotel for two nights	3,49%	23.19%	39.00%	52.87%	0.29%	1.91%	3,21%	4.35%	0.00%	0.00%	0.00%	0.00%
ting in a doctor's waiting room	3.49%	23.19%	39.00%	52.87%	0.29%	1.91%	3.21%	4.35%	0.00%	0.00%	0.00%	0.00%
ing to a library or museum	3,49%	23.19%	39.00%	52.87%	0.29%	1.91%	3,21%	4.35%	0.00%	0.00%	0.00%	0.00%
ting in a restaurant (outside)	3.49%	23.19%	39.00%	52.87%	0.29%	1.91%	3.21%	4.35%	0.00%	0.00%	0.00%	0.00%
Ilking in a busy downtown	3.49%	23.19%	39.00%	52.87%	0.29%	1.91%	3.21%	4.35%	0.00%	0.00%	0.00%	0.00%
ending an hour at a playground	3,49%	23.19%	39.00%	52.87%	0.29%	1.91%	3.21%	4.35%	0.00%	0.00%	0.00%	0.00%
derate Risk: 5												
ving dinner at someone else's house	8,15%	27.12%	45.30%	75.16%	0.82%	2.73%	4,59%	7.72%	0.15%	0.41%	0.49%	0.49%
ending a backyard barbecue	7.91%	26.42%	44.40%	74.57%	0.15%	0.49%	0.82%	1.37%	0.03%	0.07%	0.09%	0.09%
ing to a beach	8.03%	26.77%	44.85%	74.86%	0.48%	1.61%	2.70%	4.55%	0.09%	0.24%	0.29%	0.29%
opping at a mall	8.03%	26.77%	44.85%	74.86%	0.48%	1.61%	2.70%	4.55%	0.09%	0.24%	0.29%	0.29%
derate Risk: 6												
nding kids to school, camp, or day care	10.75%	34.58%	55.25%	79.91%	4.70%	15.71%	26.41%	60.21%	4.70%	3.97%	4.70%	6.37%
rking a week in an office building	8.62%	15.78%	30.08%	67.77%	1.40%	4.70%	7.90%	26.41%	1.40%	1.19%	1.40%	2.79%
	9.68%	25.18%	42.66%	73.84%	3.05%	10.20%	17.16%	43.31%	3.05%	2.58%	3.05%	4.58%
siting an elderly relative or friend in their home	9.68%	25.18%	42.66%	73.84%	3.05%	10.20%	17.16%	43.31%	3.05%	2.58%	3.05%	4.58%
derate-High Risk: 7												
ing to a hair salon or barbershop	12.17%	29.67%	49.57%	74.14%	5.82%	14.87%	25.01%	50.25%	2.70%	2.51%	2.96%	3.83%
ting in a restaurant (inside)	12.69%	22.56%	40.22%	62.87%	6.50%	12.93%	21.74%	36.57%	0.51%	0.85%	1.01%	1.01%
ending a wedding or funeral	12,17%	29.67%	49.57%	74.14%	5.82%	14.87%	25.01%	50.25%	2.70%	2.51%	2.96%	3.83%
aveling by plane	12.17%	29.67%	49.57%	74.14%	5.82%	14.87%	25.01%	50.25%	2.70%	2.51%	2.96%	3.83%
aying basketball	12.17%	29.67%	49.57%	74.14%	5.82%	14.87%	25.01%	50.25%	2.70%	2.51%	2.96%	3.83%
aying football	12.17%	29.67%	49.57%	74.14%	5.82%	14.87%	25.01%	50.25%	2.70%	2.51%	2.96%	3.83%
igging or shaking hands when greeting a friend	12.17%	29.67%	49.57%	74.14%	5.82%	14.87%	25.01%	50.25%	2.70%	2.51%	2.96%	3.83%
gh Risk: 8												
ting at a buffet	13.01%	31.72%	52.99%	79.26%	6.22%	15.90%	26.73%	53.72%	2.89%	2.68%	3.17%	4.09%
rking out at a gym	13.01%	31.72%	52.99%	79.26%	6.22%	15.90%	26.73%	53.72%	2.89%	2.68%	3.17%	4.09%
ing to an amusement park	13.01%	31.72%	52.99%	79.26%	6.22%	15.90%	26.73%	53.72%	2.89%	2.68%	3.17%	4.09%
ing to a movie theater	13.01%	31.72%	52.99%	79.26%	6.22%	15.90%	26.73%	53.72%	2.89%	2.68%	3.17%	4.09%
ry High Risk: 9												
ending a large music concert	13.80%	33.64%	56.21%	84.06%	6.59%	16.86%	28.35%	56.98%	3.06%	2.84%	3.36%	4.34%
oing to a sports stadium	13.80%	33.64%	56.21%	84.06%	6.59%	16.86%	28.35%	56.98%	3.06%	2.84%	3.36%	4.34%
ending a religious service with 500-plus worshipers	13.80%	33.64%	56.21%	84.06%	6.59%	16.86%	28.35%	56.98%	3.06%	2.84%	3.36%	4.34%
ing to a bar	13.80%	33.64%	56.21%	84.06%	6.59%	16.86%	28.35%	56.98%	3.06%	2.84%	3.36%	4,34%

•		•		11 p 31 / 11 11					oa.ox.@			
Activities - General Risk & Ranking											stance - Touchless (Reduce 1	
Low Risk: 1	Low/Minimal Crowd	Moderate Crowd	Medium/Substantial Crowd	Highly Crowded	Low/Minimal Crowd	Moderate Crowd	Medium/Substantial Crowd	Highly Crowded	LowMinimal Crowd	Moderate Crowd	Medium/Substantial Crowd	Highly Crowded
pening the mail	0.46%	3.06%	5.14%	6.97%	0.05%	0.36%	0.60%	0.81%	0.00%	0.00%	0.01%	0.01%
ow Risk: 2						1000	T					
Setting restaurant takeout	0.65%	4.32%	7.27%	9.86%	0.08%	0.50%	0.85%	1.15%	0.00%	0.01%	0.01%	0.01%
Pumping gasoline	0.65%	4.32%	7.27%	9.86%	0.08%	0.50%	0.85%	1.15%	0.00%	0.01%	0.01%	0.01%
Playing tennis	0.65%	4.32%	7.27%	9.86%	0.08%	0.50%	0.85%	1.15%	0.00%	0.01%	0.01%	0.01%
Soing camping	0.65%	4.32%	7.27%	9.86%	0.08%	0.50%	0.85%	1.15%	0.00%	0.01%	0.01%	0.01%
ow-Moderate Risk: 3												
Grocery shopping	2.02%	3.22%	10.68%	21.34%	0.20%	2.72%	9.09%	15.28%	0.04%	0.48%	1.37%	1.62%
oing for a walk, run, or bike ride with others	0.80%	5.30%	8.91%	12.07%	0.09%	0.62%	1.04%	1.40%	0.00%	0.01%	0.01%	0.02%
laying golf	0.80%	5.30%	8.91%	12.07%	0.09%	0.62%	1.04%	1.40%	0.00%	0.01%	0.01%	0.02%
ow-Moderate Risk: 4												
Staying at a hotel for two nights	0.92%	6.11%	10.28%	13.94%	0.15%	1.01%	1.69%	2.29%	0.00%	0.00%	0.00%	0.00%
itting in a doctor's waiting room	0.92%	6.11%	10.28%	13.94%	0.15%	1.01%	1.69%	2.29%	0.00%	0.00%	0.00%	0.00%
oing to a library or museum	0.92%	6.11%	10.28%	13.94%	0.15%	1.01%	1.69%	2.29%	0.00%	0.00%	0.00%	0.00%
ating in a restaurant (outside)	0.92%	6.11%	10.28%	13.94%	0.15%	1.01%	1.69%	2.29%	0.00%	0.00%	0.00%	0.00%
/alking in a busy downtown	0.92%	6.11%	10.28%	13.94%	0.15%	1.01%	1.69%	2.29%	0.00%	0.00%	0.00%	0.00%
Spending an hour at a playground	0.92%	6.11%	10.28%	13.94%	0.15%	1.01%	1.69%	2.29%	0.00%	0.00%	0.00%	0.00%
loderate Risk: 5											No.	
aving dinner at someone else's house	2.15%	7.19%	12.07%	20.24%	0.22%	0.72%	1.21%	2.04%	0.04%	0.11%	0.13%	0.13%
ttending a backyard barbecue	2.08%	6.97%	11.72%	19.70%	0.04%	0.13%	0.22%	0.36%	0.01%	0.02%	0.02%	0.02%
oing to a beach	2.12%	7.08%	11.89%	19.97%	0.13%	0.42%	0.71%	1.20%	0.02%	0.06%	0.08%	0.08%
hopping at a mall	2.12%	7.08%	11.89%	19.97%	0.13%	0.42%	0.71%	1.20%	0.02%	0.06%	0.08%	0.08%
oderate Risk: 6							300					
ending kids to school, camp, or day care	2.86%	9.47%	15.77%	25.75%	1.24%	4.14%	6.96%	15.88%	1.24%	1.05%	1.24%	1.68%
/orking a week in an office building	2.28%	4.20%	8.08%	19.55%	0.37%	1.24%	2.08%	6.96%	0.37%	0.31%	0.37%	0.74%
wimming in a public pool	2.57%	6.84%	11.92%	22.65%	0.80%	2.69%	4.52%	11.42%	0.80%	0.68%	0.80%	1.21%
isiting an elderly relative or friend in their home	2.57%	6.84%	11.92%	22.65%	0.80%	2.69%	4.52%	11.42%	0.80%	0.68%	0.80%	1.21%
oderate-High Risk: 7												
oing to a hair salon or barbershop	3.24%	8.08%	13.99%	23.00%	1.53%	3.92%	6.59%	13.25%	0.71%	0.66%	0.78%	1.01%
ating in a restaurant (inside)	3.38%	6.09%	11.18%	18.54%	1.71%	3.41%	5.73%	9.64%	0.13%	0.23%	0.27%	0.27%
ttending a wedding or funeral	3.24%	8.08%	13.99%	23.00%	1.53%	3.92%	6.59%	13.25%	0.71%	0.66%	0.78%	1.01%
raveling by plane	3.24%	8.08%	13.99%	23.00%	1.53%	3.92%	6.59%	13.25%	0.71%	0.66%	0.78%	1.01%
laying basketball	3.24%	8.08%	13.99%	23.00%	1.53%	3.92%	6.59%	13.25%	0.71%	0.66%	0.78%	1.01%
laying football	3.24%	8.08%	13.99%	23.00%	1.53%	3.92%	6.59%	13.25%	0.71%	0.66%	0.78%	1.01%
lugging or shaking hands when greeting a friend	3.24%	8.08%	13.99%	23.00%	1.53%	3.92%	6.59%	13.25%	0.71%	0.66%	0.78%	1.01%
ligh Risk: 8												
ating at a buffet	3.46%	8.64%	14.96%	24.59%	1.64%	4.19%	7.05%	14.16%	0.76%	0.71%	0.84%	1.08%
orking out at a gym	3.46%	8.64%	14.96%	24.59%	1.64%	4.19%	7.05%	14.16%	0.76%	0.71%	0.84%	1.08%
oing to an amusement park	3.46%	8.64%	14.96%	24.59%	1.64%	4.19%	7.05%	14.16%	0.76%	0.71%	0.84%	1.08%
oing to a movie theater	3.46%	8.64%	14.96%	24.59%	1.64%	4.19%	7.05%	14.16%	0.76%	0.71%	0.84%	1.08%
ery High Risk: 9												
ttending a large music concert	3.67%	9.16%	15.87%	26.08%	1.74%	4.45%	7.48%	15.02%	0.81%	0.75%	0.89%	1.15%
oing to a sports stadium	3.67%	9.16%	15.87%	26.08%	1.74%	4.45%	7.48%	15.02%	0.81%	0.75%	0.89%	1.15%
ttending a religious service with 500-plus worshipers	3.67%	9.16%	15.87%	26.08%	1.74%	4.45%	7.48%	15.02%	0.81%	0.75%	0.89%	1.15%
oing to a bar	3.67%	9.16%	15.87%	26.08%	1.74%	4.45%	7.48%	15.02%	0.81%	0.75%	0.89%	1.15%
Email: Aillumina				one (51)	0) 684-4	140				anyriah+	all right reserv	

Activities - General Risk & Ranking		Siskiyou (No	Mask - No Distance)			Siskiyou (Ma	sk - Social Distance)		Siskiyou	(Mask - Social D	istance - Touchless (Reduc	e Touches by Factor of 10)
Low Risk: 1	Low/Minimal Crowd	Moderate Crowd	Medium/Substantial Crowd	Highly Crowded	Low/Minimal Crowd	Moderate Crowd	Medium/Substantial Crowd	Highly Crowded	Low/Minimal Crowd	Moderate Crowd	Medium/Substantial Crowd	Highly Crowded
Opening the mail	1.13%	7.50%	12.61%	17.08%	0.13%	0.87%	1.47%	1.99%	0.00%	0.01%	0.02%	0.02%
Low Risk: 2						1000						
Getting restaurant takeout	1.59%	10.60%	17.83%	24.16%	0.19%	1.23%	2.07%	2.81%	0.00%	0.01%	0.02%	0.03%
Pumping gasoline	1.59%	10.60%	17.83%	24.16%	0.19%	1.23%	2.07%	2.81%	0.00%	0.01%	0.02%	0.03%
Playing tennis	1.59%	10.60%	17.83%	24.16%	0.19%	1.23%	2.07%	2.81%	0.00%	0.01%	0.02%	0.03%
Going camping	1.59%	10.60%	17.83%	24.16%	0.19%	1.23%	2.07%	2.81%	0.00%	0.01%	0.02%	0.03%
Low-Moderate Risk: 3												
Grocery shopping	4.95%	7.86%	25.68%	48.32%	0.50%	6.66%	22,27%	37.46%	0.09%	1.18%	3.35%	3.96%
Going for a walk, run, or bike ride with others	1.95%	12.98%	21.83%	29.59%	0.23%	1.51%	2.54%	3,44%	0.00%	0.02%	0.03%	0.04%
Playing golf	1.95%	12.98%	21.83%	29.59%	0.23%	1.51%	2.54%	3.44%	0.00%	0.02%	0.03%	0.04%
Low-Moderate Risk: 4												
Staying at a hotel for two nights	2.25%	14.99%	25.21%	34.17%	0.26%	1.74%	2.93%	3.97%	0.00%	0.00%	0.00%	0.00%
Sitting in a doctor's waiting room	2.25%	14.99%	25.21%	34.17%	0.26%	1.74%	2.93%	3.97%	0.00%	0.00%	0.00%	0.00%
Going to a library or museum	2.25%	14.99%	25.21%	34.17%	0.26%	1.74%	2.93%	3.97%	0.00%	0.00%	0.00%	0.00%
Eating in a restaurant (outside)	2.25%	14.99%	25.21%	34.17%	0.26%	1.74%	2.93%	3.97%	0.00%	0.00%	0.00%	0.00%
Walking in a busy downtown	2.25%	14.99%	25.21%	34.17%	0.26%	1.74%	2.93%	3.97%	0.00%	0.00%	0.00%	0.00%
Spending an hour at a playground	2.25%	14.99%	25.21%	34.17%	0.26%	1.74%	2.93%	3.97%	0.00%	0.00%	0.00%	0.00%
Moderate Risk: 5												
Having dinner at someone else's house	5.27%	17.57%	29.43%	49.07%	0.53%	1.76%	2.97%	4.99%	0.09%	0.27%	0.31%	0.31%
Attending a backyard barbecue	5.11%	17.08%	28.71%	48.25%	0.09%	0.31%	0.53%	0.89%	0.02%	0.05%	0.06%	0.06%
Going to a beach	5.19%	17.33%	29.07%	48.66%	0.31%	1.04%	1.75%	2.94%	0.06%	0.16%	0.19%	0.19%
Shopping at a mall	5.19%	17.33%	29.07%	48.66%	0.31%	1.04%	1.75%	2.94%	0.06%	0.16%	0.19%	0.19%
Moderate Risk: 6												
Sending kids to school, camp, or day care	6.97%	22.76%	37.12%	57.18%	3.04%	10.15%	17.07%	38.92%	3.04%	2.57%	3.04%	4.12%
Working a week in an office building	5.58%	10.24%	19.61%	45.77%	0.91%	3.04%	5.11%	17.07%	0.91%	0.77%	0.91%	1.81%
Swimming in a public pool	6.27%	16.50%	28.37%	51.48%	1.97%	6.59%	11.09%	28.00%	1.97%	1.67%	1.97%	2.96%
Visiting an elderly relative or friend in their home	6.27%	16.50%	28.37%	51.48%	1.97%	6.59%	11.09%	28.00%	1.97%	1.67%	1.97%	2.96%
Moderate-High Risk: 7												
Going to a hair salon or barbershop	7.90%	19.48%	33.12%	51.99%	3.76%	9.61%	16.16%	32.48%	1.75%	1.62%	1.92%	2.48%
Eating in a restaurant (inside)	8.24%	14.74%	26.67%	42.94%	4.20%	8.36%	14.05%	23.63%	0.33%	0.55%	0.65%	0.65%
Attending a wedding or funeral	7.90%	19.48%	33.12%	51.99%	3.76%	9.61%	16.16%	32.48%	1.75%	1.62%	1.92%	2.48%
Traveling by plane	7.90%	19.48%	33.12%	51.99%	3.76%	9.61%	16.16%	32.48%	1.75%	1.62%	1.92%	2.48%
Playing basketball	7.90%	19.48%	33.12%	51.99%	3.76%	9.61%	16.16%	32.48%	1.75%	1.62%	1.92%	2.48%
Playing football	7.90%	19.48%	33.12%	51.99%	3.76%	9.61%	16.16%	32.48%	1.75%	1.62%	1.92%	2.48%
Hugging or shaking hands when greeting a friend	7.90%	19.48%	33.12%	51.99%	3.76%	9.61%	16.16%	32.48%	1.75%	1.62%	1.92%	2.48%
High Risk: 8												
Eating at a buffet	8.45%	20.82%	35.41%	55.58%	4.02%	10.27%	17.28%	34.72%	1.87%	1.73%	2.05%	2.65%
Working out at a gym	8.45%	20.82%	35.41%	55.58%	4.02%	10.27%	17.28%	34.72%	1.87%	1.73%	2.05%	2.65%
Going to an amusement park	8.45%	20.82%	35.41%	55.58%	4.02%	10.27%	17.28%	34.72%	1.87%	1.73%	2.05%	2.65%
Going to a movie theater	8.45%	20.82%	35.41%	55.58%	4.02%	10.27%	17.28%	34.72%	1.87%	1.73%	2.05%	2.65%
Very High Risk: 9												
Attending a large music concert	8.96%	22.08%	37.55%	58.95%	4.26%	10.90%	18.33%	36.83%	1.98%	1.84%	2.17%	2.81%
Going to a sports stadium	8.96%	22.08%	37.55%	58.95%	4.26%	10.90%	18.33%	36.83%	1.98%	1.84%	2.17%	2.81%
Attending a religious service with 500-plus worshipers	8.96%	22.08%	37.55%	58.95%	4.26%	10.90%	18.33%	36.83%	1.98%	1.84%	2.17%	2.81%
Going to a bar	8.96%	22.08%	37.55%	58.95%	4.26%	10.90%	18.33%	36.83%	1.98%	1.84%	2.17%	2.81%

Activities - General Risk & Ranking		Solano (No	Mask - No Distance)			Solano (Mas	k - Social Distance)		Solano	(Mask - Social Dis	stance - Touchless (Reduce	Touches by Factor of 10)
ow Risk: 1	LowMinimal Crowd	Moderate Crowd	Medium/Substantial Crowd	Highly Crowded	Low/Minimal Crowd	Moderate Crowd	Medium/Substantial Crowd	Highly Crowded	Low/Minimal Crowd	Moderate Crowd	Medium/Substantial Crowd	Highly Crowded
ening the mail	1.10%	7.33%	12.33%	16.72%	0.13%	0.85%	1.43%	1.94%	0.00%	0.01%	0.02%	0.02%
w Risk: 2					- 1		The same of					
etting restaurant takeout	1.56%	10.37%	17.44%	23.64%	0.18%	1.21%	2.03%	2.75%	0.00%	0.01%	0.02%	0.03%
umping gasoline	1.56%	10.37%	17.44%	23.64%	0.18%	1.21%	2.03%	2.75%	0.00%	0.01%	0.02%	0.03%
aying tennis	1.56%	10.37%	17.44%	23.64%	0.18%	1.21%	2.03%	2.75%	0.00%	0.01%	0.02%	0.03%
oing camping	1.56%	10.37%	17.44%	23.64%	0.18%	1.21%	2.03%	2.75%	0.00%	0.01%	0.02%	0.03%
ow-Moderate Risk: 3												
rocery shopping	4.84%	7.70%	25.20%	47.83%	0.48%	6.52%	21.79%	36.65%	0.09%	1.16%	3.28%	3.88%
oing for a walk, run, or bike ride with others	1.91%	12.70%	21.36%	28.96%	0.22%	1.48%	2.48%	3.37%	0.00%	0.02%	0.03%	0.04%
aying golf	1.91%	12.70%	21.36%	28.96%	0.22%	1.48%	2.48%	3.37%	0.00%	0.02%	0.03%	0.04%
bw-Moderate Risk: 4	110170	.2 070	21.0070	20.0070	0.2270		211070	0.0170	0.0070	0.0270	0.0070	, 0.0170
aying at a hotel for two nights	2.21%	14.67%	24.67%	33.44%	0.21%	1.39%	2.34%	3.18%	0.00%	0.00%	0.00%	0.00%
tting in a doctor's waiting room	2.21%	14.67%	24.67%	33.44%	0.21%	1.39%	2.34%	3.18%	0.00%	0.00%	0.00%	0.00%
•	2.21%	14.67%	24.67%	33.44%	0.21%	1.39%	2.34%	3.18%	0.00%	0.00%	0.00%	0.00%
oing to a library or museum ating in a restaurant (outside)	2.21%	14.67%	24.67%		0.21%	1.39%	2.34%			0.00%	0.00%	0.00%
				33.44%				3.18%	0.00%			
/alking in a busy downtown	2.21%	14.67%	24.67%	33.44%	0.21%	1.39%	2.34%	3.18%	0.00%	0.00%	0.00% 0.00%	0.00%
pending an hour at a playground	2.21%	14.67%	24.67%	33.44%	0.21%	1.39%	2.34%	3.18%	0.00%	0.00%	0.00%	0.00%
	E 400/	47.000/	00.000/	40.400/	0.500/	4.700/	0.000/	4.000/	0.000/	0.000/	0.040/	0.040/
	5.16%	17.20%	28.82%	48.10%	0.52%	1.73%	2.90%	4.88%	0.09%	0.26%	0.31%	0.31%
	5.00%	16.71%	28.10%	47.22%	0.09%	0.31%	0.52%	0.87%	0.02%	0.05%	0.06%	0.06%
	5.08%	16.96%	28.46%	47.66%	0.30%	1.02%	1.71%	2.88%	0.05%	0.15%	0.18%	0.18%
	5.08%	16.96%	28.46%	47.66%	0.30%	1.02%	1.71%	2.88%	0.05%	0.15%	0.18%	0.18%
oderate Risk: 6	and the											
	6.83%	22.34%	36.53%	56.78%	2.97%	9.93%	16.71%	38.08%	2.97%	2.51%	2.97%	4.03%
	5.46%	10.03%	19.22%	45.09%	0.89%	2.97%	5.00%	16.71%	0.89%	0.75%	0.89%	1.77%
	6.14%	16.18%	27.88%	50.93%	1.93%	6.45%	10.85%	27.40%	1.93%	1.63%	1.93%	2.90%
	6.14%	16.18%	27.88%	50.93%	1.93%	6.45%	10.85%	27.40%	1.93%	1.63%	1.93%	2.90%
oderate-High Risk: 7												
oing to a hair salon or barbershop	7.74%	19.10%	32.57%	51.48%	3.68%	9.40%	15.82%	31.78%	1.71%	1.59%	1.87%	2.42%
ating in a restaurant (inside)	8.07%	14.45%	26.20%	42.36%	4.11%	8.18%	13.75%	23.13%	0.32%	0.54%	0.64%	0.64%
ttending a wedding or funeral	7.74%	19.10%	32.57%	51.48%	3.68%	9.40%	15.82%	31.78%	1.71%	1.59%	1.87%	2.42%
aveling by plane	7.74%	19.10%	32.57%	51.48%	3.68%	9.40%	15.82%	31.78%	1.71%	1.59%	1.87%	2.42%
laying basketball	7.74%	19.10%	32.57%	51.48%	3.68%	9.40%	15.82%	31.78%	1.71%	1.59%	1.87%	2.42%
laying football	7.74%	19.10%	32.57%	51.48%	3.68%	9.40%	15.82%	31.78%	1.71%	1.59%	1.87%	2.42%
ugging or shaking hands when greeting a friend	7.74%	19.10%	32.57%	51.48%	3.68%	9.40%	15.82%	31.78%	1.71%	1.59%	1.87%	2.42%
igh Risk: 8	,	.0,		33.33	0.007,0	0		JJ/3			1.0.7.	
ting at a buffet	8.27%	20.42%	34.82%	55.03%	3.93%	10.05%	16.91%	33.98%	1.83%	1.69%	2.00%	2.59%
orking out at a gym	8.27%	20.42%	34.82%	55.03%	3.93%	10.05%	16.91%	33.98%	1.83%	1.69%	2.00%	2.59%
oing to an amusement park	8.27%	20.42%	34.82%	55.03%	3.93%	10.05%	16.91%	33.98%	1.83%	1.69%	2.00%	2.59%
oing to an amusement park	8.27%	20.42%	34.82%	55.03%	3.93%	10.05%	16.91%	33.98%	1.83%	1.69%	2.00%	2.59%
ry High Risk: 9	0.21%	20.42%	34.02%	33.03%	3.93%	10.03%	10.91%	33.90%	1.03%	1.09%	2.00%	2.39%
, ,	0.770/	24 CC0/	20 020/	EQ 270/	4.470/	40.000/	47.000/	20.040/	4.040/	4 000/	0.430/	2.750/
ttending a large music concert	8.77%	21.66%	36.93%	58.37%	4.17%	10.66%	17.93%	36.04%	1.94%	1.80%	2.13%	2.75%
Soing to a sports stadium	8.77%	21.66%	36.93%	58.37%	4.17%	10.66%	17.93%	36.04%	1.94%	1.80%	2.13%	2.75%
ttending a religious service with 500-plus worshipers	8.77%	21.66%	36.93%	58.37%	4.17%	10.66%	17.93%	36.04%	1.94%	1.80%	2.13%	2.75%
oing to a bar	8.77%	21.66%	36.93%	58.37%	4.17%	10.66%	17.93%	36.04%	1.94%	1.80%	2.13%	2.75%

ctivities - General Risk & Ranking		Sonoma (No	Mask - No Distance)			Sonoma (Mas	sk - Social Distance)		Sonoma	i (Mask - Social D	istance - Touchless (Reduce T	ouches by Factor of 10)
ow Risk: 1	Low/Minimal Crowd	Moderate Crowd	Medium/Substantial Crowd	Highly Crowded	Low/Minimal Crowd	Moderate Crowd	Medium/Substantial Crowd	Highly Crowded	Low/Minimal Crowd	Moderate Crowd	Medium/Substantial Crowd	Highly Crowded
pening the mail	1.19%	7.91%	13.30%	18.03%	0.14%	0.92%	1.55%	2.10%	0.00%	0.01%	0.02%	0.02%
w Risk: 2					- 4	1000	The same					
etting restaurant takeout	1.68%	11.19%	18.81%	25.50%	0.20%	1.30%	2.19%	2.97%	0.00%	0.01%	0.02%	0.03%
umping gasoline	1.68%	11.19%	18.81%	25.50%	0.20%	1.30%	2.19%	2.97%	0.00%	0.01%	0.02%	0.03%
aying tennis	1.68%	11.19%	18.81%	25.50%	0.20%	1.30%	2.19%	2.97%	0.00%	0.01%	0.02%	0.03%
oing camping	1.68%	11.19%	18.81%	25.50%	0.20%	1.30%	2.19%	2.97%	0.00%	0.01%	0.02%	0.03%
ow-Moderate Risk: 3												
rocery shopping	5,22%	8.30%	27.14%	51.26%	0.52%	7.03%	23.50%	39.53%	0.09%	1.25%	3.54%	4.18%
bing for a walk, run, or bike ride with others	2.06%	13.70%	23.04%	31.23%	0.24%	1,59%	2.68%	3,63%	0.00%	0.02%	0.03%	0.04%
aying golf	2.06%	13.70%	23.04%	31.23%	0.24%	1.59%	2.68%	3.63%	0.00%	0.02%	0.03%	0.04%
w-Moderate Risk: 4							1 700					
aying at a hotel for two nights	2.38%	15.82%	26.60%	36.06%	0.20%	1.30%	2.19%	2.97%	0.00%	0.00%	0.00%	0.00%
ting in a doctor's waiting room	2.38%	15.82%	26.60%	36.06%	0.20%	1.30%	2.19%	2.97%	0.00%	0.00%	0.00%	0.00%
oing to a library or museum	2.38%	15.82%	26.60%	36.06%	0.20%	1.30%	2.19%	2.97%	0.00%	0.00%	0.00%	0.00%
ting in a restaurant (outside)	2.38%	15.82%	26.60%	36.06%	0.20%	1.30%	2.19%	2.97%	0.00%	0.00%	0.00%	0.00%
alking in a busy downtown	2.38%	15.82%	26.60%	36.06%	0.20%	1.30%	2.19%	2.97%	0.00%	0.00%	0.00%	0.00%
pending an hour at a playground	2.38%	15.82%	26.60%	36.06%	0.20%	1.30%	2.19%	2.97%	0.00%	0.00%	0.00%	0.00%
oderate Risk: 5		.0.02,0		00.007.				,	0.0070	0.007.0	5.5575	0.0070
ving dinner at someone else's house	5.56%	18.54%	31.06%	51.82%	0.56%	1.86%	3.13%	5,27%	0.10%	0.28%	0.33%	0.33%
tending a backyard barbecue	5.39%	18.02%	30.30%	50.92%	0.10%	0.33%	0.56%	0.94%	0.02%	0.05%	0.06%	0.06%
ing to a beach	5.48%	18.28%	30.68%	51.37%	0.33%	1.10%	1.84%	3.10%	0.06%	0.17%	0.20%	0.20%
opping at a mall	5.48%	18.28%	30.68%	51.37%	0.33%	1.10%	1.84%	3.10%	0.06%	0.17%	0.20%	0.20%
oderate Risk: 6	J.40 /6	10.20 /6	30.00 /0	31.37 /0	0.33 /6	1.10/0	1.04 /0	3.1070	0.0076	0.17/0	0.20 /0	0.20 /0
nding kids to school, camp, or day care	7.36%	24.05%	39.27%	60.75%	3.20%	10.71%	18.02%	41.07%	3.20%	2.71%	3,20%	4.34%
orking a week in an office building	5.88%	10.81%	20.71%	48.45%	0.96%	3.20%	5.39%	18.02%	0.96%	0.81%	0.96%	1.91%
rimming in a public pool	6.62%	17.43%	29.99%	54.60%	2.08%	6.96%	11.70%	29.54%	2.08%	1.76%	2.08%	3.12%
siting an elderly relative or friend in their home	6.62%	17.43%	29.99%	54.60%	2.08%	6.96%	11.70%	29.54%	2.08%	1.76%	2.08%	3.12%
oderate-High Risk: 7	0.02%	17.43%	29.99%	34.00%	2.00%	0.90%	11.70%	29.34%	2.00%	1.70%	2.00%	3.12%
	0.240/	20 500/	35.03%	55.17%	2.070/	10,14%	17.06%	34.28%	1.84%	1.71%	2.020/	2.61%
ing to a hair salon or barbershop	8.34%	20.58% 15.57%			3.97% 4.44%				1 11		2.02%	
ting in a restaurant (inside)	8.70%		28.19%	45.48% 55.17%		8.82%	14.83%	24.94%	0.35%	0.58%	0.69% 2.02%	0.69% 2.61%
tending a wedding or funeral	8.34%	20.58%	35.03%		3.97%	10.14%	17.06%	34.28%	1.84%	1.71%		
aveling by plane	8.34%	20.58%	35.03%	55.17%	3.97%	10.14%	17.06%	34.28%	1.84%	1.71%	2.02%	2.61%
aying basketball	8.34%	20.58%	35.03%	55.17%	3.97%	10.14%	17.06%	34.28%	1.84%	1.71%	2.02%	2.61%
aying football	8.34%	20.58%	35.03%	55.17%	3.97%	10.14%	17.06%	34.28%	1.84%	1.71%	2.02%	2.61%
igging or shaking hands when greeting a friend	8.34%	20.58%	35.03%	55.17%	3.97%	10.14%	17.06%	34.28%	1.84%	1.71%	2.02%	2.61%
gh Risk: 8	0.000/	00.000/	07.450/	F0.070/	4.040/	40.040/	40.000/	00.040/	4.070/	4.000/	0.400/	0.700/
ting at a buffet	8.92%	22.00%	37.45%	58.97%	4.24%	10.84%	18.23%	36.64%	1.97%	1.83%	2.16%	2.79%
orking out at a gym	8.92%	22.00%	37.45%	58.97%	4.24%	10.84%	18.23%	36.64%	1.97%	1.83%	2.16%	2.79%
ing to an amusement park	8.92%	22.00%	37.45%	58.97%	4.24%	10.84%	18.23%	36.64%	1.97%	1.83%	2.16%	2.79%
ping to a movie theater	8.92%	22.00%	37.45%	58.97%	4.24%	10.84%	18.23%	36.64%	1.97%	1.83%	2.16%	2.79%
ry High Risk: 9												
ending a large music concert	9.46%	23.33%	39.72%	62.55%	4.50%	11.50%	19.34%	38.87%	2.09%	1.94%	2.29%	2.96%
ing to a sports stadium	9.46%	23.33%	39.72%	62.55%	4.50%	11.50%	19.34%	38.87%	2.09%	1.94%	2.29%	2.96%
tending a religious service with 500-plus worshipers	9.46%	23.33%	39.72%	62.55%	4.50%	11.50%	19.34%	38.87%	2.09%	1.94%	2.29%	2.96%
ing to a bar Email: Aillumina	9.46%	23.33%	39.72%	62.55%	4.50% O) 684-41	11.50%	19.34%	38.87%	2.09%	1.94%	2.29% all right reserve	2.96%

Activities - General Risk & Ranking		Stanislaus (No	Mask - No Distance)			Stanislaus (Ma	ask - Social Distance)		Stanisla	ıs (Mask - Social I	Distance - Touchless (Reduce	Touches by Factor of 10
ow Risk: 1	Low/Minimal Crowd	Moderate Crowd	Medium/Substantial Crowd	Highly Crowded	Low/Minimal Crowd	Moderate Crowd	Medium/Substantial Crowd	Highly Crowded	Low/Minimal Crowd	Moderate Crowd	Medium/Substantial Crowd	Highly Crowded
pening the mail	0.94%	6.28%	10.56%	14.31%	0.11%	0.73%	1.23%	1.66%	0.00%	0.01%	0.01%	0.02%
w Risk: 2					- 1	100	16					
etting restaurant takeout	1.34%	8.88%	14.93%	20.24%	0.16%	1.03%	1.74%	2.35%	0.00%	0.01%	0.02%	0.03%
ımping gasoline	1.34%	8.88%	14.93%	20.24%	0.16%	1.03%	1.74%	2.35%	0.00%	0.01%	0.02%	0.03%
aying tennis	1.34%	8.88%	14.93%	20.24%	0.16%	1.03%	1.74%	2.35%	0.00%	0.01%	0.02%	0.03%
oing camping	1.34%	8.88%	14.93%	20.24%	0.16%	1.03%	1.74%	2.35%	0.00%	0.01%	0.02%	0.03%
ow-Moderate Risk: 3												
ocery shopping	4.14%	6.60%	21.68%	41.82%	0.41%	5.58%	18.66%	31.38%	0.07%	0.99%	2.81%	3.32%
ping for a walk, run, or bike ride with others	1.64%	10.88%	18.29%	24.79%	0.19%	1.27%	2.13%	2.88%	0.00%	0.01%	0.02%	0.03%
aying golf	1.64%	10.88%	18.29%	24.79%	0.19%	1.27%	2.13%	2.88%	0.00%	0.01%	0.02%	0.03%
w-Moderate Risk: 4	110170	10.0070	10.20 //	20,0	0			2.0070	0.00%	0.0170	0.0270	0.0070
aying at a hotel for two nights	1.89%	12.56%	21.12%	28.63%	0.18%	1.19%	2.01%	2.72%	0.00%	0.00%	0.00%	0.00%
ting in a doctor's waiting room	1.89%	12.56%	21.12%	28.63%	0.18%	1.19%	2.01%	2.72%	0.00%	0.00%	0.00%	0.00%
ing to a library or museum	1.89%	12.56%	21.12%	28.63%	0.18%	1.19%	2.01%	2.72%	0.00%	0.00%	0.00%	0.00%
ting in a restaurant (outside)	1.89%	12.56%	21.12%	28.63%	0.18%	1.19%	2.01%	2.72%	0.00%	0.00%	0.00%	0.00%
alking in a busy downtown	1.89%	12.56%	21.12%	28.63%	0.18%	1.19%	2.01%	2.72%	0.00%	0.00%	0.00%	0.00%
pending an hour at a playground	1.89%	12.56%	21.12%	28.63%	0.18%	1.19%	2.01%	2.72%	0.00%	0.00%	0.00%	0.00%
oderate Risk: 5	1.03/0	12.50 /6	21.12/0	20.03 /6	0.1070	1.1970	2.01/0	Z.1 Z /0	0.00 /6	0.00 /6	0.00 /0	0.00 /0
aving dinner at someone else's house	4.42%	14.74%	24.71%	41.29%	0.44%	1.48%	2.49%	4.18%	0.000/	0.22%	0.26%	0.26%
	4.42%	14.74%	24.06%	40.44%	0.08%	0.26%	0.44%	0.74%	0.08% 0.01%	0.22%	0.05%	0.26%
	4.25%	14.51%										
	4.35%	14.52%	24.38%	40.87%	0.26% 0.26%	0.87% 0.87%	1.46%	2.46%	0.05%	0.13% 0.13%	0.16% 0.16%	0.16% 0.16%
	4.35%	14.52%	24.38%	40.87%	0.26%	0.87%	1.46%	2.46%	0.05%	0.13%	U.16%	0.16%
derate Risk: 6	E 050/	40.000/	04.040/	40.000/	0.540/	0.500/	44.000/	00.000/	0.540/	0.450/	0.540/	0.450/
	5.85%	19.22%	31.61%	49.90%	2.54%	8.50%	14.30%	32.60%	2.54%	2.15%	2.54%	3.45%
	4.67%	8.60%	16.50%	39.07%	0.76%	2.54%	4.28%	14.30%	0.76%	0.64%	0.76%	1.51%
	5.26%	13.91%	24.05%	44.48%	1.65%	5.52%	9.29%	23.45%	1.65%	1.40%	1.65%	2.48%
siting an elderly relative or friend in their home	5.26%	13.91%	24.05%	44.48%	1.65%	5.52%	9.29%	23.45%	1.65%	1.40%	1.65%	2.48%
derate-High Risk: 7												
ing to a hair salon or barbershop	6.63%	16.43%	28.14%	45.03%	3.15%	8.05%	13.54%	27.21%	1.46%	1.36%	1.60%	2.07%
ting in a restaurant (inside)	6.92%	12.41%	22.59%	36.81%	3.52%	7.00%	11.77%	19.80%	0.27%	0.46%	0.55%	0.55%
tending a wedding or funeral	6.63%	16.43%	28.14%	45.03%	3.15%	8.05%	13.54%	27.21%	1.46%	1.36%	1.60%	2.07%
aveling by plane	6.63%	16.43%	28.14%	45.03%	3.15%	8.05%	13.54%	27.21%	1.46%	1.36%	1.60%	2.07%
aying basketball	6.63%	16.43%	28.14%	45.03%	3.15%	8.05%	13.54%	27.21%	1.46%	1.36%	1.60%	2.07%
aying football	6.63%	16.43%	28.14%	45.03%	3.15%	8.05%	13.54%	27.21%	1.46%	1.36%	1.60%	2.07%
igging or shaking hands when greeting a friend	6.63%	16.43%	28.14%	45.03%	3.15%	8.05%	13.54%	27.21%	1.46%	1.36%	1.60%	2.07%
gh Risk: 8			100000000000000000000000000000000000000									
ting at a buffet	7.09%	17.56%	30.08%	48.13%	3.37%	8.61%	14.48%	29.09%	1.56%	1.45%	1.72%	2.22%
orking out at a gym	7.09%	17.56%	30.08%	48.13%	3.37%	8.61%	14.48%	29.09%	1.56%	1.45%	1.72%	2.22%
ing to an amusement park	7.09%	17.56%	30.08%	48.13%	3.37%	8.61%	14.48%	29.09%	1.56%	1.45%	1.72%	2.22%
ing to a movie theater	7.09%	17.56%	30.08%	48.13%	3.37%	8.61%	14.48%	29.09%	1.56%	1.45%	1.72%	2.22%
ry High Risk: 9												
ending a large music concert	7.52%	18.63%	31.91%	51.05%	3.57%	9.13%	15.35%	30.86%	1.66%	1.54%	1.82%	2.35%
ing to a sports stadium	7.52%	18.63%	31.91%	51.05%	3.57%	9.13%	15.35%	30.86%	1.66%	1.54%	1.82%	2.35%
tending a religious service with 500-plus worshipers	7.52%	18.63%	31.91%	51.05%	3.57%	9.13%	15.35%	30.86%	1.66%	1.54%	1.82%	2.35%
ing to a bar	7.52%	18.63%	31.91%	51.05%	3.57% 0) 684-41	9.13%	15.35%	30.86%	1.66%	1.54%	1.82%	2.35%

Activities - General Risk & Ranking		Sutter (No I	Mask - No Distance)			Sutter (Mas	k - Social Distance)		Sutter	(Mask - Social Dis	stance - Touchless (Reduce	Touches by Factor of 10)
Low Risk: 1	Low/Minimal Crowd	Moderate Crowd	Medium/Substantial Crowd	Highly Crowded	Low/Minimal Crowd	Moderate Crowd	Medium/Substantial Crowd	Highly Crowded	Low/Minimal Crowd	Moderate Crowd	Medium/Substantial Crowd	Highly Crowded
Opening the mail	1.06%	7.06%	11.87%	16.09%	0.12%	0.82%	1.38%	1.87%	0.00%	0.01%	0.01%	0.02%
Low Risk: 2	110070	7.0070	1110170	10.0070	0.1.2.7	0.0270		1101 70	0.0070	0.0170	0.0170	0.027
Getting restaurant takeout	1.50%	9.98%	16,79%	22.76%	0.17%	1.16%	1.95%	2.65%	0.00%	0.01%	0.02%	0.03%
Pumping gasoline	1.50%	9.98%	16.79%	22.76%	0.17%	1.16%	1.95%	2.65%	0.00%	0.01%	0.02%	0.03%
Playing tennis	1.50%	9.98%	16.79%	22.76%	0.17%	1.16%	1.95%	2.65%	0.00%	0.01%	0.02%	0.03%
Going camping	1.50%	9.98%	16.79%	22.76%	0.17%	1.16%	1.95%	2.65%	0.00%	0.01%	0.02%	0.03%
Low-Moderate Risk: 3	1.30%	3.30%	10.7976	22.1070	U.17 %	1.10%	1.33%	2.05%	0.0076	0.0176	0.02%	0.03 %
Grocery shopping	4.66%	7.41%	24.29%	46.30%	0.47%	6,27%	20.98%	35.28%	0.08%	1.12%	3.16%	3.73%
Going for a walk, run, or bike ride with others	1.84%	12.23%	20.56%	27.87%	0.21%	1.42%	2.39%	3.24%	0.00%	0.02%	0.03%	0.04%
	1.84%	12.23%	20.56%	27.87%	0.21%	1.42%	2.39%	3.24%	0.00%	0.02%	0.03%	0.04%
Playing golf Low-Moderate Risk: 4	1.04 /	12.23/0	20.30%	21.0170	U.Z 1 76	1.4270	2.3570	3.24/0	0.0076	0.0276	0.03%	0.0476
Staying at a hotel for two nights	2.12%	14.12%	23.74%	32.18%	0.20%	1.34%	2.25%	3.06%	0.00%	0.00%	0.00%	0.00%
	2.12%	14.12%			0.20%	1.34%	2.25%	3.06%	0.00%	0.00%	0.00%	0.00%
Sitting in a doctor's waiting room	2.12%		23.74%	32.18%			2.25%	3.06%		0.00%		1 1 1 1 1
Going to a library or museum		14.12%	23.74%	32.18%	0.20%	1.34%			0.00%		0.00%	0.00%
Eating in a restaurant (outside)	2.12%	14.12%	23.74%	32.18%	0.20%	1.34%	2.25%	3.06%	0.00%	0.00%	0.00%	0.00%
Walking in a busy downtown	2.12%	14.12%	23.74%	32.18%	0.20%	1.34%	2.25%	3.06%	0.00%	0.00%	0.00%	0.00%
Spending an hour at a playground	2.12%	14.12%	23.74%	32.18%	0.20%	1.34%	2.25%	3.06%	0.00%	0.00%	0.00%	0.00%
Moderate Risk: 5	4.070/	40 500/	AT 750/	40.000/	0.500/	4.000/	0.000/	4.700/	0.000/	0.050/	0.000/	0.000
Having dinner at someone else's house	4.97%	16.56%	27.75%	46.33%	0.50%	1.66%	2.80%	4.70%	0.09%	0.25%	0.30%	0.30%
Attending a backyard barbecue	4.81%	16.09%	27.05%	45.45%	0.09%	0.30%	0.50%	0.84%	0.02%	0.04%	0.05%	0.05%
Going to a beach	4.89%	16.32%	27.40%	45.89%	0.29%	0.98%	1.65%	2.77%	0.05%	0.15%	0.17%	0.18%
Shopping at a mall	4.89%	16.32%	27.40%	45.89%	0.29%	0.98%	1.65%	2.77%	0.05%	0.15%	0.17%	0.18%
Moderate Risk: 6												
Sending kids to school, camp, or day care	6.57%	21.53%	35.26%	55.03%	2.86%	9.56%	16.08%	36.65%	2.86%	2.42%	2.86%	3.88%
Working a week in an office building	5.25%	9.66%	18.51%	43.53%	0.86%	2.86%	4.81%	16.08%	0.86%	0.72%	0.86%	1.70%
Swimming in a public pool	5.91%	15.59%	26.89%	49.28%	1.86%	6.21%	10.44%	26.37%	1.86%	1.57%	1.86%	2.79%
Visiting an elderly relative or friend in their home	5.91%	15.59%	26.89%	49.28%	1.86%	6.21%	10.44%	26.37%	1.86%	1.57%	1.86%	2.79%
Moderate-High Risk: 7												
Going to a hair salon or barbershop	7.45%	18.41%	31.43%	49.83%	3.54%	9.05%	15.22%	30.59%	1.65%	1.53%	1.80%	2.33%
Eating in a restaurant (inside)	7.77%	13.92%	25.26%	40.94%	3.96%	7.87%	13.24%	22.26%	0.31%	0.52%	0.61%	0.61%
Attending a wedding or funeral	7.45%	18.41%	31.43%	49.83%	3.54%	9.05%	15.22%	30.59%	1.65%	1.53%	1.80%	2.33%
Traveling by plane	7.45%	18.41%	31.43%	49.83%	3.54%	9.05%	15.22%	30.59%	1.65%	1.53%	1.80%	2.33%
Playing basketball	7.45%	18.41%	31.43%	49.83%	3.54%	9.05%	15.22%	30.59%	1.65%	1.53%	1.80%	2.33%
Playing football	7.45%	18.41%	31.43%	49.83%	3.54%	9.05%	15.22%	30.59%	1.65%	1.53%	1.80%	2.33%
Hugging or shaking hands when greeting a friend	7.45%	18.41%	31.43%	49.83%	3.54%	9.05%	15.22%	30.59%	1.65%	1.53%	1.80%	2.33%
High Risk: 8	7.000	40.000	00.000/	50.070/	0.700/	0.000/	40.070/	00 700/	4.700/	4 000/	4 000/	0.100
Eating at a buffet	7.96%	19.68%	33.60%	53.27%	3.78%	9.68%	16.27%	32.70%	1.76%	1.63%	1.93%	2.49%
Working out at a gym	7.96%	19.68%	33.60%	53.27%	3.78%	9.68%	16.27%	32.70%	1.76%	1.63%	1.93%	2.49%
Going to an amusement park	7.96%	19.68%	33.60%	53.27%	3.78%	9.68%	16.27%	32.70%	1.76%	1.63%	1.93%	2.49%
Going to a movie theater	7.96%	19.68%	33.60%	53.27%	3.78%	9.68%	16.27%	32.70%	1.76%	1.63%	1.93%	2.49%
Very High Risk: 9												
Attending a large music concert	8.45%	20.87%	35.63%	56.51%	4.01%	10.26%	17.26%	34.69%	1.87%	1.73%	2.05%	2.64%
Going to a sports stadium	8.45%	20.87%	35.63%	56.51%	4.01%	10.26%	17.26%	34.69%	1.87%	1.73%	2.05%	2.64%
Attending a religious service with 500-plus worshipers	8.45%	20.87%	35.63%	56.51%	4.01%	10.26%	17.26%	34.69%	1.87%	1.73%	2.05%	2.64%
Going to a bar	8.45%	20.87%	35.63%	56.51%	4.01%	10.26%	17.26%	34.69%	1.87%	1.73%	2.05%	2.64%

Activities - General Risk & Ranking		Tehama (No	Mask - No Distance)			Tehama (Ma	sk - Social Distance)		Tehama	(Mask - Social D	istance - Touchless (Reduc	e Fouches by Factor of 10)
Low Risk: 1	Low/Minimal Crowd	Moderate Crowd	Medium/Substantial Crowd	Highly Crowded	Low/Minimal Crowd	Moderate Crowd	Medium/Substantial Crowd	Highly Crowded	Low/Minimal Crowd	Moderate Crowd	Medium/Substantial Crowd	Highly Crowded
Opening the mail	1.39%	9.26%	15.57%	21.11%	0.16%	1.08%	1.81%	2.46%	0.00%	0.01%	0.02%	0.03%
Low Risk: 2												
Getting restaurant takeout	1.97%	13.10%	22.02%	29.85%	0.23%	1.52%	2.56%	3.47%	0.00%	0.02%	0.03%	0.04%
Pumping gasoline	1.97%	13.10%	22.02%	29.85%	0.23%	1.52%	2.56%	3.47%	0.00%	0.02%	0.03%	0.04%
Playing tennis	1.97%	13.10%	22.02%	29.85%	0.23%	1.52%	2.56%	3.47%	0.00%	0.02%	0.03%	0.04%
Going camping	1.97%	13.10%	22.02%	29.85%	0.23%	1.52%	2.56%	3.47%	0.00%	0.02%	0.03%	0.04%
Low-Moderate Risk: 3				4								
Grocery shopping	6.11%	9.70%	31.56%	58.32%	0.61%	8.23%	27.52%	46.28%	0.11%	1.46%	4.14%	4.89%
Going for a walk, run, or bike ride with others	2.41%	16.04%	26.97%	36.56%	0.28%	1.87%	3.14%	4.25%	0.00%	0.02%	0.03%	0.04%
Playing golf	2.41%	16.04%	26.97%	36.56%	0.28%	1.87%	3.14%	4.25%	0.00%	0.02%	0.03%	0.04%
Low-Moderate Risk: 4				4								
Staying at a hotel for two nights	2.79%	18.52%	31.15%	42.22%	0.23%	1.52%	2.56%	3.47%	0.00%	0.00%	0.00%	0.00%
Sitting in a doctor's waiting room	2.79%	18.52%	31.15%	42.22%	0.23%	1.52%	2.56%	3.47%	0.00%	0.00%	0.00%	0.00%
Going to a library or museum	2.79%	18.52%	31.15%	42.22%	0.23%	1.52%	2.56%	3.47%	0.00%	0.00%	0.00%	0.00%
Eating in a restaurant (outside)	2.79%	18.52%	31.15%	42.22%	0.23%	1.52%	2.56%	3.47%	0.00%	0.00%	0.00%	0.00%
Walking in a busy downtown	2.79%	18.52%	31.15%	42.22%	0.23%	1.52%	2.56%	3.47%	0.00%	0.00%	0.00%	0.00%
Spending an hour at a playground	2.79%	18.52%	31.15%	42.22%	0.23%	1.52%	2.56%	3.47%	0.00%	0.00%	0.00%	0.00%
Moderate Risk: 5												
Having dinner at someone else's house	6.51%	21.69%	36.30%	60.45%	0.65%	2.18%	3.67%	6.17%	0.12%	0.33%	0.39%	0.39%
Attending a backyard barbecue	6.31%	21.10%	35.47%	59.59%	0.12%	0.39%	0.65%	1.10%	0.02%	0.06%	0.07%	0.07%
Going to a beach	6.41%	21,40%	35.89%	60.02%	0.38%	1.28%	2.16%	3.63%	0.07%	0.19%	0.23%	0.23%
Shopping at a mall	6.41%	21,40%	35.89%	60.02%	0.38%	1.28%	2.16%	3.63%	0.07%	0.19%	0.23%	0.23%
Moderate Risk: 6												
Sending kids to school, camp, or day care	8.61%	27.97%	45.33%	68.59%	3,75%	12.54%	21.09%	48.08%	3,75%	3,17%	3.75%	5.08%
Working a week in an office building	6.89%	12.64%	24.17%	55.82%	1.12%	3.75%	6.31%	21.09%	1.12%	0.95%	1.12%	2.23%
Swimming in a public pool	7.75%	20,31%	34.75%	62,20%	2.44%	8,15%	13.70%	34.59%	2.44%	2.06%	2.44%	3.66%
Visiting an elderly relative or friend in their home	7.75%	20.31%	34.75%	62,20%	2.44%	8.15%	13.70%	34.59%	2.44%	2.06%	2.44%	3.66%
Moderate-High Risk: 7												
Going to a hair salon or barbershop	9.75%	23,95%	40.52%	62,72%	4.64%	11.87%	19.97%	40.13%	2,16%	2.00%	2.37%	3.06%
Eating in a restaurant (inside)	10.17%	18.16%	32.69%	52.19%	5,19%	10.32%	17.36%	29.20%	0.41%	0.68%	0.81%	0.81%
Attending a wedding or funeral	9.75%	23,95%	40.52%	62.72%	4.64%	11.87%	19.97%	40.13%	2.16%	2.00%	2.37%	3.06%
Traveling by plane	9.75%	23,95%	40.52%	62,72%	4.64%	11.87%	19.97%	40.13%	2.16%	2.00%	2.37%	3.06%
Playing basketball	9.75%	23.95%	40.52%	62.72%	4.64%	11.87%	19.97%	40.13%	2.16%	2.00%	2.37%	3.06%
Playing football	9.75%	23.95%	40.52%	62.72%	4.64%	11.87%	19.97%	40.13%	2.16%	2.00%	2.37%	3.06%
Hugging or shaking hands when greeting a friend	9.75%	23.95%	40.52%	62.72%	4.64%	11.87%	19.97%	40.13%	2.16%	2.00%	2.37%	3.06%
High Risk: 8			100000			-						
Eating at a buffet	10.42%	25.61%	43.31%	67.05%	4.96%	12.69%	21.35%	42.90%	2.31%	2.14%	2.53%	3.27%
Working out at a gym	10.42%	25.61%	43.31%	67.05%	4.96%	12.69%	21.35%	42.90%	2.31%	2.14%	2.53%	3.27%
Going to an amusement park	10.42%	25.61%	43.31%	67.05%	4.96%	12.69%	21.35%	42.90%	2.31%	2.14%	2.53%	3.27%
Going to a movie theater	10.42%	25.61%	43.31%	67.05%	4.96%	12.69%	21.35%	42.90%	2.31%	2.14%	2.53%	3.27%
Very High Risk: 9												
Attending a large music concert	11.05%	27.16%	45.94%	71.11%	5.27%	13.46%	22.64%	45.50%	2.45%	2.27%	2.68%	3.47%
Going to a sports stadium	11.05%	27.16%	45.94%	71.11%	5.27%	13.46%	22.64%	45.50%	2.45%	2.27%	2.68%	3.47%
Attending a religious service with 500-plus worshipers	11.05%	27.16%	45.94%	71.11%	5.27%	13.46%	22.64%	45.50%	2.45%	2,27%	2.68%	3.47%
Going to a bar	11.05%	27.16%	45.94%	71.11%	5.27%	13.46%	22.64%	45.50%	2.45%	2,27%	2.68%	3.47%

ctivities - General Risk & Ranking		Trinity (No I	Mask - No Distance)			Trinity (Mas	k - Social Distance)		Trinity	(Mask - Social Di	stance - Touchless (Reduce T	ouches by Factor of 10)
w Risk: 1	Low/Minimal Crowd	Moderate Crowd	Medium/Substantial Crowd	Highly Crowded	Low/Minimal Crowd	Moderate Crowd	Medium/Substantial Crowd	Highly Crowded	Low/Minimal Crowd	Moderate Crowd	Medium/Substantial Crowd	Highly Crowded
ening the mail	1.15%	7.63%	12.84%	17.40%	0.13%	0.89%	1.49%	2.02%	0.00%	0.01%	0.02%	0.02%
v Risk: 2					- 4	100	T6					
ting restaurant takeout	1.62%	10.79%	18.15%	24.60%	0.19%	1.26%	2.11%	2.86%	0.00%	0.01%	0.02%	0.03%
mping gasoline	1.62%	10.79%	18.15%	24.60%	0.19%	1.26%	2.11%	2.86%	0.00%	0.01%	0.02%	0.03%
aying tennis	1.62%	10.79%	18.15%	24.60%	0.19%	1.26%	2.11%	2.86%	0.00%	0.01%	0.02%	0.03%
oing camping	1.62%	10.79%	18.15%	24.60%	0.19%	1.26%	2.11%	2.86%	0.00%	0.01%	0.02%	0.03%
w-Moderate Risk: 3												
ocery shopping	5.04%	8.00%	26.13%	49.05%	0.50%	6.78%	22.68%	38.14%	0.09%	1,21%	3.41%	4.03%
ping for a walk, run, or bike ride with others	1,99%	13.22%	22,23%	30.13%	0.23%	1.54%	2.59%	3.50%	0.00%	0.02%	0.03%	0.04%
aying golf	1.99%	13.22%	22.23%	30.13%	0.23%	1.54%	2.59%	3.50%	0.00%	0.02%	0.03%	0.04%
w-Moderate Risk: 4							300					
aying at a hotel for two nights	2.30%	15.26%	25.67%	34.79%	0,27%	1.78%	2.99%	4.05%	0.00%	0.00%	0.00%	0.00%
tting in a doctor's waiting room	2.30%	15.26%	25.67%	34.79%	0.27%	1.78%	2.99%	4.05%	0.00%	0.00%	0.00%	0.00%
oing to a library or museum	2.30%	15.26%	25.67%	34.79%	0.27%	1.78%	2.99%	4.05%	0.00%	0.00%	0.00%	0.00%
ating in a restaurant (outside)	2.30%	15.26%	25.67%	34.79%	0.27%	1.78%	2.99%	4.05%	0.00%	0.00%	0.00%	0.00%
/alking in a busy downtown	2.30%	15.26%	25.67%	34.79%	0.27%	1.78%	2.99%	4.05%	0.00%	0.00%	0.00%	0.00%
pending an hour at a playground	2.30%	15.26%	25.67%	34.79%	0.27%	1.78%	2.99%	4.05%	0.00%	0.00%	0.00%	0.00%
oderate Risk: 5	2.5070	13.2070	23.01 /0	34.7 3 /0	0.2170	1.7070	2.55/6	4.0370	0.0070	0.0070	0.0070	0.0070
aving dinner at someone else's house	5.37%	17.89%	29.96%	49.95%	0.54%	1.80%	3.02%	5.08%	0.10%	0.27%	0.32%	0.32%
tending a backyard barbecue	5.20%	17.39%	29.24%	49.13%	0.10%	0.32%	0.54%	0.90%	0.02%	0.05%	0.06%	0.06%
oing to a beach	5.29%	17.64%	29.60%	49.54%	0.32%	1.06%	1.78%	2.99%	0.06%	0.05%	0.19%	0.19%
nopping at a mall	5.29%	17.64%	29.60%	49.54%	0.32%	1.06%	1.78%	2.99%	0.06%	0.16%	0.19%	0.19%
oderate Risk: 6	3.29%	17.0470	29.00 /6	49.3476	0.32%	1.00%	1.70%	2.9976	0.00 %	0.1076	0.1376	0.1970
ending kids to school, camp, or day care	7.10%	23.16%	37.74%	58.00%	3.09%	10.34%	17.39%	39.63%	3.09%	2.62%	3.09%	4.19%
orking a week in an office building	5.68%	10.43%	19.97%	46.53%	0.92%	3.09%	5.20%	17.39%	0.92%	0.78%	0.92%	1.84%
vimming in a public pool	6.39%	16.80%	28.85%	52.26%	2.01%	6.71%	11.29%	28.51%	2.01%	1.70%	2.01%	3.01%
siting an elderly relative or friend in their home	6.39%	16.80%	28.85%	52.26%	2.01%	6.71%	11.29%	28.51%	2.01%	1.70%	2.01%	3.01%
oderate-High Risk: 7	0.39%	10.00%	20.03%	32.20%	2.01%	0.71%	11.29%	20.31%	2.01%	1.70%	2.01%	3.01%
	0.040/	40.000/	33.68%	E0 770/	2 020/	0.700/	4C 4C0/	33.07%	4 700/	4.050/	4.050/	2.52%
oing to a hair salon or barbershop	8.04%	19.82%		52.77%	3.83% 4.28%	9.79%	16.46%		1.78%	1.65%	1.95%	
ating in a restaurant (inside)	8.39%	15.01%	27.12%	43.63% 52.77%		8.51% 9.79%	14.31%	24.07% 33.07%	0.33%	0.56% 1.65%	0.66% 1.95%	0.66% 2.52%
ttending a wedding or funeral	8.04%	19.82%	33.68%		3.83%		16.46%		1.78%			
raveling by plane	8.04%	19.82%	33.68%	52.77%	3.83%	9.79%	16.46%	33.07%	1.78%	1.65%	1.95%	2.52% 2.52%
aying basketball	8.04%	19.82%	33.68%	52.77%	3.83%	9.79%	16.46%	33.07%	1.78%	1.65%	1.95%	
aying football	8.04%	19.82%	33.68%	52.77%	3.83%	9.79%	16.46%	33.07%	1.78%	1.65%	1.95%	2.52%
ugging or shaking hands when greeting a friend	8.04%	19.82%	33.68%	52.77%	3.83%	9.79%	16.46%	33.07%	1.78%	1.65%	1.95%	2.52%
gh Risk: 8	0.000/	04 4007	00.040/	F0 140/	4.000/	40.400/	47 500/	05 000/	4.000/	4 700/	0.000/	0.000/
ating at a buffet	8.60%	21.19%	36.01%	56.41%	4.09%	10.46%	17.59%	35.36%	1.90%	1.76%	2.08%	2.69%
orking out at a gym	8.60%	21.19%	36.01%	56.41%	4.09%	10.46%	17.59%	35.36%	1.90%	1.76%	2.08%	2.69%
oing to an amusement park	8.60%	21.19%	36.01%	56.41%	4.09%	10.46%	17.59%	35.36%	1.90%	1.76%	2.08%	2.69%
ping to a movie theater	8.60%	21.19%	36.01%	56.41%	4.09%	10.46%	17.59%	35.36%	1.90%	1.76%	2.08%	2.69%
ery High Risk: 9												
ttending a large music concert	9.12%	22.47%	38.19%	59.84%	4.34%	11.10%	18.66%	37.50%	2.02%	1.87%	2.21%	2.86%
oing to a sports stadium	9.12%	22.47%	38.19%	59.84%	4.34%	11.10%	18.66%	37.50%	2.02%	1.87%	2.21%	2.86%
ttending a religious service with 500-plus worshipers	9.12%	22.47%	38.19%	59.84%	4.34%	11.10%	18.66%	37.50%	2.02%	1.87%	2.21%	2.86%
oing to a bar	9.12%	22.47%	38.19%	59.84%	4.34%	11.10%	18.66%	37.50%	2.02%	1.87%	2.21%	2.86%

Activities - General Risk & Ranking		Tulare (No I	Mask - No Distance)			Tulare (Masi	k - Social Distance)		Tulare	(Mask - Social Dis	stance - Touchless (Reduce 1	ouches by Factor of 10)
ow Risk: 1	Low/Minimal Crowd	Moderate Crowd	Medium/Substantial Crowd	Highly Crowded	Low/Minimal Crowd	Moderate Crowd	Medium/Substantial Crowd	Highly Crowded	Low/Minimal Crowd	Moderate Crowd	Medium/Substantial Crowd	Highly Crowded
ening the mail	1.05%	6.99%	11.75%	15.93%	0.12%	0.81%	1.37%	1.85%	0.00%	0.01%	0.01%	0.02%
w Risk: 2					- 4	100	The second					
etting restaurant takeout	1.49%	9.88%	16.62%	22.52%	0.17%	1.15%	1.93%	2.62%	0.00%	0.01%	0.02%	0.03%
Imping gasoline	1.49%	9.88%	16.62%	22.52%	0.17%	1.15%	1.93%	2.62%	0.00%	0.01%	0.02%	0.03%
aying tennis	1.49%	9.88%	16.62%	22.52%	0.17%	1.15%	1.93%	2.62%	0.00%	0.01%	0.02%	0.03%
ioing camping	1.49%	9.88%	16.62%	22.52%	0.17%	1.15%	1.93%	2.62%	0.00%	0.01%	0.02%	0.03%
ow-Moderate Risk: 3												
rocery shopping	4.61%	7.34%	24.08%	46.12%	0.46%	6,21%	20.76%	34.92%	0.08%	1.10%	3,12%	3.69%
oing for a walk, run, or bike ride with others	1.82%	12.10%	20.35%	27.59%	0.21%	1.41%	2.37%	3.21%	0.00%	0.02%	0.03%	0.03%
aying golf	1.82%	12.10%	20.35%	27.59%	0.21%	1,41%	2.37%	3.21%	0.00%	0.02%	0.03%	0.03%
ww-Moderate Risk: 4		12.1070	20.0070	2.10070	0.2.170		200	0.2170	0.007.0	0.0270	0.0070	0.00 //
aying at a hotel for two nights	2.10%	13.97%	23.50%	31.86%	0.17%	1.15%	1.93%	2.62%	0.00%	0.00%	0.00%	0.00%
tting in a doctor's waiting room	2.10%	13.97%	23.50%	31.86%	0.17%	1.15%	1.93%	2.62%	0.00%	0.00%	0.00%	0.00%
ing to a library or museum	2.10%	13.97%	23.50%	31.86%	0.17%	1.15%	1.93%	2.62%	0.00%	0.00%	0.00%	0.00%
ating in a restaurant (outside)	2.10%	13.97%	23.50%	31.86%	0.17%	1.15%	1.93%	2.62%	0.00%	0.00%	0.00%	0.00%
alking in a busy downtown	2.10%	13.97%	23.50%	31.86%	0.17%	1.15%	1.93%	2.62%	0.00%	0.00%	0.00%	0.00%
pending an hour at a playground	2.10%	13.97%	23.50%	31.86%	0.17%	1.15%	1.93%	2.62%	0.00%	0.00%	0.00%	0.00%
oderate Risk: 5	2.1070	13.31 /6	23.30 /6	31.00%	0.1776	1.13/6	1.33/0	2.0270	0.00%	0.0076	0.00 /6	0.00%
aving dinner at someone else's house	4.92%	16.39%	27.48%	45.90%	0.49%	1.65%	2.77%	4.65%	0.09%	0.25%	0.29%	0.29%
tending a backyard barbecue	4.76%	15.92%	26.77%	44.99%	0.49%	0.29%	0.49%	0.83%	0.09%	0.25%	0.29%	0.25%
	4.76%		27.12%	44.99%		0.29%	1.63%	2.74%	0.05%	0.04%	0.17%	0.05%
oing to a beach		16.16%		45.44%	0.29% 0.29%			2.74%	0.05%	0.15%	0.17%	0.17%
opping at a mall	4.84%	16.16%	27.12%	45.44%	0.29%	0.97%	1.63%	2.74%	0.05%	0.15%	0.17%	U.17%
oderate Risk: 6	C E40/	24.240/	25.040/	E4.040/	0.000/	0.400/	45.000/	20 200/	0.000/	2.200/	2.020/	2.040/
	6.51%	21.34%	35.01%	54.91%	2.83%	9.46%	15.92%	36.28%	2.83%	2.39%	2.83%	3.84%
orking a week in an office building	5.20%	9.56%	18.34%	43.25%	0.85%	2.83%	4.76%	15.92%	0.85%	0.72%	0.85%	1.68%
rimming in a public pool	5.85%	15.45%	26.68%	49.08%	1.84%	6.15%	10.34%	26.10%	1.84%	1.56%	1.84%	2.76%
siting an elderly relative or friend in their home	5.85%	15.45%	26.68%	49.08%	1.84%	6.15%	10.34%	26.10%	1.84%	1.56%	1.84%	2.76%
oderate-High Risk: 7	7.000/	40.050/	04.400/	10.050/	0.500/	0.000/	45.070/	00 000/	4 000/	4.540/	4 700/	0.0451
oing to a hair salon or barbershop	7.38%	18.25%	31.19%	49.65%	3.50%	8.96%	15.07%	30.28%	1.63%	1.51%	1.79%	2.31%
ating in a restaurant (inside)	7.70%	13.79%	25.06%	40.70%	3.92%	7.79%	13.10%	22.03%	0.31%	0.51%	0.61%	0.61%
tending a wedding or funeral	7.38%	18.25%	31.19%	49.65%	3.50%	8.96%	15.07%	30.28%	1.63%	1.51%	1.79%	2.31%
aveling by plane	7.38%	18.25%	31.19%	49.65%	3.50%	8.96%	15.07%	30.28%	1.63%	1.51%	1.79%	2.31%
aying basketball	7.38%	18.25%	31.19%	49.65%	3.50%	8.96%	15.07%	30.28%	1.63%	1.51%	1.79%	2.31%
aying football	7.38%	18.25%	31.19%	49.65%	3.50%	8.96%	15.07%	30.28%	1.63%	1.51%	1.79%	2.31%
ugging or shaking hands when greeting a friend	7.38%	18.25%	31.19%	49.65%	3.50%	8.96%	15.07%	30.28%	1.63%	1.51%	1.79%	2.31%
gh Risk: 8	(A)											
ting at a buffet	7.88%	19.51%	33.35%	53.08%	3.75%	9.58%	16.11%	32.37%	1.74%	1.61%	1.91%	2.47%
orking out at a gym	7.88%	19.51%	33.35%	53.08%	3.75%	9.58%	16.11%	32.37%	1.74%	1.61%	1.91%	2.47%
ing to an amusement park	7.88%	19.51%	33.35%	53.08%	3.75%	9.58%	16.11%	32.37%	1.74%	1.61%	1.91%	2.47%
ing to a movie theater	7.88%	19.51%	33.35%	53.08%	3.75%	9.58%	16.11%	32.37%	1.74%	1.61%	1.91%	2.47%
ry High Risk: 9												
ending a large music concert	8.36%	20.69%	35.37%	56.30%	3.97%	10.16%	17.09%	34.33%	1.85%	1.71%	2.02%	2.62%
ping to a sports stadium	8.36%	20.69%	35.37%	56.30%	3.97%	10.16%	17.09%	34.33%	1.85%	1.71%	2.02%	2.62%
tending a religious service with 500-plus worshipers	8.36%	20.69%	35.37%	56.30%	3.97%	10.16%	17.09%	34.33%	1.85%	1.71%	2.02%	2.62%
ping to a bar	8.36%	20.69%	35,37%	56.30%	3.97%	10.16%	17.09%	34.33%	1.85%	1.71%	2.02%	2,62%

Activities - General Risk & Ranking		Tuolumne (No	o Mask - No Distance)			Tuolumne (Ma	sk - Social Distance)		Tuolumne (Mask - Social Distance - Touchless (Reduce Touches by Factor of 10)				
Low Risk: 1	Low/Minimal Crowd	Moderate Crowd	Medium/Substantial Crowd	Highly Crowded	Low/Minimal Crowd	Moderate Crowd	Medium/Substantial Crowd	Highly Crowded	Low/Minimal Crowd	Moderate Crowd	Medium/Substantial Crowd	Highly Crowded	
pening the mail	0.81%	5.38%	9.05%	12.27%	0.09%	0.63%	1.05%	1.43%	0.00%	0.01%	0.01%	0.02%	
ow Risk: 2							The same of						
setting restaurant takeout	1.15%	7.61%	12.80%	17.35%	0.13%	0.89%	1.49%	2.02%	0.00%	0.01%	0.02%	0.02%	
umping gasoline	1.15%	7.61%	12.80%	17.35%	0.13%	0.89%	1.49%	2.02%	0.00%	0.01%	0.02%	0.02%	
laying tennis	1.15%	7.61%	12.80%	17.35%	0.13%	0.89%	1.49%	2.02%	0.00%	0.01%	0.02%	0.02%	
Soing camping	1.15%	7.61%	12.80%	17.35%	0.13%	0.89%	1.49%	2.02%	0.00%	0.01%	0.02%	0.02%	
ow-Moderate Risk: 3				-									
rocery shopping	3.55%	5.66%	18.64%	36.26%	0.36%	4.78%	15.99%	26.90%	0.06%	0.85%	2.41%	2.84%	
ping for a walk, run, or bike ride with others	1.40%	9.32%	15.68%	21.25%	0.16%	1.08%	1.82%	2.47%	0.00%	0.01%	0.02%	0.03%	
aying golf	1.40%	9.32%	15.68%	21.25%	0.16%	1.08%	1.82%	2.47%	0.00%	0.01%	0.02%	0.03%	
ww-Moderate Risk: 4	11.070	0.0270	10.0070	2112070	0.1070		10270	2,0	0.0070	0.0170	0.0270	0.0070	
aying at a hotel for two nights	1.62%	10.77%	18.10%	24.54%	0.19%	1.25%	2.11%	2.85%	0.00%	0.00%	0.00%	0.00%	
tting in a doctor's waiting room	1.62%	10.77%	18.10%	24.54%	0.19%	1.25%	2.11%	2.85%	0.00%	0.00%	0.00%	0.00%	
oing to a library or museum	1.62%	10.77%	18.10%	24.54%	0.19%	1.25%	2.11%	2.85%	0.00%	0.00%	0.00%	0.00%	
ating in a restaurant (outside)	1.62%	10.77%	18.10%	24.54%	0.19%	1.25%	2.11%	2.85%	0.00%	0.00%	0.00%	0.00%	
alking in a busy downtown	1.62%	10.77%	18.10%	24.54%	0.19%	1.25%	2.11%	2.85%	0.00%	0.00%	0.00%	0.00%	
	1.62%	10.77%	18.10%	24.54%	0.19%	1.25%	2.11%	2.85%	0.00%	0.00%	0.00%	0.00%	
pending an hour at a playground oderate Risk: 5	1.02%	10.77%	10.10%	24.34%	0.19%	1.23%	2.11%	2.00%	0.00%	0.00%	0.00%	0.00%	
	0.700/	40.040/	04.000/	05 400/	0.000/	4.070/	0.400/	0.500/	0.070/	0.400/	0.000/	0.000/	
ving dinner at someone else's house	3.79%	12.64%	21.20%	35.46%	0.38%	1.27%	2.13%	3.58%	0.07%	0.19%	0.23%	0.23%	
ending a backyard barbecue	3.67%	12.27%	20.63%	34.67%	0.07%	0.23%	0.38%	0.64%	0.01%	0.03%	0.04%	0.04%	
ing to a beach	3.73%	12.45%	20.91%	35.06%	0.22%	0.75%	1.26%	2.11%	0.04%	0.11%	0.13%	0.13%	
opping at a mall	3.73%	12.45%	20.91%	35.06%	0.22%	0.75%	1.26%	2.11%	0.04%	0.11%	0.13%	0.13%	
oderate Risk: 6							-97						
	5.02%	16.53%	27.25%	43.39%	2.18%	7.29%	12.26%	27.95%	2.18%	1.84%	2.18%	2.96%	
	4.01%	7.37%	14.16%	33.71%	0.65%	2.18%	3.67%	12.26%	0.65%	0.55%	0.65%	1.30%	
	4.51%	11.95%	20.71%	38.55%	1.42%	4.74%	7.96%	20.10%	1.42%	1.20%	1.42%	2.13%	
	4.51%	11.95%	20.71%	38.55%	1.42%	4.74%	7.96%	20.10%	1.42%	1.20%	1.42%	2.13%	
oderate-High Risk: 7													
oing to a hair salon or barbershop	5.69%	14.12%	24.25%	39.05%	2.70%	6.90%	11.61%	23.33%	1.25%	1.16%	1.38%	1.78%	
ating in a restaurant (inside)	5.94%	10.66%	19.44%	31.82%	3.02%	6.00%	10.09%	16.97%	0.24%	0.40%	0.47%	0.47%	
tending a wedding or funeral	5.69%	14.12%	24.25%	39.05%	2.70%	6.90%	11.61%	23.33%	1.25%	1.16%	1.38%	1.78%	
aveling by plane	5.69%	14.12%	24.25%	39.05%	2.70%	6.90%	11.61%	23.33%	1.25%	1.16%	1.38%	1.78%	
laying basketball	5.69%	14.12%	24.25%	39.05%	2.70%	6.90%	11.61%	23.33%	1.25%	1.16%	1.38%	1.78%	
aying football	5.69%	14.12%	24.25%	39.05%	2.70%	6.90%	11.61%	23.33%	1.25%	1.16%	1.38%	1.78%	
ugging or shaking hands when greeting a friend	5.69%	14.12%	24.25%	39.05%	2.70%	6.90%	11.61%	23.33%	1.25%	1.16%	1.38%	1.78%	
igh Risk: 8													
ting at a buffet	6.08%	15.09%	25.92%	41.75%	2.89%	7.38%	12.41%	24.94%	1.34%	1.24%	1.47%	1.90%	
orking out at a gym	6.08%	15.09%	25.92%	41.75%	2.89%	7.38%	12.41%	24.94%	1.34%	1.24%	1.47%	1.90%	
oing to an amusement park	6.08%	15.09%	25.92%	41.75%	2.89%	7.38%	12.41%	24.94%	1.34%	1.24%	1.47%	1.90%	
oing to a movie theater	6.08%	15.09%	25.92%	41.75%	2.89%	7.38%	12.41%	24.94%	1.34%	1.24%	1.47%	1.90%	
ery High Risk: 9	0.0070	13.0370	EU.UE /0	41.1370	2.0370	1.50/0	12.71/0	24.3470	1.0470	1.2470	1.77 /0	1.00/0	
tending a large music concert	6.45%	16.01%	27.49%	44.28%	3.06%	7.83%	13.16%	26.45%	1.42%	1.32%	1.56%	2.02%	
oing to a sports stadium	6.45%	16.01%	27.49%	44.28%	3.06%	7.83%	13.16%	26.45%	1.42%	1.32%	1.56%	2.02%	
attending a religious service with 500-plus worshipers	6.45%			44.28%	3.06%					1.32%			
		16.01%	27.49%			7.83%	13.16%	26.45%	1.42%		1.56%	2.02%	
oing to a bar Emoile Aillumino	6.45%	16.01%	27.49%	44.28%	3.06% (A)	7.83%	13.16%	26.45%	1.42%	1.32%	1.56%	2.02%	

Activities - General Risk & Ranking		Ventura (No	Mask - No Distance)			Ventura (Mas	sk - Social Distance)		Ventura (Mask - Social Distance - Touchless (Reduce Touches by Factor of 10)				
Low Risk: 1	Low/Minimal Crowd	Moderate Crowd	Medium/Substantial Crowd	Highly Crowded	Low/Minimal Crowd	Moderate Crowd	Medium/Substantial Crowd	Highly Crowded	Low/Minimal Crowd	Moderate Crowd	Medium/Substantial Crowd	Highly Crowded	
Opening the mail	0.86%	5.69%	9.57%	12.97%	0.10%	0.66%	1.11%	1.51%	0.00%	0.01%	0.01%	0.02%	
Low Risk: 2													
Getting restaurant takeout	1.21%	8.05%	13,53%	18.34%	0.14%	0.94%	1.57%	2.13%	0.00%	0.01%	0.02%	0.02%	
Pumping gasoline	1.21%	8.05%	13.53%	18.34%	0.14%	0.94%	1.57%	2.13%	0.00%	0.01%	0.02%	0.02%	
Playing tennis	1.21%	8.05%	13.53%	18.34%	0.14%	0.94%	1.57%	2.13%	0.00%	0.01%	0.02%	0.02%	
Going camping	1.21%	8.05%	13.53%	18.34%	0.14%	0.94%	1.57%	2.13%	0.00%	0.01%	0.02%	0.02%	
Low-Moderate Risk: 3	112170	0.0070	10.0070	10.0470	0.1470	0.0476	1.01 /0	2.1070	0.0070	0.0170	0.0270	0.0276	
Grocery shopping	3.76%	5.98%	19,70%	38.31%	0.38%	5.06%	16.91%	28.44%	0.07%	0.90%	2,54%	3.01%	
Going for a walk, run, or bike ride with others	1.48%	9.86%	16.58%	22.47%	0.17%	1.15%	1.93%	2.61%	0.00%	0.01%	0.02%	0.03%	
Playing golf	1.48%	9.86%	16.58%	22.47%	0.17%	1.15%	1.93%	2.61%	0.00%	0.01%	0.02%	0.03%	
Low-Moderate Risk: 4	11-10/0	0.0070	10.0070	22.41 /0	3.1770	111070	1.3370	2.0170	510070	0.0170	V:VL /0	0.0376	
Staying at a hotel for two nights	1.71%	11.38%	19.14%	25.94%	0.16%	1.08%	1.82%	2.46%	0.00%	0.00%	0.00%	0.00%	
Sitting in a doctor's waiting room	1.71%	11.38%	19.14%	25.94%	0.16%	1.08%	1.82%	2.46%	0.00%	0.00%	0.00%	0.00%	
Going to a library or museum	1.71%	11.38%	19.14%	25.94%	0.16%	1.08%	1.82%	2.46%	0.00%	0.00%	0.00%	0.00%	
Eating in a restaurant (outside)	1.71%	11.38%	19.14%	25.94%	0.16%	1.08%	1.82%	2.46%	0.00%	0.00%	0.00%	0.00%	
Walking in a busy downtown	1.71%	11.38%	19.14%	25.94%	0.16%	1.08%	1.82%	2.46%	0.00%	0.00%	0.00%	0.00%	
Spending an hour at a playground	1.71%	11.38%	19.14%	25.94%	0.16%	1.08%	1.82%	2.46%	0.00%	0.00%	0.00%	0.00%	
Moderate Risk: 5	1.7 1 70	11.30%	13.1470	23.94 /6	U.1076	1.00%	1.0270	2.40 /0	0.00 %	0.0076	0.00 %	0.00%	
Having dinner at someone else's house	4.00%	13.36%	22.41%	37.48%	0.40%	1.34%	2.25%	3,79%	0.07%	0.20%	0.24%	0.24%	
Attending a backyard barbecue	3.88%		21.81%		0.07%	110 170		0.67%	0.01%	0.20%	0.04%	0.04%	
Going to a beach		12.97%		36.65%		0.24%	0.40%				0.04%		
	3.94%	13.16%	22.11%	37.07%	0.24%	0.79%	1.33%	2.23%	0.04%	0.12%	4 44	0.14%	
Shopping at a mall Moderate Risk: 6	3.94%	13.16%	22.11%	37.07%	0.24%	0.79%	1.33%	2.23%	0.04%	0.12%	0.14%	0.14%	
	F 000/	47 470/	00.040/	45.040/	0.000/	7.740/	40.000/	00.550/	0.000/	4.050/	0.040/	0.400/	
Sending kids to school, camp, or day care	5.30%	17.47%	28.81%	45.84%	2.30%	7.71%	12.96%	29.55%	2.30%	1.95%	2.31%	3.12%	
Working a week in an office building	4.24%	7.80%	14.97%	35.63%	0.69%	2.30%	3.88%	12.96%	0.69%	0.58%	0.69%	1.37%	
Swimming in a public pool	4.77%	12.63%	21.89%	40.73%	1.50%	5.01%	8.42%	21.25%	1.50%	1.27%	1.50%	2.25%	
Visiting an elderly relative or friend in their home	4.77%	12.63%	21.89%	40.73%	1.50%	5.01%	8.42%	21.25%	1.50%	1.27%	1.50%	2.25%	
Moderate-High Risk: 7	0.040/	44.000/	05.000/	44.000/	0.050/	7.000/	40.070/	04.000/	4.000/	4.000/	4.450/	4.000/	
Going to a hair salon or barbershop	6.01%	14.92%	25.63%	41.26%	2.85%	7.30%	12.27%	24.66%	1.33%	1.23%	1.45%	1.88%	
Eating in a restaurant (inside)	6.28%	11.27%	20.54%	33.62%	3.19%	6.34%	10.67%	17.94%	0.25%	0.42%	0.50%	0.50%	
Attending a wedding or funeral	6.01%	14.92%	25.63%	41.26%	2.85%	7.30%	12.27%	24.66%	1.33%	1.23%	1.45%	1.88%	
Traveling by plane	6.01%	14.92%	25.63%	41.26%	2.85%	7.30%	12.27%	24.66%	1.33%	1.23%	1.45%	1.88%	
Playing basketball	6.01%	14.92%	25.63%	41.26%	2.85%	7.30%	12.27%	24.66%	1.33%	1.23%	1.45%	1.88%	
Playing football	6.01%	14.92%	25.63%	41.26%	2.85%	7.30%	12.27%	24.66%	1.33%	1.23%	1.45%	1.88%	
Hugging or shaking hands when greeting a friend	6.01%	14.92%	25.63%	41.26%	2.85%	7.30%	12.27%	24.66%	1.33%	1.23%	1.45%	1.88%	
High Risk: 8	0.400/	45.050/	07.000/	44.440/	0.050/	7.000/	40.400/	00.000/	4.400/	4.040/	4 550/	0.040/	
Eating at a buffet	6.43%	15.95%	27.39%	44.11%	3.05%	7.80%	13.12%	26.36%	1.42%	1.31%	1.55%	2.01%	
Working out at a gym	6.43%	15.95%	27.39%	44.11%	3.05%	7.80%	13.12%	26.36%	1.42%	1.31%	1.55%	2.01%	
Going to an amusement park	6.43%	15.95%	27.39%	44.11%	3.05%	7.80%	13.12%	26.36%	1.42%	1.31%	1.55%	2.01%	
Going to a movie theater	6.43%	15.95%	27.39%	44.11%	3.05%	7.80%	13.12%	26.36%	1.42%	1.31%	1.55%	2.01%	
Very High Risk: 9	0.000/	10.000/	00.000/	40 700/	0.040/	0.070/	40.040/	07 000/	4 500/	4 000/	4.050/	2.424	
Attending a large music concert	6.82%	16.92%	29.06%	46.79%	3.24%	8.27%	13.91%	27.96%	1.50%	1.39%	1.65%	2.13%	
Going to a sports stadium	6.82%	16.92%	29.06%	46.79%	3.24%	8.27%	13.91%	27.96%	1.50%	1.39%	1.65%	2.13%	
Attending a religious service with 500-plus worshipers													
Going to a bar	6.82% 6.82%	16.92% 16.92%	29.06% 29.06%	46.79% 46.79%	3.24% 3.24%	8.27% 8.27%	13.91% 13.91%	27.96% 27.96%	1.50% 1.50%	1.39% 1.39%	1.65% 1.65%	2.13% 2.13%	

Activities - General Risk & Ranking		Yuba (No	o Mask - No Distance)				Yuba (Mask - Social Distance - Touchless (Reduce Touches by Factor of 10)						
Low Risk: 1	Low/Minimal Crowd	Moderate Crowd	Medium/Substantial Crowd	Highly Crowded	Low/Minimal Crowd	Moderate Crowd	Medium/Substantial Crowd	Highly Crowded		Low/Minimal Crowd	Moderate Crowd	Medium/Substantial Crowd	Highly Crowded
Opening the mail	1.09%	7.23%	12.16%	16.48%	0.13%	0.84%	1.41%	1.92%	4	0.00%	0.01%	0.02%	0.02%
Low Risk: 2	,												
Getting restaurant takeout	1.54%	10.22%	17.19%	23.30%	0.18%	1.19%	2.00%	2.71%	4	0.00%	0.01%	0.02%	0.03%
Pumping gasoline	1.54%	10.22%	17.19%	23.30%	0.18%	1.19%	2.00%	2.71%	4	0.00%	0.01%	0.02%	0.03%
Playing tennis	1.54%	10.22%	17.19%	23.30%	0.18%	1.19%	2.00%	2.71%	4	0.00%	0.01%	0.02%	0.03%
Going camping	1.54%	10.22%	17.19%	23.30%	0.18%	1.19%	2.00%	2.71%	4	0.00%	0.01%	0.02%	0.03%
Low-Moderate Risk: 3													
Grocery shopping	4.77%	7.59%	24.85%	47.25%	0.48%	6.42%	21.48%	36.13%		0.08%	1.14%	3.23%	3.82%
Going for a walk, run, or bike ride with others	1.88%	12.52%	21.06%	28.54%	0.22%	1.46%	2.45%	3.32%		0.00%	0.02%	0.03%	0.04%
Playing golf	1.88%	12.52%	21.06%	28.54%	0.22%	1.46%	2.45%	3.32%	4	0.00%	0.02%	0.03%	0.04%
Low-Moderate Risk: 4	. T'	·			400	·							
Staying at a hotel for two nights	2.17%	14.46%	24.32%	32.96%	0.21%	1.37%	2.31%	3.13%	4	0.00%	0.00%	0.00%	0.00%
Sitting in a doctor's waiting room	2.17%	14.46%	24.32%	32.96%	0.21%	1.37%	2.31%	3.13%	4	0.00%	0.00%	0.00%	0.00%
Going to a library or museum	2.17%	14.46%	24.32%	32.96%	0.21%	1.37%	2.31%	3.13%	4	0.00%	0.00%	0.00%	0.00%
Eating in a restaurant (outside)	2.17%	14.46%	24.32%	32.96%	0.21%	1.37%	2.31%	3.13%		0.00%	0.00%	0.00%	0.00%
Walking in a busy downtown	2.17%	14.46%	24.32%	32.96%	0.21%	1.37%	2.31%	3.13%		0.00%	0.00%	0.00%	0.00%
Spending an hour at a playground	2.17%	14.46%	24.32%	32.96%	0.21%	1.37%	2.31%	3.13%		0.00%	0.00%	0.00%	0.00%
Moderate Risk: 5	, T <u> </u>			4								4	
Having dinner at someone else's house	5.09%	16.95%	28.41%	47.42%	0.51%	1.70%	2.86%	4.81%		0.09%	0.26%	0.30%	0.30%
Attending a backyard barbecue	4.93%	16.47%	27.70%	46.54%	0.09%	0.30%	0.51%	0.86%		0.02%	0.05%	0.05%	0.06%
Going to a beach	5.01%	16.71%	28.05%	46.98%	0.30%	1.00%	1.69%	2.84%		0.05%	0.15%	0.18%	0.18%
Shopping at a mall	5.01%	16.71%	28.05%	46.98%	0.30%	1.00%	1.69%	2.84%		0.05%	0.15%	0.18%	0.18%
Moderate Risk: 6						,							
Sending kids to school, camp, or day care	6.73%	22.03%	36.05%	56.12%	2.93%	9.79%	16.47%	37.54%	4	2.93%	2.48%	2.93%	3.97%
Working a week in an office building	5.38%	9.89%	18.95%	44.49%	0.88%	2.93%	4.92%	16.47%		0.88%	0.74%	0.88%	1.74%
Swimming in a public pool	6.05%	15.96%	27.50%	50.30%	1.90%	6.36%	10.70%	27.00%	4	1.90%	1.61%	1.90%	2.86%
Visiting an elderly relative or friend in their home	6.05%	15.96%	27.50%	50.30%	1.90%	6.36%	10.70%	27.00%	4	1.90%	1.61%	1.90%	2.86%
Moderate-High Risk: 7		4		T									
Going to a hair salon or barbershop	7.63%	18.84%	32.13%	50.85%	3.63%	9.27%	15.59%	31.33%	4	1.68%	1.56%	1.85%	2.39%
Eating in a restaurant (inside)	7.96%	14.25%	25.84%	41.82%	4.05%	8.06%	13.55%	22.80%	4	0.32%	0.53%	0.63%	0.63%
Attending a wedding or funeral	7.63%	18.84%	32.13%	50.85%	3.63%	9.27%	15.59%	31.33%	4	1.68%	1.56%	1.85%	2.39%
Traveling by plane	7.63%	18.84%	32.13%	50.85%	3.63%	9.27%	15.59%	31.33%	4	1.68%	1.56%	1.85%	2.39%
Playing basketball	7.63%	18.84%	32.13%	50.85%	3.63%	9.27%	15.59%	31.33%	4	1.68%	1.56%	1.85%	2.39%
Playing football	7.63%	18.84%	32.13%	50.85%	3.63%	9.27%	15.59%	31.33%	Alexander of the	1.68%	1.56%	1.85%	2.39%
Hugging or shaking hands when greeting a friend	7.63%	18.84%	32.13%	50.85%	3.63%	9.27%	15.59%	31.33%		1.68%	1.56%	1.85%	2.39%
High Risk: 8			A COLUMN TO SERVICE OF THE PARTY	4				4					
Eating at a buffet	8.15%	20.14%	34.35%	54.36%	3.88%	9.91%	16.67%	33.49%		1.80%	1.67%	1.97%	2.55%
Working out at a gym	8.15%	20.14%	34.35%	54.36%	3.88%	9.91%	16.67%	33.49%		1.80%	1.67%	1.97%	2.55%
Going to an amusement park	8.15%	20.14%	34.35%	54.36%	3.88%	9.91%	16.67%	33.49%		1.80%	1.67%	1.97%	2.55%
Going to a movie theater	8.15%	20.14%	34.35%	54.36%	3.88%	9.91%	16.67%	33.49%		1.80%	1.67%	1.97%	2.55%
Very High Risk: 9				4		,			4				
Attending a large music concert	8.65%	21.36%	36.44%	57.66%	4.11%	10.51%	17.68%	35.52%		1.91%	1.77%	2.09%	2.71%
Going to a sports stadium	8.65%	21.36%	36.44%	57.66%	4.11%	10.51%	17.68%	35.52%		1.91%	1.77%	2.09%	2.71%
Attending a religious service with 500-plus worshipers	8.65%	21.36%	36.44%	57.66%	4.11%	10.51%	17.68%	35.52%		1.91%	1.77%	2.09%	2.71%
Going to a bar	8.65%	21.36%	36.44%	57.66%	4.11%	10.51%	17.68%	35.52%		1.91%	1.77%	2.09%	2.71%
Email: Ailluminate					0) 684-41								
Fmail: Ailluminat	reX(A)ailli	aiminate	A.com Ph	one: (5 L'	.()) 684-41	. 4()				Co	ovriaht c'	all right reserve	ed 2020 (c)



Science, Engineering, Technology and Innovation



AiX Services & Devices

Powered by:

Contact us for more information!



Covid 19 & Artificial Intelligence

Email: covid19@ailluminateX.org | Phone: (510) 684-4140

https://www.ailluminate.com